

April 7, 2023

Ms. Nicole Briand Town Manager Town of Bowdoinham 13 School Street Bowdoinham, ME 04008

Re: Limited Phase II Environmental Site Assessment

Bowdoinham Recycling Barn 243 Post Road, Bowdoinham, ME

Dear Ms. Briand:

Barton & Loguidice, LLC (B & L) was retained by the Town of Bowdoinham, Maine (the Town) to investigate specific Areas of Concern (AOCs) on the "recycling barn" property located at 243 Post Road in Bowdoinham, Maine. The specific AOCs were identified by the Town and are presented in this report. In addition to conducting this limited Phase II Environmental Site Assessment (ESA), B & L also collected a limited number of building material samples to test for lead-based paint and hired a subcontractor to conduct mold testing.

### <u>Purpose</u>

The Town leases the subject property from Mr. David Berry, the property owner. The Town has operated a recycling facility on this property for approximately the past 30 years. The purpose of this work is to evaluate on-site environmental conditions pursuant to a potential acquisition of the property by the Town and an expansion and upgrade of the recycling facility and operations.

Specific to the limited Phase II ESA activities, the purpose was to investigate whether any of the potential AOCs have been impacted by releases to the environment. This was not a full site characterization designed to identify the degree and extent of any and all potential site impacts.





### **Site Description**

The site is located on the eastern side of Post Road, and contains a long rectangular three story barn, gravel driveway/parking areas, and an open grassy area, with a forested perimeter. Overall, the site topography of the site gently slopes to the east. The eastern property boundary is a steep slope and fill materials (metal, debris, wood, etc.) were observed on the surface of the slope. The horizontal and vertical extents of fill materials containing miscellaneous debris is unknown. The site also includes one building and a gravel driveway. The building is three stories and was historically used as a barn for a commercial egg business and includes an out of use "apartment". The approximate location of the site is presented on Figure 1.

### **Areas of Concern**

Four AOCs were initially identified by the Town for the limited Phase II ESA subsurface investigation. The original four AOCs were:

- AOC-1: Areas of the site where fill material was brought in (natural and / or debris) and includes the driveway area on the northern side of the Recycling Barn. Two out-of-use metal aboveground storage tanks (ASTs) were also observed in this area.
- AOC-2: The tank grave area of the former underground storage tank (UST) located on the southern side of the recycling barn near the cinder block room containing the boiler.
- AOC-3: The former septic system located on the southern side of the building to the west of the loading dock.
- AOC-4: The edge of what appears to be the fill area of the site on the eastern side of the site to the south of the Recycling Barn.

As part of developing a scope of work for the four AOCs identified by the Town, B & L performed a site inspection and interviewed the current property owner. The proposed sampling locations were physically marked on the property for Dig Safe System, Inc. to identify underground utilities servicing the site prior to commencement of field work.

Other AOCs were identified in the field by Town's Public Works staff during execution of the limited Phase II ESA and included:

- AOC-5: The "Paint Dump" area as described by the Town's Public Works staff as an area where the property owner supposedly disposed of multiple containers of paint near a former building on the northern side of the existing Recycling Barn.
- AOC-6: The "Antifreeze Pit" area as described by the Town's Public Works staff as an area where the property owner supposedly disposed of multiple containers of waste antifreeze in the driveway area on the northern side of the existing Recycling Barn.
- AOC-7: The "Burn Pit" area as described by the Town's Public Works staff as an area where the property owner supposedly disposed of various materials by burning and burying



various materials to the south of the loading dock on the southern side of the Recycling Barn.

 AOC-8: The "Waste Glass Dumping Area" as identified in the field by B & L staff (a pile of broken glass, paper labels, metal caps, etc. was observed dumped on site while B & L staff were working on site). Town of Bowdoinham Public Works staff indicated that the property owner had previously disposed of material in this area and treated the material as "clean fill".

Contaminant of Potential Concern (COPCs) were identified as: total petroleum hydrocarbons (TPH, measured by the DRO method), volatile organic compounds (VOCs), gasoline range organics (GROs), pesticides, herbicides, and metals. It was noted that as additional AOCs were identified in the field after the limited scope of this investigation was agreed upon. Other COPCs may exist from the AOCs identified in the field, to include polycyclic aromatic hydrocarbons (PAHs) which are often by products of incomplete combustion (ex. burn pit). The approximate locations of the AOCs are shown in Figure 2 which is attached to this report.

### **Scope of Work Overview**

The scope of this limited investigation included:

- Installation of three monitoring wells (one upgradient of the Recycling Barn and two downgradient of the recycling barn).
- Field screening and collection of soil samples from the three monitoring wells.
- Field screening and collection of soil samples from up to five test pits.
- Submittal of five soil samples to a state certified laboratory for analysis (based on the limited scope of work, a sample for laboratory analysis was not selected from each of the areas investigated).
- Collection of building material samples for asbestos and lead analyses.
- Testing for mod in the Recycling Barn.

One proposed test pit was not completed. While in the field, Public Works staff discussed the former septic system area on the southern side of the Recycling Barn (AOC-3) with the Town Manager. They were of the opinion that the septic system may still be in use and did not want to damage it. As such, a test pit was not completed in AOC-3.

### **Subsurface Soil Investigation**

Monitoring well soil sampling and well installations were installed on February 8 and 9, 2023, Monitoring wells were completed using hollow steel casing. Soil samples were retrieved using decontaminated split spoon samplers. Boring logs describing the soil lithology and construction details of individual wells are presented in Attachment A.



Monitoring wells were installed using industry standard methods. Due to the shallow refusal during drilling, five foot slotted screens were installed (as opposed to typical ten foot screens). During monitoring well and test pit activities, field observations indicated groundwater at the subject property was shallow (encountered between approximately 1.5 and 5 feet below ground surface [BGS]). Bedrock was observed to be shallow, with refusal encountered between approximately 6 and 13 feet BGS.

Solid PVC pipe risers were installed above the slotted screens. Sand filters were installed around and above the screens. A bentonite clay seal was installed above the sand filter, followed by native backfill. A solid steel protective standpipe was installed around each PVC well pipe with a concrete collar.

Each well was developed using a whale pump and plastic tubing. The pump was decontaminated with alconox bleach and deionized water between wells and new tubing was used at each well to eliminate the potential for cross contamination. The pump was raised and lowered to surge the water in the well and the pump was turned on to purge water and sediment from the well. Well MW-101 and 102 were developed to the point where they were purging clear water (sediment removed). MW-103 was surged and repeatedly purged dry, but not enough recharge was available to allow the well to be purged until clear.

Test pits were completed on February 9, 2023. Test pits were completed by the Town's Public Works staff using a Town-supplied back hoe. Boring logs describing the soil lithology at individual test pits are presented in Attachment A.

Two areas were investigated with no samples were collected. An attempt was made to complete a test pit at AOC-6, the "Antifreeze Pit" area identified by the Town's Public Works staff. Due to the combination of frozen conditions and densely compacted material, the backhoe was not able to penetrate beyond approximately 1 to 4 inches below ground surface (BGS). As such, no sample was collected at this location. A test pit was excavated at AOC-8, the "Waste Glass Dumping Area" to approximately 5 feet BGS. This test pit bisected a drainage trench which quickly filled with water. No obvious buried waste was observed at this location, and the test pit was backfilled without sampling.

Soil samples collected from borings and test pits were transported under chain-of-custody procedures to a certified analytical laboratory.

The approximate location of the monitoring wells and test pits are presented on Figure 3.

### **Groundwater Sampling**

Monitoring wells were allowed to stabilize after installation and development, and were sampled on March 1, 2023. Groundwater samples were collected in new laboratory supplied containers



and transferred to a certified laboratory under chain-of-custody procedures. At this time, field measurements were taken to horizontally locate all monitoring wells and test pits for mapping. A level run using an assumed datum was conducted on the monitoring wells to obtain relative elevations of the well casings and to subsequently use these elevations to determine direction of flow of groundwater.

### **Results**

Laboratory data summary tables and analytical reports are presented in Attachment B.

Laboratory analytical data have been compared to the Maine Department of Environmental Protection Remedial Action Guidelines for Contaminated Sites (RAGs) which have an effective date of May 1, 2021. The RAGs have multiple criteria for different scenarios. For the purposes of this report, based on the use of the site and its general location (mostly residential area), the soil results were compared to three RAG criteria:

- Residential The Residential RAGS are based on a residential individual's chronic exposure
  to contamination concentrations that do not exceed target risk levels over the individual's
  lifetime. This is assumed to be continuous, incidental contact over at least 26 years.
- Commercial Worker The Commercial RAGS are based on a commercial worker's chronic exposure to contamination concentrations that do not exceed target risk levels over the individual's lifetime. This is assumed to be incidental contact during workdays over at least 25 years.
- Leaching to Groundwater- The Leaching to Groundwater RAGs are concentrations of contaminants in soil that when leached out are not expected to increase concentrations of the contaminant in groundwater above the Residential Groundwater RAG.

Groundwater results were compared to two RAG criteria:

- Residential The Residential RAGS are based on a residential individual's chronic exposure to contamination concentrations that do not exceed target risk levels over the individual's lifetime.
- Construction Worker The Construction Worker RAGS are based on a construction worker's subchronic exposure to contamination concentrations that do not exceed target risk levels within less than a year.

### <u>Soil</u>

All soil samples were screened in the field with a photoionization detector (PID) calibrated to a known standard. Organic vapors were detected at only one location (Test Pit 1 - UST grave) at a concentration of 55.3 parts per million (ppm). VOCs, GRO, and herbicides were not detected above laboratory method detection limits (MDLs) in any of the five soil samples. It is noted that



there are multiple VOCs with reported MDLs above applicable criteria. The laboratory provided a Reasonable Confidence Protocol (RCP) certification report. The narration for VOCs indicates that no significant bias is suspected. A discussion of soil results at individual sample locations follows below.

- Monitoring Well MW-101 (ugradient well near street): A soil sample was collected from
  this location at a depth of 0 to 2 feet BGS. This boring was installed to an approximate
  depth of twelve feet BGS where bedrock was encountered (refusal). No staining or odors
  were noted in this boring. PID results were 0.0ppm. No soil samples were collected at this
  location.
- Monitoring Well MW-103 (AOC-1, downgradient well near far end of barn downgradient of loading dock): A soil sample was collected from this location at a depth of 0 to 2 feet BGS. This boring was installed to an approximate depth of thirteen feet BGS where bedrock was encountered (refusal). No staining or odors were noted in this boring. PID results were 0.0ppm. It was noted that ceramic fragments (manmade fill materials) were identified in the soil. Soil results at this location are characterized by elevated arsenic results. Arsenic was detected at 14.1 mg/kg exceeding the leaching to groundwater RAG of 0.83 mg/Kg and the residential RAG of 9.3 mg/Kg. All other metal results were below applicable RAGs. TPH, VOCs, pesticides, GRO, and herbicides were not detected above MDLs.
- Test Pit 1 (AOC-2, UST grave on southern side of Recycling Barn): A soil sample was collected from this location at a depth of 8 to 10 feet BGS (estimated bottom of tank grave). This test pit was installed to a depth of approximately ten feet BGS. A weathered petroleum odor was noted in the soil in this pit. A sheen was noted on the water in the test pit. It was also noted that a PID result of 55.3 ppm was noted in the eight to ten foot interval (estimated bottom of tank depth). Soil results at this location are characterized by elevated arsenic results. Arsenic was detected at 13 mg/kg exceeding the leaching to groundwater RAG of 0.83 mg/Kg and the residential RAG of 9.3 mg/Kg. All other metal results were below applicable RAGs. TPH was detected at a concentration of 200 mg/Kg (no criteria listed in RAGs for this parameter). VOCs, pesticides, GRO, and herbicides were not detected above MDLs.
- AOC-3, former septic: Out of concern by the Bowdoinham DPW staff that the septic field was still in use and in consultation with the Town Manager, this test pit was not installed.
- Monitoring Well MW-102 (AOC-4, downgradient well near eastern end of barn): A soil sample was collected from this location at a depth of 0 to 2 ft BGS. This boring was installed to an approximate depth of twelve feet BGS where bedrock was encountered (refusal). No staining or odors were noted in this boring. PID results were 0.0 ppm. Soil results at this location are characterized by elevated arsenic results. Arsenic was detected at 9.47 milligrams per kilogram (mg/kg) exceeding the leaching to groundwater RAG of 0.83 mg/Kg and the residential RAG of 9.3 mg/Kg. All other metal results were below applicable RAGs. TPH, VOCs, pesticides, GROs, and herbicides were not detected above MDLs.



- Test Pit 3 (AOC-5, "Paint Dump" area on northern side of Recycling Barn upgradient of MW-102): A soil sample was collected from this location at a depth of 4 to 5 feet BGS. This test pit was installed to an approximate depth of eight to nine feet BGS where bedrock was encountered (refusal). No staining or odor was noted. A variety of solid waste was noted at this location (approximately 0.5 to 4 foot BGS) and included glass bottles, plastic, metal pipes, painted wood, a toilet seat, fiberglass insulation, and various other wastes. Soil results at this location are characterized by elevated arsenic and a slightly elevated pesticide results. Arsenic was detected at 10.8 mg/kg exceeding the leaching to groundwater RAG of 0.83 mg/Kg and the residential RAG of 9.3 mg/Kg. All other metal results were below applicable RAGs. The pesticide 4,4'-DDT was detected at 18 micrograms per kilogram (ug/Kg). This pesticide result is below applicable criteria, but above background as this compound is not naturally occurring. TPH, VOCs, GRO, and herbicides were not detected above MDLs.
- Test Pit 5 (AOC-7, "Burn Pit" area south of the Recycling Barn): A soil sample was collected from this location at a depth of 0 to 3 feet BGS. This test pit was installed to an approximate depth of six feet BGS where bedrock was encountered (refusal). It was noted that a variety of waste materials was encountered here (metal, brick, furniture springs, glass bottles, remnants of a steel barrel, plywood) to an approximate depth of three feet BGS. No staining or odor was noted. PID results were 0.0 PPM. Soil results at this location are characterized by elevated arsenic and lead results. Arsenic was detected at 51.4 mg/kg exceeding the leaching to groundwater RAG of 0.83 mg/Kg, the residential RAG of 9.3 mg/Kg, and the commercial worker RAG of 41 mg/Kg. Lead was detected at 1,350 mg/L, which exceeds the leaching to groundwater RAG of 250 mg/Kg, the residential RAG of 140 mg/Kg, and the commercial worker RAG of 440 mg/Kg. All other metal results were below applicable RAGs. TPH, VOCs, GRO, pesticides and herbicides were not detected above MDLs.
- Test Pit 6 (AOC-8, "Waste Glass Dumping Area"): A test pit was installed at this location
  to a depth of approximately five feet BGS adjacent to a pile of waste glass that was
  dumped above grade. The soil was inspected and determined not to contain waste
  material. No staining or odor was noted. As such, the test pit was stopped at this depth
  and backfilled, and no soil samples were collected at this location.

### **Groundwater Investigation**

A level run was conducted using an assumed datum to get relative elevations of PVC at all three monitoring wells. During groundwater monitoring, a depth to water measurement was taken from the top of PVC to the water table in each well. Based on the results, groundwater flow was determined to be from the west to the southeast (and follows the general topography of the site).



During groundwater monitoring, it was noted that monitoring well MW-103 had less than a foot of water in it, and while every effort was made to develop it in the field, suspended solids remained elevated. Monitoring well MW-103 was measured with less than a foot of water in the well. As such, insufficient volume of water was obtained to fill all sample containers. As such, groundwater at this well was not analyzed for all parameters (no pesticide or herbicide analysis).

- Monitoring Well MW-101 (upgradient well): TPH, VOCs, GROs, pesticides and herbicides were not detected above MDLs. Two metals (barium and cadmium) were detected above MDLs, but below criteria. All other metal results were below MDLs.
- Monitoring Well MW-102 (downgradient well near far end of barn): TPH, VOCs, GRO, pesticides and herbicides were not detected above MDLs. Two metals (barium and lead) were detected above MDLs, but below criteria. All other metal results were below MDLs.
- Monitoring Well MW-103 (downgradient well near far end of barn downgradient of loading dock): VOCs and GRO were not detected above MDLs. TPH was detected above MDLs, but below criteria. Five metals were detected above applicable criteria.
  - Arsenic was detected at 0.228 mg/L, exceeding the Residential RAG criteria of 0.01 mg/L,
  - Barium was detected at 1.7mg/L, exceeding the Residential RAG criteria of 1.0 mg/L,
  - Cadmium was detected at 0.025 mg/L, exceeding the Residential RAG criteria of 0.001 mg/L,
  - Chromium was detected at 0.405 mg/L, exceeding the Residential RAG criteria of 0.02 mg/L, and
  - Lead was detected at 0.211 mg/L, exceeding the Residential RAG criteria of 0.01 mg/L. All other metal results were below MDLs.

### **Building Materials Testing**

The Recycling Barn was inspected on February 8, 2023. During the inspection, it was noted that most of the building materials observed were unpainted (i.e. bare wood and bare metal). It was further noted that the barn could not be thoroughly inspected due to the sheer volume of materials stored within it, as well as a portion of the barn (former apartment area per employee) was locked and inaccessible.

During the inspection of the building on February 8, 2023, no suspected asbestos containing materials (ACMs – ex. pipe insulation, floor tiles, etc.) were observed on site and as such, no samples were collected to analyze for asbestos. A limited amount of insulation observed during the inspection was pink fiberglass.

Two areas of painted wood were noted for evaluation: a painted door with noticeably cracked (and layered) paint in an office next to the boiler room, and exterior painted surfaces that had what appeared to be an identical painting history (doors, window frames/sills, and a sign board,



all painted the same shade of red). Two paint samples were collected by measuring and marking a 4 inch by 4 inch area and cutting/scraping paint from the sample area down to the bare substrate (i.e., bare wood) and collecting the paint chips in a clean plastic baggie.

The Environmental Protection Agency (EPA) defines lead based paint as paint or surface coatings that contain lead equal to or in excess of 1.0 milligrams per centimeter squared (mg/cm<sup>2)</sup> or 0.5 percent by weight. A summary of laboratory results follows.

- First Floor Office Door: Laboratory results note that lead was detected at a concentration of 11 milligrams per centimeter squared (mg/cm²) indicating this material is lead based paint.
- Exterior Sign Board: Laboratory results note that lead was not detected above MDLs. The reported concentration was less than 0.0020 mg/cm<sup>2</sup>, indicating this material is not lead based paint.

### **Mold Testing**

Mold testing was performed at the recycling barn by Sherwood Inspection Services on January 25, 2023. During the inspection, moisture, evidence of moisture, and visible mold growth from leaks in the roof and the walls were identified throughout the structure.

Indoor air quality and surface mold testing was conducted on each floor. Elevated indoor mold levels were reported through the recycling barn and five of the six surface samples were positively identified as mold.

Remediation of the mold throughout the building by a qualified mold remediation professional is recommended prior to occupation of the building. However, moisture leaks and humidity issues in the building need to be resolved prior to mold remediation or mold growth will recur.

The detailed Mold Testing Report is presented in Attachment D.

### **Summary of Observations and Results**

This limited Phase II ESA was performed to evaluate eight potential areas of concern (AOCs) at the site. In addition, limited lead-based paint and mold testing were performed. Soil borings and test pits were advanced and soil samples were analyzed from select AOCs and groundwater samples were analyzed to evaluate if a release to the environment may have occurred. The following findings are noted:

Three areas of the site were observed to contain buried solid waste materials, these areas
are: the driveway area at the eastern end of the Recycling Barn (AOC-1), the "Paint Dump"
area as identified by the Town's DPW staff (AOC-5), and the "Burn Pit" area as identified
by the Town's DPW staff (AOC-7).



- One area of the site was observed to contain waste materials (broken glass, bottle caps, and labels) dumped above grade (AOC-8). This area is located on the southern side of the building approximately thirty feet south of the UST grave.
- Bedrock was encountered at shallow depths on site, ranging from approximately 6 to 13 feet below ground surface.
- Shallow groundwater was encountered during installation of monitoring wells at depths of approximately 1.5 to 5 feet BGS.
- No VOCs, GRO, or herbicides were identified above MDLs in any of the soil samples.
- All five soil samples (AOC-1, AOC-2, AOC-4, AOC-5, and AOC-7) were reported with arsenic results that exceed Maine RAGs.
- The "Burn Pit" soil sample (AOC-7) was reported with a lead result that exceeds Maine RAGs.
- The UST grave soil sample (AOC-2) had TPH detected at 200 mg/Kg. While specific criteria for this parameter was not identified in Maine RAGs, it is noted that this result is indicative of a petroleum release. It was also noted that a visible sheen was observed on the water table in the test pit, a PID reading of 55.3 ppm was noted at this location, and a petroleum odor was noted. The field observations (sheen, odor, PID reading) are considered alternate lines of evidence of a petroleum release.
- The "Paint Dump" soil sample (AOC-5) was reported with a pesticide detection (4,4'-DDT) above MDLs but below applicable criteria.
- Groundwater samples were collected from all three monitoring wells.
- One well, MW-103, had several metal results above Residential RAG criteria and TPH detected above MDLs.

### **Building Materials Assessment**

- The interior of the building was inspected, but no suspected ACMs were identified on site. As such, no samples were collected for asbestos analysis.
- Two paint chip samples (one indoor and one outdoors) were collected and submitted for laboratory analysis. One of the two samples (the interior office door near the boiler room) was determined to contain lead based paint.
- Moisture sources (i.e., leaks) in the building are creating conditions that promote mold growth. Mold was detected on several surfaces and elevated mold levels were measured in the indoor air throughout the building.

### **Opinions and Recommendations**

Based on the results of this limited investigation and the fact that buried waste material
was identified in three different AOCs on site, as well as the observation of waste material
dumped above grade on site during field activities, the potential exists that unknown
waste materials may be located below grade throughout the site, including beneath the



- existing Recycling Barn building. Additional investigation would be needed to evaluate the degree and extent of buried waste materials on site.
- As several AOCs were identified with anecdotal information from the Town's Public Works staff, the potential exists that other AOCs and COCs may exist on site that were never documented.
- The detections of arsenic, lead, DDT, and petroleum hydrocarbons at specific locations suggests the need for additional characterization of the degree and extent of these identified releases.
- This limited site investigation does not present a full site characterization as would be performed by conducting a Phase III investigation.
- As lead based paint was detected on an interior door inside the Recycling Barn, B & L
  recommends conducting a thorough hazardous building materials survey to more fully
  evaluate the building and its components.
- Moisture sources will need to be resolve and the mold remediated, too.

If you have any questions or comments concerning this report, please call us at (860) 633-8770.

Sincerely,


Patrick J. McKay

Senior Staff Environmental Scientist

D. Scott Atkin, LEP Senior Associate

D. Switt and


**Attachments** 











# Table 1 Bowdoinham Recycling Barn Soil Samples 2/8/2023 and 2/9/2023

Parameter	Units	Commercial	Leaching To GW	Resident	MW-102 0-2`	MW-103 0-2`	TP-1 8-10`	TP-3 4-5`	TP-5 0-3`	
Sample Type					Soil	Soil	Soil	Soil	Soil	
Location					AOC-4	AOC-1	AOC-2	AOC-5	AOC-7	
Phoenix Lab ID					CN40277	CN40278	CN40279	CN40280	CN40281	
Miscellaneous/Inorganics										
Percent Solid	%				81	90	77	86	71	
Metals, Total										
Arsenic	mg/Kg	41	0.83	9.3	9.47	14.1	13	10.8	51.4	
Barium	mg/Kg	100,000	8,600	21,000	61.9	44.8	137	32.5	506	
Cadmium	mg/Kg	1,400	38	98	0.98	0.71	1.88	0.71	2.7	
Chromium	mg/Kg				36.4	25.6	60.8	20.1	77.1	
Lead	mg/Kg	440	250	140	103	6.38	15.3	42.8	1,350	
Mercury	mg/Kg	3.1	1.8	3.1	< 0.03	< 0.03	< 0.03	< 0.03	< 0.04	
Selenium	mg/Kg	8,000	29	540	< 1.5	< 1.4	< 1.8	< 1.7	< 1.7	
Silver	mg/Kg	8,000	44	540	0.51	< 0.36	< 0.45	< 0.42	< 0.41	
TPH By SW-846 8015 (DRO)										
ETPH	mg/Kg				< 15	< 55	200	< 290	< 69	
Volatiles By SW8260C										
1,2-Dibromo-3-chloropropane	ug/Kg	960	0.079	78	< 0.2	< 0.2	< 0.2	< 0.2	< 0.14	
Pesticides By SW8081B										
4,4' -DDT	ug/Kg	120,000	43,000	26,000	< 8.2	< 7.4	< 8.5	18	< 9.2	
Gasoline Range Hydrocarbons (C6-C10) By SW8015D GRO										
GRO (C6-C10)	mg/Kg				ND	ND	ND	ND	ND	
Chlorinated Herbicides By SW8151A										
Various	ug/Kg	Varies	Varies	Varies	ND	ND	ND	ND	ND	

### Notes:

mg/Kg: milligrams per Kilogram ug/Kg: micrograms per Kilogram

RAG: Remedial Action Guideline, Maine DEP, May 1, 2021

Commercial: Soil concentration for commercial worker chronic exposure over a lifetime Resident: Soil concentration for residential individual chronic exposure over a lifetime

Leaching to GW: Remedial concentration leaching to groundwater

ND: Not Detected

\*Bold values indicate an exceedance of one or more criteria

\*\*1,2-Dibromo-3-chloropane's laboratory reporting limit exceeds one or more criteria

# Table 2 Bowdoinham Recycling Barn Groundwater Results 3/1/2023

Parameter	Units	RAG GW Const	RAG GW Res	MW-103	MW-101	MW-102	Trip Blank		
Sample Type				Groundwater	Groundwater	Groundwater	Groundwater		
Sample ID				PJM20230301-01	PJM20230301-02	PJM20230301-03	PJM20230301-04		
Phoenix Lab ID				CN51493	CN51494	CN51495	CN51496		
Metals, Total									
Arsenic	mg/L	1.4	0.01	0.228	< 0.004	< 0.004	-		
Barium	mg/L	1,800	1	1.7	0.214	0.066	-		
Cadmium	mg/L	0.65	0.001	0.025	0.001	< 0.001	-		
Chromium	mg/L		0.02	0.405	< 0.001	< 0.001	-		
Lead	mg/L	1,600	0.01	0.211	< 0.001	0.002	-		
TPH By SW8015D (DRO)									
Total TPH	mg/L	59,000	10	1.7	< 0.47	< 0.47	-		
Volatiles By SW8260C									
1,2,3-Trichloropropane	ug/L		0.01	< 0.2	< 0.2	< 0.2	< 0.2		
Pesticides By SW8081B									
Various	ug/L	Varies	Varies	ND	ND	ND	ND		
Chlorinated Herbicides By SW8151A									
Various	ug/L	Varies	Varies	ND	ND	ND	ND		

### Notes:

mg/L: milligrams per Liter ug/L: micrograms per Liter

RAG: Remedial Action Guideline, Maine DEP, May 1, 2021

GW Const: GW concentration for construction worker subchronic exposure for less than on year GW Res: GW concentration for residential individual chronic exposure over a lifetime (over 26 years)

- : Not Tested ND: No Detection

\*Bold values indicate an exceedance of one or more criteria

\*\*1,2,3-Trichloropropane's laboratory reporting limit exceeds one or more criteria

ATTACHMENT A BORING LOGS

### Barton & Loguidice, LLC

41 Sequin Drive Glastonbury, CT 06033 Tel. (860) 633-8770 Fax (860) 633-5971

Anchor Personnel:

	Project #: 4583,091,001	Sheet #:	1, +1
Project:	Recycle Barn		TD-1
ocation:	Bondsinham ME	Boring #:	

Surface Elevation:

Drilling	Contractor	owdein	an D	PW	Auger/Core Diameter:	Date Completed:	Groundwater Depth at 0 I-	Hours:
On-Site	Drillers:	210 = ( = (1 - 1 )	141.		Hammer Wt. & Fall:	Sampling Method:	Groundwater Depth at	Hours:
Depth	Sample #	# of Blow Counts	Penetration/ Recovery			Sample Description		Sample Number
0			-	SAN	D. Fine little	med/conres	and trace	BID = 0,0 pp
				grav	el, trace cobbli	e, trace bould	ler, trace glass	
				prol	nn, wet	faint pet	co odel	sample "
5				LISIA	ble sheeh on n	rate in hole	melting lunott	Sumple V collected 1320
				unde	[Water = SIE	Tand clay	S S	1350
	29		-	0	large co	bbles, gravel	sand saturat	ed combos
				hot	icentile petro	teurn odox	alsh/plomu	Sample 8
10				Hosp	the PID = 55.3	Ppn logi	ler, trace glass re oder melting runoff mater in hole sand saturat grey/brown	1355
				201	10 101 ENCOUNTS	ers bedlock w	est y B63	
15								
20								
							,	
25								
30								

Proportions Used

0 to 10%

10 to 20%

20 to 35%

35 to 50%

Trace

Little

Some

And

Cohesionless Density

0 - 10 Loose

10 - 30 Med. Dense

30 - 50 Dense

50+ Very Dense

Cohesive Consistency 0 - 4 Soft

4 - 8 Mod. Stiff

8 - 15 Stiff

15 - 30 Very Stiff

NOTES:

Project #: 4583,001,001	Sheet #:	1041
Project: Recycle Barn	Boring #:	TPZ

Anchor	Personnel:	PJM			Drilling Rig: CA 7	I	Date Started	Surface Elevation:	
Drilling	Contractor:	Bowdo	inham	DPW	Auger/Core Diameter:	1	Date Completed:	Groundwater Depth at	0 Hours:
On-Site	Drillers:	E			Hammer Wt. & Fall:	S	Sampling Method:	Groundwater Depth at	Hours:
Depth	Sample #	# of Blow Counts	Penetration/ Recovery			Sample De	S-24 3-04-13-05 2-5		Sample Number
0				-Pel	Tom Ea	an -n	nachino	operator -	
				Spok	ce to MY	SUPP	evice	and forado	
				Man	MARC COG	20101	11 1 1	THE COVERN	
5				dia	in this	ON TO	illy Tol	and formal a not to	
				- 19	111 111 3		7		
10									
15									
. =									
20									
25		· · · · · · · · · · · · · · · · · · ·							
		,							
30									
	REMARKS	Forme	er sep	tic le	each	Proportions Used Trace	d 0 to 10%	Cohesionless Density 0 - 10 Loose	Cohesive Consistency 0 - 4 Soft
		field	nces	Ad I	each acent to	Little Some	10 to 20% 20 to 35%	10 - 30 Med. Dense 30 - 50 Dense	4 - 8 Mod. Stiff 8 - 15 Stiff
		load	100	Ande		And	35 to 50%	50+ Very Dense	15 - 30 Very Stiff

NOTES:

2

Project #: 4583,001,00) Sheet #: 1-f

Anchor	Personnel:	PJM			Drilling Rig: CAT	Rackbox	Date Started	2	Surface Elevation:	
Drilling	Contractor	Bordol	Alam	DPW	Auger/Core Diameter:	100 101	Date Completed:	7	Groundwater Depth at 0 H	lours:
On-Site	Drillers:	Tom	Egan	DIV	Hammer Wt. & Fall:		Sampling Method:	7	Groundwater Depth at	Hours:
Depth	Sample #	# of Blow Counts	Penetration/	Sar	nple Description		orarum of painted	10/00	Monitoring Well	Field Meter Results
0		Counts	racovery	8000	Black battle	0 0/45	I hotel	2/2	er Silvernluce	losilati
				Cook	0/11	b) Ling	ing melal	17	Cy FIPCIGIOS	1713414171
				1000	shingles, 1	alion	, MASTES	7. <b>5</b> al	1 /	1 4
				SAN	D line li	the m	ul/coalise	Sar	of trace gran	2
5				Co p.	te a 1/6	1-4/	BGS	ļ	collected	4-5 865
,				SAM	1 Dine +	Co M	of cand t	ch (a	5 460 60	1149
				na 9	do no wa	CHP DIG	mae / braw	N	Frace gravel	ng '
				, p		N	1915+		5	
016				holoni	K Q 1 5-9	1 Phys	of the te	ct	gompletion Details  es, fiberglass  ad trace gran  sample TF  collected a  coarse so  race gravel	
9 10				penise	1 6 0 9 1	. (.110	VI MUIC		7.1	
E WA										
15										
								1		
20								-		
				l L						
25								1		
		1	-							1
				3						
								ŀ		
30										
	REMARK	S- 11 1	4 1	[]	AUGUST AND SAND	Proportions U	Ised	Cohes	sionless Density Co	ohesive Consistency
DP	Wst	aft pai	nt du	mp '	area ber	Trace Little	0 to 10% 10 to 20%		- 10 Loose 30 Med. Dense	0 - 4 Soft 4 - 8 Mod. Stiff

Some

And

20 to 35%

35 to 50%

30 - 50 Dense

50+ Very Dense

8 - 15 Stiff 15 - 30 Very Stiff

NOTES:

### Barton & Loguidice, LLC

41 Sequin Drive Glastonbury, CT 06033 Tel. (860) 633-8770 Fax (860) 633-5971 Project #: 4583,001,001

Sheet #: lef/

Project: Recycle Bach
Location: Bandonham

Boring #: TD-4

Anchor Personnel:

Drilling Right Bockhop Date Started:

Date Started:

Surface Elevation:

Drilling Contractor:

Bowdo nam DPW Auger/Core Diameter:

Date Completed:

Date Completed:

Groundwater Depth at 0 Hours:

Hammer Wt. & Fall:

Sampling Method:

Groundwater Depth at \_\_\_\_\_ Hours:

Depth	Sample #	# of Blow Counts	Penetration/ Recovery	Sample Description	Sample Number
0				0-6" density packed sand and gravel- frozen operator cannot break thru indicates they do not have bigger machine is it-maxing on to other locations	
				o delibra followay saina ana graver -	
				trozen operator cannot break thru	
				Indicated they do not have place much's	A 10
				The state of the s	(1/1)
5			3	13 17-making on to other locations	
				J	
		Į.			
10					
		1			
15					
		i —	-		
20			-		
				2	
					8
25					
		-	-		
		,	-	ę .	
			-		
			-		
30					

REMARKS- 11 A 11 C	DICH	Proportions Used		Cohesionless Density	Cohesive Consistency
"Antitreeze	rit acen	Trace	0 to 10%	0 - 10 Loose	0 - 4 Soft
DOC DEW DIE CE	CO	Little	10 to 20%	10 - 30 Med. Dense	4 - 8 Mod. Stiff
per DPW Staff		Some	20 to 35%	30 - 50 Dense	8 - 15 Stiff
		And	35 to 50%	50+ Very Dense	15 - 30 Very Stiff

NOTES:

Project #: 4583,001,001	Sheet #:	10+1
Project: Recycle Barn	ъ	TD-5
Location: Bowdoin ham ME	Boring #:	

Anchor	rersonnei	PJM			CAT Backho	e 2/9/2	3 Surface Elevation:		
Drilling	Contracto	Sondala	ham	DPW	Auger/Core Diameter:	Date Completed:	Groundwater Depti	n at 0 Hours:	
On-Site	Drillers:	T ~	gan		Hammer Wt. & Fall:	Sampling Method:	Groundwater Depti	h at Hours:	
Depth	Sample #	# of Blow Counts	Penetration/ Recovery		San	nple Description		Sample Number	
0		County	receivery	リース	metal brick	furnitur	e sacinas	Tyumber	7
				7-21	SAVA fine to	nellum an	1 master ata	ss (wholed	•
				クーノ	broken bothles	1 trace m	ed/cocrsc san	of trace grave	1
					plastic bolck ce	mants o	of steel barrel	plywood com	h
5					dack brown n	noist Hope P	1D=0,0 ppm	Called	e
				3-6'	metal, brick, some ton broken bothles plastic brick, ce balk brown metal brown metal broken to comment of the same to comment of the comment	race med.	sand trace.		1
					coarse sand t	race gravi	el trace cobb	le	
				8	cange/bcown	nooda	C.		
88	D			operat	for hit rock en	d of test	pit water con	ming into ho	fo
								β	
15									
20									
			-						
25									
	i.								
30									_
Tom Sou	REMARI HA	11 Bu un - a of load	ich b	150 dock	Proportion Trace Little Some And	0 to 10% 10 to 20% 20 to 35% 35 to 50%	Cohesionless Density 0 - 10 Loose 10 - 30 Med. Dense 30 - 50 Dense 50+ Very Dense	Cohesive Consistency 0 - 4 Soft 4 - 8 Mod. Stiff 8 - 15 Stiff 15 - 30 Very Stiff	
	Water R	eadings Represen will be Retained I			Times Noted Above. se Requested.		***		

Project # 4583,001.001	Sheet #:	1.4	)
Project: Recycle Back	Boring #;	TD.	-6
ocation: Bondoinham ME	Doring #:		-

Anchor Demousel	I D.:II: D:		D 6	
Anchor Personnel: PJM	Drilling Rig: CAT	badchae	Date Started:	Surface Elevation:
Drilling Contractor: Boundoin hum DPW	Auger/Core Diameter:		Date Completed:	Groundwater Depth at 0 Hours:
On-Site Drillers:	Hammer Wr. & Fall:		Sampling Method:	Groundwater Depth at Hours:

		-			
Depth	Sample #	# of Blow Counts	Penetration/ Recovery	Sample Description	Sample Number
0				sit and clay trace fine /med/coarse sand trace gravel tracel coolde, trace organics no obvious burjed waste material at this test pit end of test pit	
5				end of test pit	<del></del>
10					
15					2
20					
25					
30					

REMARKS. 11 waste glass dum ping area 1	Proportions Used	2 250	Cohesionless Density	Cohesive Consistency
n vaste glass aum ping area	Trace	0 to 10%	0 - 10 Loose	0 - 4 Soft
hear torner UST area	Little	10 to 20%	10 - 30 Med. Dense	4 - 8 Mod. Stiff
Cr os [ McGr	Some	20 to 35%	30 - 50 Dense	8 - 15 Stiff
	And	35 to 50%	50+ Very Dense	15 - 30 Very Stiff
	1			

NOTES:

Project #: 4583,00),00 Sheet #: 108

Project: Recycle Bollin

Boring #: MW-10)

track mountal Location: Bordonhay ME

			I LOCK BAICH	nn I'Y		120			
Anchor	Personnel: PTM	١	Drilling Rig Mobile	B 53	Date Started: 2	2/23 SI	urface Elevation:		
Drilling	Contractor: New K.	naland Racha	Auger/Core Diameter:  Hammer Wt. & Fall:	0 - 010 0265	Date Completed:	31 2	roundwater Depth at 0 H	ours:	
On-Site	Drillers: C	18 18 19 11 15 11 15	Hammer Wt. & Fall:	HO HO	Sampling Method:	G	roundwater Depth at	Hours:	
	Jam Jul	W/Briansteen		7	24114 260	9-9/1			
Depth	Sample # of Blow Counts	Penetration/ Sa Recovery	ample Description	S	trarum		fonitoring Well mpletion Details	Field Meter Results	
0	1-1-2-2	2/19"0-1	IT CNAS "E	no trai	ce med so			III MO A LICEDONIA	
2		true	ce organic bo	alva n	0 6901	104	oc Courter		
		100	11 517	1 4	2 (1)	and to	acomed tand		
		MR 1	TELLE COLOR	land It	ace the s	ONLAD I CO	accured a a holy	0-2'	
			Trace coarse	sono	light grey	y No s	7017	VI	1020
5		1 10	+ PII) = 0,0	EPM	N soull	DINEI	10000	Callete	\$ (D20)
7	14-15-12-9	2/17 5-6	5" SAND F brown/gr	ine and	med lum	trace	silly trat	e coarse	
		sane	brown/ac	V SOF	n black r	noff	se molst	no oder	
				l .		1		c 7/	
		1.14	DIN - OO DI	om Ll	DID	000	2	5-7'	10112
10		1011	1112 6 2 4	11 12	space 11)	~O, C	) bbw	collectede	1045
		Della	PID=0.0 PI er coller bit spoon cefus	s than	rock 9-	12"B	65		
		Split	Spoon Refus	al Q 1	DIREC	- end	of bering		
		, (	1 00100	1	2 003	0.1.0	7,19	4	
15		Bent	nite chip	12	- ~ q'21	B65			
							20		
		c'c1	Had accord	9-40	PC S II	0 0	III DUC -1		
		3 31	onen scient	1	065	yen 30	na tve aser		
		#24	-ilter sand	9 - 3	863	-		=1 //	
20		Bent	offed screen filter sand on the chip	53'-	2 BGS	Stee	Stund d Pipe	35 stide	19
			V				1		
25									
									ř
									V 1,
30							ě		
				I		1			IJ
	REMARKS- Nº 3 (	adjent well	near entrance	Proportions U	sed 0 to 10%		less Density Col  ) Loose	hesive Consistency 0 - 4 Soft	
■ 0.		The same of the sa	AND DESCRIPTION OF THE PERSON			0 10		J JUIL	

10 to 20%

20 to 35%

35 to 50%

10 - 30 Med. Dense

30 - 50 Dense

50+ Very Dense

Water Readings Represent Direct Observations at the Times Noted Above.
Samples will be Retained for 90 Days Unless Otherwise Requested.

4 - 8 Mod. Stiff

8 - 15 Stiff

15 - 30 Very Stiff

### Barton & Loguidice, LLC

41 Sequin Drive Glastonbury, CT 06033 Tel. (860) 633-8770 Fax (860) 633-5971 Project #: 4583,001,001

Sheer #:

Project: Recycling Bach

- Boring #: MW - 10;

Anchor Personnel:

Drilling Rig: Mobile B-53 Date Started: 23 Surface Elevation:

Drilling Contractor: New England Belling: Auger/Core Diameter: 147 Date Completed: Groundwater Depth at 0 Hours:

On-Site Drillers: 55/B5 Hammer Wt. & Fall: 40 & Sampling Method: Split Sagon Groundwater Depth at Hours:

				311131011		
Depth	Sample #	# of Blow Counts	Penetration/ Recovery	Sample Description	Sample Number	
2		4-22-2	21/16"	Sample Description  O-1'4" SAND Fine to medium trace silt trace coarse sand trace gravel grey brown no oder note: light grey silt/clay spolls observed was 45'BGS  in t PID=0.0 PPM Hspace PID=0.0ppm  5'-7' SILT and slave to account a control of the control of th		j
~				trace coarse sand Trace gravel grey /brown	moist	
				note: light grey silt/clay spoils observed an 4-5'BGS	Samole O	-21
5			11	in + PID=0.0 PPM Hagace PID=0.0ppm	collectado	141
7		4-7-9-10	2/2	5-7 SILT and clay, trace fine sand trace me trace coarse sand, light grey moist no edor	edsand	1 .
		(10)		trace coarse sand, Might grey moist no edor	c   6	0-
10		1		+ PID-00 PPM	collected	14
10		6-23-77-73	2'/20"	in t PID=0.0 ppm Hspace PID=0.0 pm 101-118" SAND fine trace silt trace medsand brown saturated no odor	trace s-00	11
				brown, saturated no odor	e gravel	7.6
		<u>i</u> =		brown, saturated no odor tra bent spoon, weathered rock in tip of spoon init PID=0.0 pm Hspace PID=0.0 ppm 5'sl-Hed screen 10'solid rises	sample lo	-12
15				init PID=0,0 gpn Hspace PID=0,0 ppm	sample lo	114
				5'slatted screen 10'solid rise		
				7 #2 sand filter		
20				steel casing stickup concrete color		
					L	
25						
30						

Bowngradient well near southwest corner of recycling barn Proportions Used

Trace 0 to 10% Little 10 to 20%

Some 20 to 35% And 35 to 50% Cohesionless Density

0 - 10 Loose 10 - 30 Med, Dense

30 - 50 Dense 50+ Very Dense Cohesive Consistency

0 - 4 Soft 4 - 8 Mod. Stiff

8 - 15 Stiff 15 - 30 Very Stiff

NOTES:

Project #: 4583,001M Sheet #: 104

Project: Recycling Barn
Location: Boundoin ham M. Boring #: MW-103

Anchor Personnel: Surface Elevation: PJM Drilling Contractor: Groundwater Depth at 0 Hours: On-Site Drillers: Groundwater Depth at \_ \_Hours: Monitoring Well Completion Details Sample Penetration/ Respirs 7-12" SAND, fine trace med sand frace coarse sand trace sit trace grave brown no edo, o 2 init PID=0.0 PPM Hospace PID=0.0 ppm Collected 094

2/15" 5'-5'4" SAND coarse little fine sand trace med I van sand
trace, ceramic fragments (posselling) deark brown saturated
5'4"-6'3" SAND fine and silt trace med sand trace coarse so and
light brown no agor init PID=0.0 ppm Uspace PID=0.0 sample collected

3'// 10'-10'11" SAND FiNe trace med sand trace coarse sand 100
trace silt brown, saturated no odor
refusal @ 13 ft B6S 7 10 12 init PID = 0.0 PPM Hapace PID = 0.0 PPM 15 5'slotted screen ~ 11'solly riser #2 sand filter bentanite ohing up - concrete 20 25 30

edge of dilveway

Proportions Used Trace 0 to 10%

Little 10 to 20% Some 20 to 35% And 35 to 50% Cohesionless Density 0 - 10 Loose

10 - 30 Med. Dense 30 - 50 Dense 50+ Very Dense

Cohesive Consistency 0 - 4 Soft

4 - 8 Mod. Stiff 8-15 Stiff 15 - 30 Very Stiff

NOTES:

## ATTACHMENT B LABORATORY ANALYTICAL DATA

### Monitoring Well Field Data Sheet

ample #: P 3 Vater Level Da ate: S / I / Veather: S W Vell Diameter: C	2.7	1-03					
Vater Level Da ate: 3/1/- Veather: SW	ata 2 7				1	well#: Mw	~102
ate: 3//	2.7						<u> </u>
/eather: SW/			T			Dlam. (in)	Corr. Factor
	1hv/4011 5091	=	Water Column Heigi	hte	<u> </u>	1.5	0.3
veji Djametei.	10 / 10 / 10 / 10 / 10 / 10 / 10 / 10 /		Correction Factor:	ли. — х		2	0,5
	<u>, in.</u>	Measured	Volume to Purge:	<u></u>	gal	4	2.0
		Depth	Volume to Furge.	-	D***!	6	4.4
		Deput	>	06.	- 104-4		
	Depth to Bottom	[3.00]	Measuring Device: 1		~ <i>_</i>		
	Depth to Water	7.85	Measuring Point: R	<b>⊉G/</b> Top	of Steel / Other		
	Water Column Height:		Comments:				
Well Condition							
eneral Condition	Good / Fair / Requires Rep	alr			onding Near Well: Yes	_	
rotective Casing:	Steel PVC / Other				loles Observed Near We		
asing Condition:	Good / Rusty / Bent / Requ	ılres Repair			Water Between PVC and	Casing: Yes (No	
oncrete Collar:	Good / Cracked / None / R	equires Maintenance		يا	ockable Cap: 🕝 / No		
comments:		- 1		-	ock Present: Yes No		
Olimot. 15.				_			
Purge Data	_						
tart Time:	1511	Purge Devi	ice: Bailer Feet staltic	Pump/	Bladder Pump / Waterra		
inish Time:	<del></del>		e: Stainless Steel / Tef				_
rump Rate:	mL/pm (if:		: 2" / 1.05" (N/A	9		***-	
			t <u>Decon</u> : Office / Dedl	Instant /	onionated / Field		
lapsed Time:	min					1	
/olume Purged:	gal	Well Recha	arge: Good / Modera	te / Low	Dry @	_ gal	
Comments:			•				
.*							
I- Doto						- "	
Sample Data	San 3 .	1799					
Date:	Time		L Add	itional Co	omments:	- 1	
Sampler:	Weather Weather	: SUMMY/Y	50 米口	}0, p	omments: Ocobe Malfi	anction	
Sampling Device:	Bailer / Pump / Other		~			11101	
Iltering Required:	Yes /(No)	Field Filtered: Yes No	3.				
	natic / Syringe / Other / N,	/A					
	aminated: Yes /(No-)		_				
Field Paramet	ers						
TC, at a	Rate/Unit	1	Tu:	rbidity		1	
Time		Conductance (µmhos	. I . 1 .	(ntu)	D.O. (mg/L-ppm)	eH/ORP (mV)	DTW (ft)
A	1 423 1422	(* @ )	1 a 2	000		1577	2.07
131	11751625	?  > 1 <u>√/</u>	16,4	197	0,55	11/10	DINI
1016	490	I E ? R L	7.2 2	947	N.	2541	017
0.1 C:	1 J. 1	4 5 400,60		나) :	*	07-11	<del>ŏri 5</del>
1331	1 4.50	5128	17,4 2	168	*	1286.51	1 8 113
1537	14つ	1 17 7	7.2	GI	<b>*</b>	72000	٠,١٦
1240	110	1 3 614	113	ιδυ	<u> </u>	301,1	XII
1221	1421	50 LS	1911	70	*	324.1	1 XVI
	125.10	110(5)	+4+	<del>\\_</del>	(\	772 17	6 12
135 10	1 17.0	1 416,7	17.2	117	<u>*                                     </u>	33718	0/1
-	T ,	T	1		1		
	<del>                                     </del>		<del>-  -</del>			<del> </del>	<u> </u>
						<u> </u>	
	1.						
	ļ. <u> </u>				•		<del> </del>
						\	Ī
	<del>                                     </del>	_	+ +			-	
		1					ļ
						1	
			<del></del>			+	<del> </del>
	<del></del>						
	<u> </u>	1 .					
					<u> </u>		·
						-	-
Sample Appeara	nce / Description / Odor:	1 / 1					-
Sample Appeara	nce / Description / Odor:	lear/role	on level	h0	adon	-	-
Sam <b>ple</b> Appeara	nnce / Description / Odor:	lear/col	on less/1	<u></u> ጎን	odor		<u> </u>
Sam <b>ple</b> Appeara	nce / Description / Odor:	lear/col	on less/i	<b>\</b> 0	odor		<u>-</u>

### Monitoring Well Field Data Sheet

Client/Project Nam	e: Bowdoinham Recycling Ba		owdolnham, ME		12 .	3,001,001
Sample #: PJ	M 2023030	1-02			Well#: V	N 101
Water Level D	ata					
Date: 3/1/	23 , ,				Dlam. (in)	Corr. Factor
Weather: S'AV	140 B		Water Column Height:		1,5	0.3
Well Diameter: 🚨	<u> </u>		Correction Factor:	x	2	0,5
		Measured	Volume to Purge:	gal	4	2.0
1		Depth			6	4.4
	Depth to Bottom		Measuring Device: Tap	e / Elec. Tape / Other		
	Depth to Water	3.96	Measuring Point: (PVC)	Top of Steel / Other		
	Water Column Height:	1	Comments;		•	
Well Condition	1					
General Condition	Good / Fair / Requires Repa	ılr		Ponding Near Well: Yes	(Na _	
Protective Casing:	Steel / PVC / Other			Holes Observed Near W	ell: Yes/No	
Casing Condition:	Good / Rusty / Bent / Requ	ires Repair		Water Between PVC and	Casing: Yes/No	j
Concrete Collar:	Good / Cracked / None / Re			Lockable Cap: Yes)/ No		
Comments:				Lock Present: (es DNo		
				<del></del>		
Purge Data	_h					<del></del> ,
Start Time:	156	Purge Dev	lce: Bailer Peristaltic Bu	mp / Bladder Pump / Wateri	ra	
Finish Time:	·	<u>Bailer Type</u>	e: Stainless Steel / Teflon	/ PVC /		<u></u>
Pump Rate:	mL/pm (if a		2" / 1,05" / 1/0	ar 1990 · ·		]
Elapsed Time:	min		t Decon: Office / Dedicat			
Volume Purged:	gal	Well Rech	arge: @ogd / Moderate /	Low Dry @	gal	
Comments:			du.			
Į.						
<u> </u>			*****		···	
Sample Data	571	(		<del></del>		
Date:	$\frac{3/1/23}{2}$ Time:	<del></del>	Additio	nal Comments:		
Sampler:	P5M Weather:	SMNY/	510/1			
Sampling Device:	Bailer / Rump / Other		<del>_</del>			
Filtering Required		Fleid Filtered: Yes / No	j.			
	matic / Syringe / Other / N/	A	_			
Filter Field Decont	aminated: Yes /(No					
<u> </u>					·-	
Field Paramet	ers	.,				
1	Rate/Unit		Turbio	· 1	11/000 / 10	
Time	(mL/min) pH (std)	Conductance (µmhos	Temp (°c) (ntu	i) D.O. (mg/L-ppm)	eH/ORP (mV)	DTW (ft)
1 1-57	1990 559	XXQ1	15.K 18.9	815.99	1201フ	14,00
1365	1 1 1 C W	10.11	600	1 12	77511	11.00
1303	7,07	1317	<b>D</b> , <b>V</b>	77	1252	4,00
11307	<u> </u> সিংগ্	142%	16,1 4,0	8 5 30	149 0	1403
1212	6112	(519)	6,2 2,0	19 6 71	100	4 03
1213		1719	0188 81	<u> </u>	1 ( 10 10)	<del>                                     </del>
1 1217	1 18.64	1608	16.5 163	37 4.14 ·	17146	14.04
1355	00	1692	6,2 1,3	8 3,80	4	405
1990	816		7	701 2183	1111	1000
11227	1 18.83	1755	1612 1116	6 3,52	72,2	1405
170"	8.73	1830	644116	4 3,30	73.4	405
1434		1 102 <u>5</u>	104-1110	1 7170	<del>  1277 -</del>	1.17A.
1	[	.]				1
<del></del>	<del></del>		+			
						<u> </u>
					1	
	+	+	<del>                                     </del>			<u> </u>
<u></u>					<u> </u>	
	- I Describer 101			, /	I F	/. 1
Sample Appears	ance / Description / Odor:	10	(	clear/col	pr 1055	1 no oda
米   )八	/ D(9&୧ ክላ®	(1/unction				
000	), probe mo ears to have	Pocet	•			
1 26	and a statut	10301		•		

### Monitoring Well Field Data Sheet

Client/Project Nan	ne: Bowdoinhar	n Recycling B	arn Location: E	Bowdoinham, M	E		Project: 458	33.001.001	8
Sample #:	JM 200	13930	21-01				Well#:	V-103	
Water Level D	ata								
Date: 3//	/23,	-12					Diam. (in)	Corr. Factor	1
Weather: 5 📢	nny / 45	J'S SNO	16	Water Column	Height:		1.5	0.3	
Well Diameter:	/in.			Correction Fac	ctor:	x	2	0.5	
			Measured	Volume to Pu	rge:	ga		2.0	
	Later Of Chicagons A	145° °	Depth		Ta ova osa		6	4.4	
1	Depth to Bott		4,92	1		Elec. Tape / Other	ř <u> </u>		
1	Depth to Wate				int: PVC/To	pp of Steel / Other	7		
1	Water Co	lumn Height:	0,78	Comments:					
Well Condition	n	==							l
General Condition	Ggod / Fair / I	Requires Repa	ilr			Ponding Near Well: Yes	s/No		I
Protective Casing:	Steel / PVC / C	Other				Holes Observed Near W			
Casing Condition:	Good/ Rusty	/ Bent / Requ	ires Repair			Water Between PVC an	d Casing: Yes No		
Concrete Collar:	Good/ Cracke	ed / None / Re	quires Maintenance			Lockable Cap: Ves / No			
Comments:						Lock Present: Yes / No			
Purge Data									al ar
Start Time:			Purge Devi	ce: Bailer Peris	staltic Pump	Bladder Pump / Water	ra		1
Finish Time:		_		: Stainless Steel				-	
Pump Rate:		_mL/pm (if a		2" / 1.05" / N/A					
Elapsed Time:	-	_min		A CONTRACT OF THE PARTY OF THE		Designated / Field			
Volume Purged:	( - 1	_gal	The state of the s	erge: Good / Mo		0	gal		
Comments:	tem et	to pu	113eby 12	W to	W, CO	annot	1	1 1	
di	re to 1	OW VO	lume of	wate	( in	Well pu	me ivel	1 dry	
Sample Data	, ,		V.			w/bec	Pump	then sal	rple per DSA
Date:	3/1/23	Time:	1255		Additional (	Comments:	1		1/10/2019
Sampler:	PJM	Weather:	Sunhy/40	N					36
Sampling Device:	Bailer / Pum	/ Other		-					
Filtering Required:			Field Filtered: Yes / No	)					
Filter Type: Pneur Filter Field Decont		S 26 120		<u>1-1</u>					
Filter Field Decont	ammated: Tes/	NO							
Field Paramet	ers								ı
	Rate/Unit				Turbidity				1
Time	(mL/min)	pH (std)	Conductance (µmhos)		(ntu)	D.O. (mg/L-ppm)	eH/ORP (mV)	DTW (ft)	
1120		5.53	866	7.6	cande	4.95	203.3		
11		211	000	110	Cololida	1110	20.1		-
ļ	-	<u> </u>							
									1
									1
									]
									1
							-		
								5 F	]
									1
									1
					-		<del>                                     </del>		-
									1
							H.		
									•
Sample Appears	ace / Doccrintin	n / Oder	La Company	101.	11	/			1
Sample Appearar	ice / Descriptio	my Ouor:	cloudy/	taint y	e 9w/	10 9as/			[
			17	0	100				1
									6
1									I .

OrderID: 062302993



## Lead (Pb) Chain of Custody EMSL Order ID (Lab Use Only):

EMSL ANALYTICAL, INC. 200 ROUTE 130 NORTH CINNAMINSON, NJ 08077 PHONE: (800) 220-3675

FAX: (856) 786-5974

	<del> </del>											
Company : Barton & Loguidice, LLC						EMSL-BIII to: Same Different  If Bill to is Different note instructions in Comments**						
Street: 41 Sequin Driv	<del></del> .———————————————————————————————————			•	Third Party Billing requires written authorization from third party							
City: Glastonbury		tate/P	rovince	e: CT	Zip/Postal Code: 06033 Country: USA							
	Report To (Name): Patrick McKay					ne#: 860		0				
Email Address: pmcl	Email Address: pmckay@bartonandloguidice.com						71			Purchase Orde 1583.001.001	er:	
Project Name/Number: 4583.001.001						60 633-59 Provide Re		☐ Fax	⊠ En			
U.S. State Samples Taken: ME										Residential/T	av Fy	emnt
Turnaround Time (TA									<u>не</u>	residential i	3A EA	J.117pt
☐3 Hour ☐ €	Hour		Hour	☐ 48 Hou		2 Hour		Hour	$\boxtimes$	1 Week [	] 2 V	Veek
	Analysis cor	mplete	d in acco	rdance with EMS		and Condition	ons locate	d in the Pr	ice Guid	de		
Matrix	(			Method		In	strume	nt	Rep	orting Limit	С	heck
Chips ☐ % by wt. ⊠	mg/cm² 🔲 p	opm		SW846-7000	В	Flame A	Atomic Ab	sorption		0.01%		$\boxtimes$
Alr		·		NIOSH 7082	2	Flame A	Atomic Ab	sorption		4 μg/filter		
<u> </u>				NIOSH 7105	5	Graph	nite Furna	ce AA		03 µg/filter		
				VIOSH 7300 mod	dified	ICP-	-AES/ICP	MS .	0	.5 μg/filter	1	<u> </u>
Wipe*	ASTM [			SW846-7000	В	Flame A	Atomic Ab	sorption	1	0 μg/wipe		
n "if no box is checked,	on ASTM	]		SW846-6010B	or C	<u> </u>	ICP-AES		1.	.0 μg/wipe		
	s assumed			SW846-7000B/7	7010	Graphite Fumace AA			0.075 μg/wipe		[ ]	
TCLP	TCLP SW846-1311/7000B/S				SM 3111B	Flame A	Nomic Abs	sorption		0.4 mg/L (ppm)		
			SW84	6-1131/SW846-6			ICP-AES		_	mg/L (ppm)	↓	<u> </u>
Soil				SW846-7000		+	Atomic Ab		_	mg/kg (ppm)	-	<u> </u>
1			-	SW846-7010 SW846-6010B		·	Graphite Furnace AA ICP-AES			0.3 mg/kg (ppm) 2 mg/kg (ppm)		<del>                                     </del>
<del></del>			SI	//3111B/SW846-		+	Atomic Abs	sorotion	0.4 mg/L (ppm)		+	<del> </del>
	eserved [			EPA 200.9	10000	Graphite Furnace AA		0.003 mg/L (ppm)		1		
Preserved with HNO	₃pH < 2 □	_		EPA 200.7			ICP-AES			0.020 mg/L (ppm)		
Drinking Water Unp.				EPA 200.9						0.003 mg/L (ppm)		
Preserved with HNO	₃pH < 2 □	<u> </u>		EPA 200.8		ICP-MS			_	1 mg/L (ppm)	<del> </del>	<del>Ц</del>
TSP/SPM Filter				40 CFR Part 5		ICP-AES Graphite Furnace AA			12 µg/filter		╁	井
Other:				40 CFR Part 5		Grapn	iite rumai	ce AA	3	3.6 jg/filter:		<u> </u>
						<del></del>					Щ.	<u> </u>
Name of Sampler: P					Sign	ature of S				E 150		
Sample # First Floor	LC	ocatio	on		<del> </del> -	Volu	me/Are	a		-Date/Time		pied
Office Door Recycl	ing Barn first	t floor	office	near boller	4 inches	by 4 Inch	ies			2/8/23 9705	1	
	Recycling Barn exterior sign board between windows					4 inches by 4 inches				218[23 1724	_	
						•				00		
							_	<u> </u>				
					$\vdash$					<del> </del>		
Client Sample #'s	First floor o	office	door/5:	kterior Sign B	oard -		Tota	l # of Sa	mple	s: 2 ()		_
Relinguished (Client	1/1-1	7/ /	Miku		<u> </u>	0/23		Time:		0840	·	
Received (Lab):	- CLI	$I^{-'}$	UP5.	Date:		1 1	2.3	Time:		929		
	Some	مرالمان	<u> </u>	rew fran	<u></u>	/ /		· · · · · · · · · · · · · · · · · · ·		. <u>I</u>		
	JUNIO	WN VI	$\sim \wedge_{\Lambda}$	(AND 12 AND)	L	1815	2	10:00	)an			

Customatic Command Teacher CCC Rt 6/12/2012

1) fr 1/20/23

OrderID: 062302993 collected for municipal client (Town of Bowdolnham, ME) please cc all data and correspondence to satkin@bartonandloguidice.com

Page 1 of \_\_\_\_ pages

20201556

THSLARLE IS A 10: 00

Completed Dr. agent | Land (Pt ) COC - 805- 0/12/2012



### EMSL Analytical, Inc.

528 Mineola Avenue, Carle Place, NY 11514

Phone/Fax: (516) 997-7251 / (516) 997-7528

http://www.EMSL.com carleplacelab@emsl.com

> (860) 633-8770 Phone: Fax: (860) 633-5971

Attn: Patrick McKay **Barton & Loguidice** Received: 2/15/2023 10:00 AM 443 Electronics Parkway Collected: 2/8/2023 Liverpool, NY 13088

Project: 4583.001.001

### Test Report: Lead in Paint Chips by Flame AAS (SW 846 3050B/7000B)\*

Client Sample Description	n Lab ID	Collected	Analyzed	Area	Total Weight	Weight	Lead <b>Concentration</b>
First Floor Office Door	062302993-0001	2/8/2023	2/20/2023	16 in²	9.3231 g	0.2645 g	11 mg/cm <sup>2</sup>
	Site: Recycling E	Barn first flo	or office near bo	oiler			
Exterior Sign Board	062302993-0002	2/8/2023	2/20/2023	16 in²	2.5347 g	0.2638 g	<0.0020 mg/cm <sup>2</sup>
	Site: Recycling E	Barn exterio	sign board bet	ween windows			

James Han, Chemistry Laboratory Manager or other approved signatory

EMSL Order:

CustomerID:

CustomerPO:

ProjectID:

062302993

4583.001.001

ANCH63

EMSL maintains liability limited to cost of analysis. Interpretation and use of test results are the responsibility of the client. This report relates only to the samples reported above, and may not be reproduced, except in full, without written approval by EMSL. EMSL bears no responsibility for sample collection activities or analytical method limitations. The report reflects the samples as received. Results are generated from the field sampling data (sampling volumes and areas, locations, etc.) provided by the client on the Chain of Custody. Samples are within quality control criteria and met method

specifications unless otherwise noted.

\* Analysis following Lead in Paint by EMSL SOP/Determination of Environmental Lead by FLAA. Reporting limit is 0.008% wt based on the minimum sample weight per our SOP. "<" (less than) result signifies the analyte was not detected at or above the reporting limit. Measurement of uncertainty is available upon request. Definitions of modifications are available upon request.

Samples analyzed by EMSL Analytical, Inc. Carle Place, NY AIHA LAP, LLC-ELLAP Accredited #102344, CT PH-0249, CA ELAP 2339



Tuesday, March 21, 2023

Attn: Mr. Scott Atkin Barton & Loguidice, LLC 41 Sequin Drive Glastonbury, CT 06033

Project ID: BOWDOINHAM RECYCLING BARN

SDG ID: GCN40277 Sample ID#s: CN40277

This laboratory is in compliance with the NELAC requirements of procedures used except where indicated.

This report contains results for the parameters tested, under the sampling conditions described on the Chain Of Custody, as received by the laboratory. This report is incomplete unless all pages indicated in the pagination at the bottom of the page are included.

All soils, solids and sludges are reported on a dry weight basis unless otherwise noted in the sample comments.

A scanned version of the COC form accompanies the analytical report and is an exact duplicate of the original.

Enclosed are revised Analysis Report pages. Please replace and discard the original pages. If you are the client above and have any questions concerning this testing, please do not hesitate to contact Phoenix Client Services at ext.200. The contents of this report cannot be discussed with anyone other than the client listed above without their written consent.

Sincerely yours,

Phyllis/Shiller

**Laboratory Director** 

NELAC - #NY11301 CT Lab Registration #PH-0618 MA Lab Registration #M-CT007 ME Lab Registration #CT-007 NH Lab Registration #213693-A,B NJ Lab Registration #CT-003 NY Lab Registration #11301 PA Lab Registration #68-03530 RI Lab Registration #63 VT Lab Registration #VT11301



587 East Middle Turnpike, P.O.Box 370, Manchester, CT 06045 Tel. (860) 645-1102 Fax (860) 645-0823



# **SDG Comments**

March 21, 2023

SDG I.D.: GCN40277

Version 2:

Maine Residential criteria was added and analyses were re-evaluated.

Version 3:

TPH RLs were lowered.

8260 analyses were re-evaluated to meet criteria with the exception of the compound below.

1,2-Dibromo-3-chloropropane criteria could not be achieved.



587 East Middle Turnpike, P.O.Box 370, Manchester, CT 06045 Tel. (860) 645-1102 Fax (860) 645-0823

# Sample Id Cross Reference

March 21, 2023

SDG I.D.: GCN40277

Project ID: BOWDOINHAM RECYCLING BARN

Client Id	Lab Id	Matrix
MW-102 0-2`	CN40277	SOIL



587 East Middle Turnpike, P.O.Box 370, Manchester, CT 06045 Tel. (860) 645-1102 Fax (860) 645-0823

**Analysis Report** 

March 21, 2023

FOR: Attn: Mr. Scott Atkin

Barton & Loguidice, LLC

41 Sequin Drive

Glastonbury, CT 06033

**Sample Information Custody Information Date** <u>Time</u> Collected by: PΜ 02/08/23 14:15 Matrix: SOIL Received by: СР Location Code: **ANCHOR** 02/10/23 9:20

Rush Request: Standard Analyzed by: see "By" below

P.O.#: 4583.001.001

Laboratory Data SDG ID: GCN40277

Phoenix ID: CN40277

Project ID: BOWDOINHAM RECYCLING BARN

Client ID: MW-102 0-2`

Parameter	Result	RL/ PQL	Units	Dilution	Date/Time	Ву	Reference
Silver	0.51	0.36	mg/Kg	1	02/13/23	TH	SW6010D
Arsenic	9.47	0.73	mg/Kg	1	02/13/23	CPP	SW6010D
Barium	61.9	0.36	mg/Kg	1	02/13/23	CPP	SW6010D
Cadmium	0.98	0.36	mg/Kg	1	02/13/23	CPP	SW6010D
Chromium	36.4	0.36	mg/Kg	1	02/13/23	CPP	SW6010D
Mercury	< 0.03	0.03	mg/Kg	2	02/13/23	AL1	SW7471B
Lead	103	0.36	mg/Kg	_ 1	02/13/23	CPP	SW6010D
Selenium	< 1.5	1.5	mg/Kg	1	02/13/23	CPP	SW6010D
Percent Solid	81		%	·	02/10/23	AL	SW846-%Solid
Soil Extraction for Pesticide	Completed				02/10/23	C/Y	SW3545A
Field Extraction	Completed				02/08/23		SW5035A
Mercury Digestion	Completed				02/13/23	L/L	SW7471B
Extraction of ETPH	Completed				02/10/23	MO/U	SW3546
Soil Extraction for Herbicide	Completed				02/13/23	J/D	SW3546
Total Metals Digest	Completed				02/10/23	P/AG	SW3050B
Gasoline Range Hydro	carbons (0	C6-C10)					
GRO (C6-C10)	ND	7.4	mg/Kg	50	02/10/23	RM	SW8015D GRO
QA/QC Surrogates							
% 2,5-Dibromotoluene (FID)	121		%	50	02/10/23	RM	70 - 130 %
<b>Chlorinated Herbicides</b>	<u>s</u>						
2,4,5-T	ND	150	ug/Kg	10	02/14/23	JRB	SW8151A
2,4,5-TP (Silvex)	ND	150	ug/Kg	10	02/14/23	JRB	SW8151A
2,4-D	ND	300	ug/Kg	10	02/14/23	JRB	SW8151A
2,4-DB	ND	3000	ug/Kg	10	02/14/23	JRB	SW8151A
Dalapon	ND	150	ug/Kg	10	02/14/23	JRB	SW8151A

Project ID: BOWDOINHAM RECYCLING BARN Phoenix I.D.: CN40277

Client ID: MW-102 0-2`

Darameter	Result	RL/ PQL	Units	Dilution	Data/Tima	D.,	Deference
Parameter					Date/Time	Ву	Reference
Dicamba	ND	150	ug/Kg	10	02/14/23	JRB	SW8151A
Dichloroprop	ND	300	ug/Kg	10	02/14/23	JRB	SW8151A
Dinoseb	ND	300	ug/Kg	10	02/14/23	JRB	SW8151A
QA/QC Surrogates	70		0/	40	00/4.4/00	IDD	00 450 0/
% DCAA	78		%	10	02/14/23	JRB	30 - 150 %
% DCAA (Confirmation)	92		%	10	02/14/23	JRB	30 - 150 %
<u>Pesticides</u>							
4,4' -DDD	ND	8.2	ug/Kg	2	02/14/23	AW	SW8081B
4,4' -DDE	ND	8.2	ug/Kg	2	02/14/23	AW	SW8081B
4,4' -DDT	ND	8.2	ug/Kg	2	02/14/23	AW	SW8081B
a-BHC	ND	8.2	ug/Kg	2	02/14/23	AW	SW8081B
Alachlor	ND	8.2	ug/Kg	2	02/14/23	AW	SW8081B
Aldrin	ND	4.1	ug/Kg	2	02/14/23	AW	SW8081B
b-BHC	ND	8.2	ug/Kg	2	02/14/23	AW	SW8081B
Chlordane	ND	41	ug/Kg	2	02/14/23	AW	SW8081B
d-BHC	ND	8.2	ug/Kg	2	02/14/23	AW	SW8081B
Dieldrin	ND	4.1	ug/Kg	2	02/14/23	AW	SW8081B
Endosulfan I	ND	8.2	ug/Kg	2	02/14/23	AW	SW8081B
Endosulfan II	ND	8.2	ug/Kg	2	02/14/23	AW	SW8081B
Endosulfan sulfate	ND	8.2	ug/Kg	2	02/14/23	AW	SW8081B
Endrin	ND	8.2	ug/Kg	2	02/14/23	AW	SW8081B
Endrin aldehyde	ND	8.2	ug/Kg	2	02/14/23	AW	SW8081B
Endrin ketone	ND	8.2	ug/Kg	2	02/14/23	AW	SW8081B
g-BHC	ND	1.6	ug/Kg	2	02/14/23	AW	SW8081B
Heptachlor	ND	8.2	ug/Kg	2	02/14/23	AW	SW8081B
Heptachlor epoxide	ND	8.2	ug/Kg	2	02/14/23	AW	SW8081B
Methoxychlor	ND	41	ug/Kg	2	02/14/23	AW	SW8081B
Toxaphene	ND	160	ug/Kg	2	02/14/23	AW	SW8081B
QA/QC Surrogates							
% DCBP	69		%	2	02/14/23	AW	30 - 150 %
% DCBP (Confirmation)	76		%	2	02/14/23	AW	30 - 150 %
% TCMX	60		%	2	02/14/23	AW	30 - 150 %
% TCMX (Confirmation)	77		%	2	02/14/23	AW	30 - 150 %
TBU DBO (C10 C29)							
TPH DRO (C10-C28)	NIC.	45		-	00/4/4/00	100	CW 040 0045
Diesel Range Organics (C10-C28)	ND	15	mg/Kg	5	02/14/23	JRB	SW-846 8015
QA/QC Surrogates	404		0/	-	00/4.4/00	IDD	50 450 0/
% COD (surr)	101		%	5	02/14/23	JRB	50 - 150 %
% Terphenyl (surr)	69		%	5	02/14/23	JRB	50 - 150 %
<u>Volatiles</u>							
1,1,1,2-Tetrachloroethane	ND	5.3	ug/Kg	1	02/10/23	JLI	SW8260C
1,1,1-Trichloroethane	ND	5.3	ug/Kg	1	02/10/23	JLI	SW8260C
1,1,2,2-Tetrachloroethane	ND	3.2	ug/Kg	1	02/10/23	JLI	SW8260C
1,1,2-Trichloroethane	ND	5.3	ug/Kg	1	02/10/23	JLI	SW8260C
1,1-Dichloroethane	ND	5.3	ug/Kg	1	02/10/23	JLI	SW8260C
1,1-Dichloroethene	ND	5.3	ug/Kg	1	02/10/23	JLI	SW8260C
1,1-Dichloropropene	ND	5.3	ug/Kg	1	02/10/23	JLI	SW8260C
1,2,3-Trichlorobenzene	ND	5.3	ug/Kg	1	02/10/23	JLI	SW8260C

Client ID: MW-102 0-2`

Parameter	Result	RL/ PQL	Units	Dilution	Date/Time	Ву	Reference
1,2,3-Trichloropropane	ND	0.18	ug/Kg	1	02/10/23	JLI	SW8260C
1,2,4-Trichlorobenzene	ND	5.3	ug/Kg	1	02/10/23	JLI	SW8260C
1,2,4-Trimethylbenzene	ND	5.3	ug/Kg	1	02/10/23	JLI	SW8260C
1,2-Dibromo-3-chloropropane	ND	0.2	ug/Kg	1	02/10/23	JLI	SW8260C
1,2-Dibromoethane	ND	0.53	ug/Kg	1	02/10/23	JLI	SW8260C
1,2-Dichlorobenzene	ND	5.3	ug/Kg	1	02/10/23	JLI	SW8260C
1,2-Dichloroethane	ND	5.3	ug/Kg	1	02/10/23	JLI	SW8260C
1,2-Dichloropropane	ND	5.3	ug/Kg	1	02/10/23	JLI	SW8260C
1,3,5-Trimethylbenzene	ND	5.3	ug/Kg	1	02/10/23	JLI	SW8260C
1,3-Dichlorobenzene	ND	5.3	ug/Kg	1	02/10/23	JLI	SW8260C
1,3-Dichloropropane	ND	5.3	ug/Kg	1	02/10/23	JLI	SW8260C
1,4-Dichlorobenzene	ND	5.3	ug/Kg	1	02/10/23	JLI	SW8260C
2,2-Dichloropropane	ND	5.3	ug/Kg	1	02/10/23	JLI	SW8260C
2-Chlorotoluene	ND	5.3	ug/Kg	1	02/10/23	JLI	SW8260C
2-Hexanone	ND	27	ug/Kg	1	02/10/23	JLI	SW8260C
2-Isopropyltoluene	ND	5.3	ug/Kg	1	02/10/23	JLI	SW8260C
4-Chlorotoluene	ND	5.3	ug/Kg	1	02/10/23	JLI	SW8260C
4-Methyl-2-pentanone	ND	27	ug/Kg	1	02/10/23	JLI	SW8260C
Acetone	ND	270	ug/Kg	1	02/10/23	JLI	SW8260C
Acrylonitrile	ND	5.3	ug/Kg	1	02/10/23	JLI	SW8260C
Benzene	ND	5.3	ug/Kg	1	02/10/23	JLI	SW8260C
Bromobenzene	ND	5.3	ug/Kg	1	02/10/23	JLI	SW8260C
Bromochloromethane	ND	5.3	ug/Kg	1	02/10/23	JLI	SW8260C
Bromodichloromethane	ND	5.3	ug/Kg	1	02/10/23	JLI	SW8260C
Bromoform	ND	5.3	ug/Kg	1	02/10/23	JLI	SW8260C
Bromomethane	ND	5.3	ug/Kg	1	02/10/23	JLI	SW8260C
Carbon Disulfide	ND	5.3	ug/Kg	1	02/10/23	JLI	SW8260C
Carbon tetrachloride	ND	5.3	ug/Kg	1	02/10/23	JLI	SW8260C
Chlorobenzene	ND	5.3	ug/Kg	1	02/10/23	JLI	SW8260C
Chloroethane	ND	5.3	ug/Kg	1	02/10/23	JLI	SW8260C
Chloroform	ND	5.3	ug/Kg	1	02/10/23	JLI	SW8260C
Chloromethane	ND	5.3	ug/Kg	1	02/10/23	JLI	SW8260C
cis-1,2-Dichloroethene	ND	5.3	ug/Kg	1	02/10/23	JLI	SW8260C
cis-1,3-Dichloropropene	ND	5.3	ug/Kg	1	02/10/23	JLI	SW8260C
Dibromochloromethane	ND	3.2	ug/Kg	1	02/10/23	JLI	SW8260C
Dibromomethane	ND	5.3	ug/Kg	1	02/10/23	JLI	SW8260C
Dichlorodifluoromethane	ND	5.3	ug/Kg	1	02/10/23	JLI	SW8260C
Ethylbenzene	ND	5.3	ug/Kg	1	02/10/23	JLI	SW8260C
Hexachlorobutadiene	ND	5.3	ug/Kg	1	02/10/23	JLI	SW8260C
Isopropylbenzene	ND	5.3	ug/Kg	1	02/10/23	JLI	SW8260C
m&p-Xylene	ND	5.3	ug/Kg	1	02/10/23	JLI	SW8260C
Methyl Ethyl Ketone	ND	32	ug/Kg	1	02/10/23	JLI	SW8260C
Methyl t-butyl ether (MTBE)	ND	11	ug/Kg	1	02/10/23	JLI	SW8260C
Methylene chloride	ND	11	ug/Kg	1	02/10/23	JLI	SW8260C
Naphthalene	ND	5.3	ug/Kg	1	02/10/23	JLI	SW8260C
n-Butylbenzene	ND	5.3	ug/Kg	1	02/10/23	JLI	SW8260C
n-Propylbenzene	ND	5.3	ug/Kg	1	02/10/23	JLI	SW8260C
o-Xylene	ND	5.3	ug/Kg	1	02/10/23	JLI	SW8260C
p-Isopropyltoluene	ND	5.3	ug/Kg	1	02/10/23	JLI	SW8260C
p isopropynoidono		0.0	3 <del>9</del> , 19	•	<u> </u>	V-I	

Project ID: BOWDOINHAM RECYCLING BARN Phoenix I.D.: CN40277

Client ID: MW-102 0-2`

		RL/					
Parameter	Result	PQL	Units	Dilution	Date/Time	Ву	Reference
sec-Butylbenzene	ND	5.3	ug/Kg	1	02/10/23	JLI	SW8260C
Styrene	ND	5.3	ug/Kg	1	02/10/23	JLI	SW8260C
tert-Butylbenzene	ND	5.3	ug/Kg	1	02/10/23	JLI	SW8260C
Tetrachloroethene	ND	5.3	ug/Kg	1	02/10/23	JLI	SW8260C
Tetrahydrofuran (THF)	ND	11	ug/Kg	1	02/10/23	JLI	SW8260C
Toluene	ND	5.3	ug/Kg	1	02/10/23	JLI	SW8260C
Total Xylenes	ND	5.3	ug/Kg	1	02/10/23	JLI	SW8260C
trans-1,2-Dichloroethene	ND	5.3	ug/Kg	1	02/10/23	JLI	SW8260C
trans-1,3-Dichloropropene	ND	5.3	ug/Kg	1	02/10/23	JLI	SW8260C
trans-1,4-dichloro-2-butene	ND	0.34	ug/Kg	1	02/10/23	JLI	SW8260C
Trichloroethene	ND	5.3	ug/Kg	1	02/10/23	JLI	SW8260C
Trichlorofluoromethane	ND	5.3	ug/Kg	1	02/10/23	JLI	SW8260C
Trichlorotrifluoroethane	ND	11	ug/Kg	1	02/10/23	JLI	SW8260C
Vinyl chloride	ND	3.0	ug/Kg	1	02/10/23	JLI	SW8260C
QA/QC Surrogates							
% 1,2-dichlorobenzene-d4	97		%	1	02/10/23	JLI	70 - 130 %
% Bromofluorobenzene	111		%	1	02/10/23	JLI	70 - 130 %
% Dibromofluoromethane	90		%	1	02/10/23	JLI	70 - 130 %
% Toluene-d8	97		%	1	02/10/23	JLI	70 - 130 %

RL/PQL=Reporting/Practical Quantitation Level ND=Not Detected BRL=Below Reporting Level QA/QC Surrogates: Surrogates are compounds (preceeded with a %) added by the lab to determine analysis efficiency. Surrogate results(%) listed in the report are not "detected" compounds.

## **Comments:**

The GRO (C6-C10) is quantitated using an gasoline standard.

The TPH (C10-C28) is quantitated using an alkane standard.

All soils, solids and sludges are reported on a dry weight basis unless otherwise noted in the sample comments.

If you are the client above and have any questions concerning this testing, please do not hesitate to contact Phoenix Client Services at ext.200. The contents of this report cannot be discussed with anyone other than the client listed above without their written consent.

Phyllis Shiller, Laboratory Director

March 21, 2023

Reviewed and Released by: Phyllis Shiller, Laboratory Director



587 East Middle Turnpike, P.O.Box 370, Manchester, CT 06045 Tel. (860) 645-1102

# QA/QC Report

March 21, 2023

Comment:

# QA/QC Data

SDG I.D.: GCN40277

Sample Dup Dup LCS LCSD LCS MS MSD MS Rec RPD Blank RL Result Result RPD **RPD RPD** Limits Limits Parameter % % % % QA/QC Batch 663769 (mg/kg), QC Sample No: CN40269 2X (CN40277, CN40278, CN40279, CN40280, CN40281) 0.03 Mercury - Soil **BRL** < 0.03 < 0.03 NC 109 104 4.7 106 102 3.8 70 - 130 30 Comment: Additional Mercury criteria: LCS acceptance range for waters is 80-120% and for soils is 70-130%. MS acceptance range is 75-125%. QA/QC Batch 663857 (mg/kg), QC Sample No: CN40277 (CN40277, CN40278, CN40279, CN40280, CN40281) ICP Metals - Soil BRL 0.67 9.47 9.16 3.30 112 92.1 75 - 125 Arsenic 118 5.2 35 **Barium BRL** 0.33 61.9 68.8 10.6 123 122 8.0 87.8 75 - 125 35 **BRL** 0.33 0.98 NC 118 114 75 - 125 Cadmium 1.12 3.4 96.6 35 Chromium **BRL** 0.33 36.4 40.5 10.7 122 117 4.2 94.1 75 - 125 35 **BRL** 0.33 103 56.7 58.0 116 5.9 91.0 75 - 125 35 Lead 123 1.3 75 - 125 35 Selenium **BRL** <1.5 <1.7 NC 119 116 2.6 93.6 **BRL** 0.33 0.51 NC 91.6 75 - 125 35 Silver < 0.42 118 113 4.3

Additional Criteria: LCS acceptance range is 80-120% MS acceptance range 75-125%.

r = This parameter is outside laboratory RPD specified recovery limits.



587 East Middle Turnpike, P.O.Box 370, Manchester, CT 06045 Tel. (860) 645-1102

# QA/QC Report

March 21, 2023

4,4' -DDT

# QA/QC Data

SDG I.D.: GCN40277

Parameter	Blank	BIk RL	LCS %	LCSD %	LCS RPD	MS %	MSD %	MS RPD	% Rec Limits	% RPD Limits
QA/QC Batch 663810 (mg/Kg),	QC Sar	nple No: CN40271 (CN40277, C	N40278	3, CN40	279, CI	N40280	))			
TPH by GC (Extractable F	Produc	cts) - Soil								
Ext. Petroleum HC	ND	50	113	107	5.5	86	98	13.0	30 - 130	30
% COD (surr)	86	%	117	146	22.1	90	101	11.5	50 - 150	30
% Terphenyl (surr) Comment:	84	%	100	103	3.0	87	98	11.9	50 - 150	30
Additional surrogate criteria: LCS a normalized based on the alkane ca		ice range is 60-120% MS acceptanc	e range	50-150%	6. The E	TPH/DF	RO LCS F	nas bee	n	
QA/QC Batch 664181 (mg/Kg),	QC Sar	nple No: CN41578 (CN40281)								
TPH by GC (Extractable F	Produc	cts) - Soil								
Ext. Petroleum HC	ND	50	91	80	12.9	80			30 - 130	30
% COD (surr)	114	%	101	92	9.3	103			50 - 150	30
% Terphenyl (surr) Comment:	112	%	100	94	6.2	92			50 - 150	30
This batch consists of a Blank, LC	S, LCSD	and MS.								
QA/QC Batch 663962 (mg/Kg), CN40281 (50X)) Gasoline Range Hydrocal	rbons	(C6C10) - Soil	·		·	·				280 (50X) ,
GRO (C6-C10)	ND	5.0	87	85	2.3	83	84	1.2	70 - 130	30
% 2,5-Dibromotoluene (FID)	118	%	125	126	8.0	125	119	4.9	70 - 130	30
QA/QC Batch 664008 (ug/Kg), 0	QC Sam	ple No: CN40833 10X (CN4027	7, CN4	0278, C	N40279	9, CN40	0280, CI	N4028	1)	
Chlorinated Herbicides - S	<u>Soil</u>									
2,4,5-T	ND	130	54	52	3.8	63	61	3.2	40 - 140	30
2,4,5-TP (Silvex)	ND	130	58	55	5.3	66	63	4.7	40 - 140	30
2,4-D	ND	250	52	52	0.0	59	58	1.7	40 - 140	30
2,4-DB	ND	2500	50	50	0.0	58	57	1.7	40 - 140	30
Dalapon	ND	130	56	46	19.6	46	44	4.4	40 - 140	30
Dicamba	ND	130	67	56	17.9	70	66	5.9	40 - 140	30
Dichloroprop	ND	130	60	58	3.4	74	67	9.9	40 - 140	30
Dinoseb	ND	130	65	56	14.9	56	53	5.5	40 - 140	30
% DCAA (Surrogate Rec)	67	%	67	65	3.0	78	74	5.3	30 - 150	30
% DCAA (Surrogate Rec) (Confirm Comment:	73	%	81	78	3.8	93	85	9.0	30 - 150	30
Additional criteria: LCS acceptance QA/QC Batch 663822 (ug/Kg), (	_	s 40-140% MS acceptance range 3 uple No: CN39206 2X (CN40277			140279.	CN402	280, CN	40281	)	
Pesticides - Soil		, (3 /3-24)		,	.,			/		
4,4' -DDD	ND	1.7	96	78	20.7	74	61	19.3	40 - 140	30
4,4' -DDE	ND	1.7	98	73	29.2	71	58		40 - 140	30
.,. 555		• • •	, 0	. 0	_ /		50	_0.2		

20.0

65

1.7

6.3 40 - 140 30

# QA/QC Data

SDG I.D.: GCN40277

Parameter	Blank	BIk RL	LCS %	LCSD %	LCS RPD	MS %	MSD %	MS RPD	% Rec Limits	% RPD Limits	
a-BHC	ND	1.0	91	70	26.1	71	57	21.9	40 - 140	30	
Alachlor	ND	3.3	NA	NA	NC	NA	NA	NC	40 - 140	30	
Aldrin	ND	1.0	107	79	30.1	79	64	21.0	40 - 140	30	
b-BHC	ND	1.0	82	63	26.2	65	57	13.1	40 - 140	30	
Chlordane	ND	33	99	75	27.6	75	62	19.0	40 - 140	30	
d-BHC	ND	3.3	100	74	29.9	81	63	25.0	40 - 140	30	
Dieldrin	ND	1.0	98	73	29.2	72	59	19.8	40 - 140	30	
Endosulfan I	ND	3.3	95	75	23.5	66	54	20.0	40 - 140	30	
Endosulfan II	ND	3.3	99	85	15.2	77	65	16.9	40 - 140	30	
Endosulfan sulfate	ND	3.3	91	72	23.3	68	59	14.2	40 - 140	30	
Endrin	ND	3.3	106	79	29.2	79	65	19.4	40 - 140	30	
Endrin aldehyde	ND	3.3	88	72	20.0	64	56	13.3	40 - 140	30	
Endrin ketone	ND	3.3	93	74	22.8	76	64	17.1	40 - 140	30	
g-BHC	ND	1.0	98	72	30.6	74	60	20.9	40 - 140	30	r
Heptachlor	ND	3.3	94	70	29.3	70	57	20.5	40 - 140	30	
Heptachlor epoxide	ND	3.3	102	77	27.9	78	65	18.2	40 - 140	30	
Methoxychlor	ND	3.3	95	74	24.9	70	58	18.8	40 - 140	30	
Toxaphene	ND	130	NA	NA	NC	NA	NA	NC	40 - 140	30	
% DCBP	97	%	97	86	12.0	81	70	14.6	30 - 150	30	
% DCBP (Confirmation)	80	%	90	74	19.5	78	66	16.7	30 - 150	30	
% TCMX	71	%	79	65	19.4	66	55	18.2	30 - 150	30	
% TCMX (Confirmation)	70	%	78	60	26.1	72	61	16.5	30 - 150	30	
QA/QC Batch 663964 (ug/kg),	OC Samr	ole No: CN40073 (CN40277 CI	N40278	CN402	80 CN	40281)					
Volatiles - Soil (Low Leve		, io 110. 311 13373 (311 13277) 31	110270	, 0.1.02	.00, 011	10201)					
		F 0	0.2	00	г о				70 100	20	
1,1,1,2-Tetrachloroethane	ND	5.0	83	88	5.8				70 - 130	30	
1,1,1-Trichloroethane	ND	5.0	86	91 01	5.6				70 - 130	30	
1,1,2,2-Tetrachloroethane	ND	3.0 5.0	88	91	3.4 3.4				70 - 130	30	
1,1,2-Trichloroethane	ND		86 90	89 94					70 - 130 70 - 130	30	
1,1-Dichloroethane	ND	5.0 5.0	90 91		4.3				70 - 130	30	
1,1-Dichloroethene	ND		90	91	0.0 3.3				70 - 130	30	
1,1-Dichloropropene 1,2,3-Trichlorobenzene	ND ND	5.0 5.0	90 84	93 86	3.3 2.4				70 - 130	30 30	
1,2,3-Trichloropenzene	ND ND	5.0	88	91	3.4				70 - 130	30	
		5.0	84	91 87	3.5				70 - 130	30	
1,2,4-Trichlorobenzene	ND ND	1.0	88	92	3.3 4.4				70 - 130	30	
1,2,4-Trimethylbenzene 1,2-Dibromo-3-chloropropane	ND	5.0	83	86	3.6				70 - 130	30	
1,2-Dibromoethane	ND	5.0	88	93	5.5				70 - 130	30	
1,2-Dichlorobenzene	ND	5.0	89	93	4.4				70 - 130	30	
1,2-Dichloroethane	ND	5.0	85	93 89	4.4				70 - 130	30	
1,2-Dichloropropane	ND	5.0	86	91	5.6				70 - 130	30	
1,3,5-Trimethylbenzene	ND	1.0	90	94	4.3				70 - 130	30	
1,3-Dichlorobenzene	ND	5.0	87	91	4.5				70 - 130	30	
1,3-Dichloropropane	ND	5.0	89	93	4.4				70 - 130	30	
1,4-Dichlorobenzene	ND	5.0	87	90	3.4				70 - 130	30	
2,2-Dichloropropane	ND	5.0	66	70 70	5.9				70 - 130	30	
2-Chlorotoluene	ND	5.0	91	94	3.2						ı
			81						70 - 130	30	
2-Hexanone	ND ND	25 5.0	81 90	84 94	3.6 4.3				70 - 130	30	
2-Isopropyltoluene									70 - 130	30	
4-Chlorotoluene	ND	5.0	89	91 00	2.2				70 - 130	30	
4-Methyl-2-pentanone	ND	25	86 74	88 70	2.3				70 - 130 70 - 130	30	
Acetone	ND	10	76	79 04	3.9					30	
Acrylonitrile	ND	5.0	81	86	6.0				70 - 130	30	

Parameter	Blank	Blk RL	LCS %	LCSD %	LCS RPD	MS %	MSD %	MS RPD	% Rec Limits	% RPD Limits
Benzene	ND	1.0	88	93	5.5				70 - 130	30
Bromobenzene	ND	5.0	89	93	4.4				70 - 130	30
Bromochloromethane	ND	5.0	89	95	6.5				70 - 130	30
Bromodichloromethane	ND	5.0	82	86	4.8				70 - 130	30
Bromoform	ND	5.0	77	81	5.1				70 - 130	30
Bromomethane	ND	5.0	102	108	5.7				70 - 130	30
Carbon Disulfide	ND	5.0	81	81	0.0				70 - 130	30
Carbon tetrachloride	ND	5.0	77	83	7.5				70 - 130	30
Chlorobenzene	ND	5.0	88	92	4.4				70 - 130	30
Chloroethane	ND	5.0	104	110	5.6				70 - 130	30
Chloroform	ND	5.0	88	93	5.5				70 - 130	30
Chloromethane	ND	5.0	89	95	6.5				70 - 130	30
cis-1,2-Dichloroethene	ND	5.0	90	95	5.4				70 - 130	30
cis-1,3-Dichloropropene	ND	5.0	77	81	5.1				70 - 130	30
Dibromochloromethane	ND	3.0	83	88	5.8				70 - 130	30
Dibromomethane	ND	5.0	88	93	5.5				70 - 130	30
Dichlorodifluoromethane	ND	5.0	90	95	5.4				70 - 130	30
Ethylbenzene	ND	1.0	89	93	4.4				70 - 130	30
Hexachlorobutadiene	ND	5.0	85	90	5.7				70 - 130	30
Isopropylbenzene	ND	1.0	90	95	5.4				70 - 130	30
m&p-Xylene	ND	2.0	87	91	4.5				70 - 130	30
Methyl ethyl ketone	ND	5.0	86	90	4.5				70 - 130	30
Methyl t-butyl ether (MTBE)	ND	1.0	84	88	4.7				70 - 130	30
Methylene chloride	ND	5.0	81	79	2.5				70 - 130	30
Naphthalene	ND	5.0	89	91	2.2				70 - 130	30
n-Butylbenzene	ND	1.0	92	94	2.2				70 - 130	30
n-Propylbenzene	ND	1.0	90	93	3.3				70 - 130	30
o-Xylene	ND	2.0	86	90	4.5				70 - 130	30
p-Isopropyltoluene	ND	1.0	90	94	4.3				70 - 130	30
sec-Butylbenzene	ND	1.0	92	96	4.3				70 - 130	30
Styrene	ND	5.0	87	92	5.6				70 - 130	30
tert-Butylbenzene	ND	1.0	91	95	4.3				70 - 130	30
Tetrachloroethene	ND	5.0	86	88	2.3				70 - 130	30
Tetrahydrofuran (THF)	ND	5.0	85	87	2.3				70 - 130	30
Toluene	ND	1.0	88	92	4.4				70 - 130	30
trans-1,2-Dichloroethene	ND	5.0	92	96	4.3				70 - 130	30
trans-1,3-Dichloropropene	ND	5.0	73	77	5.3				70 - 130	30
trans-1,4-dichloro-2-butene	ND	5.0	68	72	5.7				70 - 130	30 г
Trichloroethene	ND	5.0	88	91	3.4				70 - 130	30
Trichlorofluoromethane	ND	5.0	102	107	4.8				70 - 130	30
Trichlorotrifluoroethane	ND	5.0	86	83	3.6				70 - 130	30
Vinyl chloride	ND	5.0	99	105	5.9				70 - 130	30
% 1,2-dichlorobenzene-d4	98	%	98	98	0.0				70 - 130	30
% Bromofluorobenzene	91	%	92	93	1.1				70 - 130	30
% Dibromofluoromethane	90	%	94	95	1.1				70 - 130	30
% Toluene-d8	97	%	96	96	0.0				70 - 130	30
Comment:										

The Low Level MS/MSD are not reported for this batch.

Additional 8260 criteria: 10% of LCS/LCSD compounds can be outside of acceptance criteria as long as recovery is 40-160%, 25-160% for Chloroethane-HL and Trichlorofluoromethane-HL.

# QA/QC Data

SDG I.D.: GCN40277

Parameter	Blank	Blk RL	LCS %	LCSD %	LCS RPD	MS %	MSD %	MS RPD	% Rec Limits	% RPD Limits	
QA/QC Batch 665501H (ug/kg), C	C Sar	mple No: CN40531 50X (CN402	31 (50)	<b>()</b> )							
Volatiles - Soil (High Level)		.,	(	7,							
% 1,2-dichlorobenzene-d4	101	%	100	100	0.0	100	99	1.0	70 - 130	30	
% Bromofluorobenzene	92	%	97	96	1.0	97	97	0.0	70 - 130	30	
% Dibromofluoromethane	98	%	97	100	3.0	97	95	2.1	70 - 130	30	
% Toluene-d8	95	%	95	97	2.1	97	96	1.0	70 - 130	30	
Comment:	70	76	,,	,,		,,	70	1.0	70 .00		
Additional 8260 criteria: 10% of LCS Chloroethane-HL and Trichlorofluoro			otance c	riteria as	long as	recover	y is 40-1	60%, 25	5-160% fc	or	
QA/QC Batch 663995 (ug/kg), QC	Sam	ple No: CN41010 (CN40279)									
Volatiles - Soil (Low Level)	,	,									
1,1,1,2-Tetrachloroethane	ND	5.0	92	88	4.4				70 - 130	30	
1,1,1-Trichloroethane	ND	5.0	100	93	7.3				70 - 130	30	
1,1,2,2-Tetrachloroethane	ND	3.0	95	92	3.2				70 - 130	30	
1,1,2-Trichloroethane	ND	5.0	92	90	2.2				70 - 130	30	
1,1-Dichloroethane	ND	5.0	102	107	4.8				70 - 130	30	
1,1-Dichloroethene	ND	5.0	116	107	8.1				70 - 130	30	
1,1-Dichloropropene	ND	5.0	99	92	7.3				70 - 130	30	
1,2,3-Trichlorobenzene	ND	5.0	85	82	3.6				70 - 130	30	
1,2,3-Trichloropropane	ND	5.0	98	96	2.1				70 - 130	30	
1,2,4-Trichlorobenzene	ND	5.0	85	79	7.3				70 - 130	30	
1,2,4-Trimethylbenzene	ND	1.0	96	90	6.5				70 - 130	30	
1,2-Dibromo-3-chloropropane	ND	5.0	86	85	1.2				70 - 130	30	
1,2-Dibromoethane	ND	5.0	94	91	3.2				70 - 130	30	
1,2-Dichlorobenzene	ND	5.0	96	91	5.3				70 - 130	30	
1,2-Dichloroethane	ND	5.0	100	96	4.1				70 - 130	30	
1,2-Dichloropropane	ND	5.0	93	90	3.3				70 - 130	30	
1,3,5-Trimethylbenzene	ND	1.0	99	93	6.3				70 - 130	30	
1,3-Dichlorobenzene	ND	5.0	93	88	5.5				70 - 130	30	
1,3-Dichloropropane	ND	5.0	96	93	3.2				70 - 130	30	
1,4-Dichlorobenzene	ND	5.0	93	88	5.5				70 - 130	30	
2,2-Dichloropropane	ND	5.0	68	67	1.5				70 - 130	30	ı
2-Chlorotoluene	ND	5.0	98	92	6.3				70 - 130	30	
2-Hexanone	ND	25	85	83	2.4				70 - 130	30	
2-Isopropyltoluene	ND	5.0	99	93	6.3				70 - 130	30	
4-Chlorotoluene	ND	5.0	94	88	6.6				70 - 130	30	
4-Methyl-2-pentanone	ND	25	93	91	2.2				70 - 130	30	
Acetone	ND	10	102	105	2.9				70 - 130	30	
Acrylonitrile	ND	5.0	86	94	8.9				70 - 130	30	
Benzene	ND	1.0	96	90	6.5				70 - 130	30	
Bromobenzene	ND	5.0	95	91	4.3				70 - 130	30	
Bromochloromethane	ND	5.0	98	94	4.2				70 - 130	30	
Bromodichloromethane	ND	5.0	93	91	2.2				70 - 130	30	
Bromoform	ND	5.0	86	84	2.4				70 - 130	30	
Bromomethane	ND	5.0	143	132	8.0				70 - 130	30	1
Carbon Disulfide	ND	5.0	103	94	9.1				70 - 130	30	
Carbon tetrachloride	ND	5.0	88	83	5.8				70 - 130	30	
Chlorobenzene	ND	5.0	96	91	5.3				70 - 130	30	
Chloroethane	ND	5.0	145	135	7.1				70 - 130	30	I
Chloroform	ND	5.0	102	95	7.1				70 - 130	30	
Chloromethane	ND	5.0	94	86	8.9				70 - 130	30	
cis-1,2-Dichloroethene	ND	5.0	98	92	6.3				70 - 130	30	

# QA/QC Data

% % Blk LCS **LCSD** LCS MSD **RPD** MS MS Rec Blank RL **RPD** % % RPD Limits Limits % % Parameter cis-1,3-Dichloropropene ND 5.0 83 80 3.7 70 - 130 30 Dibromochloromethane ND 3.0 91 89 2.2 70 - 130 30 Dibromomethane ND 5.0 99 95 4.1 70 - 130 30 Dichlorodifluoromethane ND 5.0 93 84 10.2 70 - 130 30 Ethylbenzene ND 1.0 96 92 4.3 70 - 130 30 Hexachlorobutadiene ND 5.0 91 85 70 - 130 30 6.8 Isopropylbenzene ND 1.0 98 92 70 - 130 30 6.3 96 91 ND 2.0 m&p-Xylene 5.3 70 - 130 30 Methyl ethyl ketone ND 97 90 70 - 130 5.0 7.5 30 Methyl t-butyl ether (MTBE) ND 1.0 106 102 3.8 70 - 130 30 Methylene chloride ND 5.0 102 96 6.1 70 - 130 30 ND 5.0 90 Naphthalene 92 2.2 70 - 130 30 n-Butylbenzene ND 1.0 99 92 7.3 70 - 130 30 n-Propylbenzene ND 1.0 97 91 6.4 70 - 130 30 o-Xylene ND 2.0 93 88 5.5 70 - 130 30 p-Isopropyltoluene ND 1.0 98 91 7.4 70 - 130 30 ND 95 sec-Butylbenzene 1.0 101 6.1 70 - 130 30 ND 5.0 96 91 5.3 Styrene 70 - 130 30 ND 1.0 100 94 tert-Butylbenzene 6.2 70 - 130 30 Tetrachloroethene ND 5.0 91 85 6.8 70 - 130 30 Tetrahydrofuran (THF) ND 5.0 89 86 3.4 70 - 130 30 Toluene ND 1.0 96 91 5.3 70 - 130 30 ND 5.0 trans-1,2-Dichloroethene 114 105 8.2 70 - 130 30 trans-1,3-Dichloropropene ND 5.0 81 78 3.8 70 - 130 30 trans-1,4-dichloro-2-butene ND 5.0 72 70 2.8 70 - 130 30 ND 96 90 Trichloroethene 5.0 6.5 70 - 130 30 Trichlorofluoromethane ND 5.0 138 127 8.3 70 - 130 30 Trichlorotrifluoroethane ND 5.0 107 97 9.8 70 - 130 30 ND 5.0 9.9 Vinyl chloride 117 106 70 - 130 30 % 1,2-dichlorobenzene-d4 98 % 98 98 0.0 70 - 130 30 % Bromofluorobenzene 91 % 94 94 0.0 70 - 130 30 89 % 92 % Dibromofluoromethane 91 1.1 70 - 130 30 % Toluene-d8 97 % 97 97 0.0 70 - 130 30 Comment:

The Low Level MS/MSD are not reported for this batch.

Additional 8260 criteria: 10% of LCS/LCSD compounds can be outside of acceptance criteria as long as recovery is 40-160%, 25-160% for Chloroethane-HL and Trichlorofluoromethane-HL.

If there are any questions regarding this data, please call Phoenix Client Services at extension 200.

RPD - Relative Percent Difference

LCS - Laboratory Control Sample

LCSD - Laboratory Control Sample Duplicate

MS - Matrix Spike

MS Dup - Matrix Spike Duplicate

NC - No Criteria

Intf - Interference

Phyllis/Shiller, Laboratory Director

SDG I.D.: GCN40277

March 21, 2023

I = This parameter is outside laboratory LCS/LCSD specified recovery limits.

r = This parameter is outside laboratory RPD specified recovery limits.

Tuesday, March 21, 2023

# **Sample Criteria Exceedances Report**

Criteria: ME: RAGCOMM, RAGLEACHGW, RAGRES

State: ME

GCN40277 - ANCHOR

SampNo	Acode	Phoenix Analyte	Criteria	Result	RL	Criteria	RL Criteria	Analysis Units
CN40277	\$8260MAR	1,2-Dibromo-3-chloropropane	ME / RAG Soil / Leaching to GW	ND	0.2	0.079	0.079	ug/Kg
CN40277	AS-SM	Arsenic	ME / RAG Soil / Leaching to GW	9.47	0.73	0.83	0.83	mg/Kg
CN40277	AS-SM	Arsenic	ME / RAG Soil / Resident	9.47	0.73	9.3	9.3	mg/Kg
CN40278	\$8260MAR	1,2-Dibromo-3-chloropropane	ME / RAG Soil / Leaching to GW	ND	0.2	0.079	0.079	ug/Kg
CN40278	AS-SM	Arsenic	ME / RAG Soil / Leaching to GW	14.1	0.71	0.83	0.83	mg/Kg
CN40278	AS-SM	Arsenic	ME / RAG Soil / Resident	14.1	0.71	9.3	9.3	mg/Kg
CN40279	\$8260MAR	1,2-Dibromo-3-chloropropane	ME / RAG Soil / Leaching to GW	ND	0.2	0.079	0.079	ug/Kg
CN40279	AS-SM	Arsenic	ME / RAG Soil / Leaching to GW	13.0	0.90	0.83	0.83	mg/Kg
CN40279	AS-SM	Arsenic	ME / RAG Soil / Resident	13.0	0.90	9.3	9.3	mg/Kg
CN40280	\$8260MAR	1,2-Dibromo-3-chloropropane	ME / RAG Soil / Leaching to GW	ND	0.2	0.079	0.079	ug/Kg
CN40280	AS-SM	Arsenic	ME / RAG Soil / Leaching to GW	10.8	0.83	0.83	0.83	mg/Kg
CN40280	AS-SM	Arsenic	ME / RAG Soil / Resident	10.8	0.83	9.3	9.3	mg/Kg
CN40281	\$8260MAR	1,2-Dibromo-3-chloropropane	ME / RAG Soil / Leaching to GW	ND	0.14	0.079	0.079	ug/Kg
CN40281	AS-SM	Arsenic	ME / RAG Soil / Commercial	51.4	0.83	41	41	mg/Kg
CN40281	AS-SM	Arsenic	ME / RAG Soil / Leaching to GW	51.4	0.83	0.83	0.83	mg/Kg
CN40281	AS-SM	Arsenic	ME / RAG Soil / Resident	51.4	0.83	9.3	9.3	mg/Kg
CN40281	PB-SM	Lead	ME / RAG Soil / Commercial	1350	41	440	440	mg/Kg
CN40281	PB-SM	Lead	ME / RAG Soil / Leaching to GW	1350	41	250	250	mg/Kg
CN40281	PB-SM	Lead	ME / RAG Soil / Resident	1350	41	140	140	mg/Kg

Phoenix Laboratories does not assume responsibility for the data contained in this exceedance report. It is provided as an additional tool to identify requested criteria exceedences. All efforts are made to ensure the accuracy of the data (obtained from appropriate agencies). A lack of exceedence information does not necessarily suggest conformance to the criteria. It is ultimately the site professional's responsibility to determine appropriate compliance.



# REASONABLE CONFIDENCE PROTOCOL LABORATORY ANALYSIS QA/QC CERTIFICATION FORM

Laboratory Name: Phoenix Environmental Labs, Inc. Client: Barton & Loguidice, LLC

Project Location: BOWDOINHAM RECYCLING BARN Project Number:

Laboratory Sample ID(s): CN40277-CN40281 Sampling Date(s): 2/8/2023, 2/9/2023

List RCP Methods Used (e.g., 8260, 8270, et cetera) 6010, 7470/7471, 8081, 8151, 8260

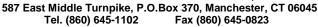
1	For each analytical method referenced in this laboratory report package, were all specified QA/QC performance criteria followed, including the requirement to explain any criteria falling outside of acceptable guidelines, as specified in the CT DEP method-specific Reasonable Confidence Protocol documents?	✓ Yes □ No
1A	Were the method specified preservation and holding time requirements met?	✓ Yes □ No
1B	<u>VPH and EPH methods only:</u> Was the VPH or EPH method conducted without significant modifications (see section 11.3 of respective RCP methods)	☐ Yes ☐ No ✓ NA
2	Were all samples received by the laboratory in a condition consistent with that described on the associated Chain-of-Custody document(s)?	✓ Yes □ No
3	Were samples received at an appropriate temperature (< 6 Degrees C)?	✓ Yes □ No □ NA
4	Were all QA/QC performance criteria specified in the Reasonable Confidence Protocol documents acheived? See Sections: ICP Narration, PEST Narration, VOA Narration.	☐ Yes 🗹 No
5	a) Were reporting limits specified or referenced on the chain-of-custody?	✓ Yes □ No
	b) Were these reporting limits met?	✓ Yes □ No
6	For each analytical method referenced in this laboratory report package, were results reported for all constituents identified in the method-specific analyte lists presented in the Reasonable Confidence Protocol documents?	☐ Yes 🗹 No
7	Are project-specific matrix spikes and laboratory duplicates included in the data set?	✓ Yes □ No

Notes: For all questions to which the response was "No" (with the exception of question #7), additional information must be provided in an attached narrative. If the answer to question #1, #1A or 1B is "No", the data package does not meet the requirements for "Reasonable Confidence". This form may not be altered and all questions must be answered.

I, the undersigned, attest under the pains and penalties of perjury that, to the best of my knowledge and belief and based upon my personal inquiry of those responsible for providing the information contained in this analytical report, such information is accurate and complete.
Authorized Signature: Roshui Waket Position: Project Manager
Printed Name: Rashmi Makol Date: Tuesday, March 21, 2023
Name of Laboratory Phoenix Environmental Labs, Inc.

This certification form is to be used for RCP methods only.







# **RCP Certification Report**

March 21, 2023 SDG I.D.: GCN40277

#### **SDG Comments**

Metals Analysis:

The client requested a shorter list of elements than the 6010 RCP list. Only the RCRA 8 Metals are reported as requested on the chain of custody.

Version 2

Maine Residential criteria was added and analyses were re-evaluated.

Version 3:

TPH RLs were lowered.

8260 analyses were re-evaluated to meet criteria with the exception of the compound below.

1,2-Dibromo-3-chloropropane criteria could not be achieved.

#### ETPH Narration

Were all QA/QC performance criteria specified in the Reasonable Confidence Protocol documents achieved? Yes.

#### Instrument:

#### AU-FID1 02/14/23-1

Jeff Bucko, Chemist 02/14/23

CN40280 (5X)

The initial calibration (ET\_213AI) RSD for the compound list was less than 30% except for the following compounds: None. As per section 7.2.3, a discrimination check standard was run (214A003\_1) and contained the following outliers: None. The continuing calibration %D for the compound list was less than 30% except for the following compounds:None.

#### AU-FID84 02/13/23-1

Jeff Bucko, Chemist 02/13/23

CN40277 (5X)

The initial calibration (ET\_126AI) RSD for the compound list was less than 30% except for the following compounds: None. As per section 7.2.3, a discrimination check standard was run (213A005\_1) and contained the following outliers: None. The continuing calibration %D for the compound list was less than 30% except for the following compounds:None.

#### AU-XL1 02/15/23-1

Jeff Bucko, Chemist 02/15/23

CN40281 (1X)

The initial calibration (ETPHN15I) RSD for the compound list was less than 30% except for the following compounds: None. As per section 7.2.3, a discrimination check standard was run (215A004\_1) and contained the following outliers: None. The continuing calibration %D for the compound list was less than 30% except for the following compounds:None.

#### AU-XL2 02/13/23-1

Jeff Bucko, Chemist 02/13/23

CN40278 (1X), CN40279 (1X)

The initial calibration (ETPH116I) RSD for the compound list was less than 30% except for the following compounds: None. As per section 7.2.3, a discrimination check standard was run (213A003) and contained the following outliers: None. The continuing calibration %D for the compound list was less than 30% except for the following compounds:None.

#### QC (Batch Specific):

#### Batch 663810 (CN40271)

CN40277, CN40278, CN40279, CN40280

All LCS recoveries were within 60 - 120 with the following exceptions: None.

All LCSD recoveries were within 60 - 120 with the following exceptions: None.

All LCS/LCSD RPDs were less than 30% with the following exceptions: None.

Additional surrogate criteria: LCS acceptance range is 60-120% MS acceptance range 50-150%. The ETPH/DRO LCS has been



587 East Middle Turnpike, P.O.Box 370, Manchester, CT 06045 Tel. (860) 645-1102 Fax (860) 645-0823



# **RCP Certification Report**

March 21, 2023 SDG I.D.: GCN40277

#### **ETPH Narration**

normalized based on the alkane calibration.

#### Batch 664181 (CN41578)

CN40281

All LCS recoveries were within 60 - 120 with the following exceptions: None.

All LCSD recoveries were within 60 - 120 with the following exceptions: None.

All LCS/LCSD RPDs were less than 30% with the following exceptions: None.

This batch consists of a Blank, LCS, LCSD and MS.

Additional surrogate criteria: LCS acceptance range is 60-120% MS acceptance range 50-150%. The ETPH/DRO LCS has been normalized based on the alkane calibration.

#### **GRO Narration**

Were all QA/QC performance criteria specified in the Reasonable Confidence Protocol documents achieved? Yes.

#### Instrument:

#### PIDFID 02/10/23-1

Raman Makol, Chemist 02/10/23

CN40277 (50X), CN40278 (50X), CN40279 (50X), CN40280 (50X), CN40281 (50X)

The initial calibration (PIDFID/GRO\_012323): RSD for the compound list was less than 20% except for the following compounds: None.

#### QC (Batch Specific):

#### Batch 663962 (CN38318)

CN40277(50X), CN40278(50X), CN40279(50X), CN40280(50X), CN40281(50X)

All LCS recoveries were within 70 - 130 with the following exceptions: None.

All LCSD recoveries were within 70 - 130 with the following exceptions: None.

All LCS/LCSD RPDs were less than 30% with the following exceptions: None.

#### Herbicide Narration

Were all QA/QC performance criteria specified in the Reasonable Confidence Protocol documents achieved? Yes.

#### Instrument:

#### AU-ECD12 02/14/23-1

Jeff Bucko, Chemist 02/14/23

CN40277 (10X), CN40278 (10X), CN40279 (10X), CN40280 (10X), CN40281 (10X)

The initial calibration (HRB208AI) RSD for the compound list was less than 20% except for the following compounds: None.

The initial calibration (HRB208BI) RSD for the compound list was less than 20% except for the following compounds: None.

The continuing calibration %D for the compound list was less than 15% except for the following compounds: None.

#### QC (Batch Specific):

#### Batch 664008 (CN40833)

CN40277, CN40278, CN40279, CN40280, CN40281

All LCS recoveries were within 40 - 140 with the following exceptions: None.

All LCSD recoveries were within 40 - 140 with the following exceptions: None.



587 East Middle Turnpike, P.O.Box 370, Manchester, CT 06045 Tel. (860) 645-1102 Fax (860) 645-0823



# **RCP Certification Report**

March 21, 2023 SDG I.D.: GCN40277

#### Herbicide Narration

All LCS/LCSD RPDs were less than 30% with the following exceptions: None. Additional criteria: LCS acceptance range is 40-140% MS acceptance range 30-150%.

## **Mercury Narration**

Were all QA/QC performance criteria specified in the analytical method achieved? Yes.

#### Instrument:

#### MERLIN 02/13/23 17:48 Alexander Latka, Chemist 02/13/23

CN40277, CN40278, CN40279, CN40280, CN40281

The method preparation blank, ICB, and CCBs contain all of the acids and reagents as the samples.

The initial calibration met all criteria including a standard run at or below the reporting level.

All calibration verification standards (ICV, CCV) met criteria.

All calibration blank verification standards (ICB, CCB) met criteria.

The matrix spike sample is used to identify spectral interference for each batch of samples, if within 85-115%, no interference is observed and no further action is taken.

The following Initial Calibration Verification (ICV) compounds did not meet criteria: None.

The following Continuing Calibration Verification (CCV) compounds did not meet criteria: None.

#### QC (Batch Specific):

#### Batch 663769 (CN40269)

CN40277, CN40278, CN40279, CN40280, CN40281

All LCS recoveries were within 70 - 130 with the following exceptions: None.

All LCSD recoveries were within 70 - 130 with the following exceptions: None.

All LCS/LCSD RPDs were less than 30% with the following exceptions: None.

Additional Mercury criteria: LCS acceptance range for waters is 80-120% and for soils is 70-130%. MS acceptance range is 75-125%.

#### ICP Metals Narration

Were all QA/QC performance criteria specified in the analytical method achieved? No.

QC Batch 663857 (Samples: CN40277, CN40278, CN40279, CN40280, CN40281): ----

The Sample/Duplicate RPD exceeds the method criteria for one or more analytes, therefore there may be variability in the reported result. (Lead)

#### Instrument:

ARCOS-2 02/13/23 10:29 Cindy Pearce, Tina Hall, Chemist 02/13/23

CN40277, CN40278, CN40279, CN40280, CN40281

The linear range is defined daily by the calibration range.

The following Initial Calibration Verification (ICV) compounds did not meet criteria: None.

The following Continuing Calibration Verification (CCV) compounds did not meet criteria: None.

The following ICP Interference Check (ICSAB) compounds did not meet criteria: None.

#### ARCOS-2 02/15/23 09:17

Cindy Pearce, Tina Hall, Chemist 02/15/23

CN40281



587 East Middle Turnpike, P.O.Box 370, Manchester, CT 06045 Tel. (860) 645-1102 Fax (860) 645-0823



# **Certification Report**

March 21, 2023 SDG I.D.: GCN40277

## ICP Metals Narration

The linear range is defined daily by the calibration range.

The following Initial Calibration Verification (ICV) compounds did not meet criteria: None.

The following Continuing Calibration Verification (CCV) compounds did not meet criteria: None.

The following ICP Interference Check (ICSAB) compounds did not meet criteria: None.

#### QC (Site Specific):

#### Batch 663857 (CN40277)

CN40277, CN40278, CN40279, CN40280, CN40281

All LCS recoveries were within 75 - 125 with the following exceptions: None.

All LCSD recoveries were within 75 - 125 with the following exceptions: None.

All LCS/LCSD RPDs were less than 35% with the following exceptions: None.

All MS recoveries were within 75 - 125 with the following exceptions: None.

Additional Criteria: LCS acceptance range is 80-120% MS acceptance range 75-125%.

#### **PEST Narration**

Were all QA/QC performance criteria specified in the Reasonable Confidence Protocol documents achieved? No.

QC Batch 663822 (Samples: CN40277, CN40278, CN40279, CN40280, CN40281): ----

The LCS/LCSD RPD exceeds the method criteria for one or more analytes, but these analytes were not reported in the sample(s) so no variability is suspected. (g-BHC)

#### Instrument:

#### AU-ECD35 02/13/23-1

Adam Werner, Chemist 02/13/23

CN40278 (2X)

The initial calibration (PS0210Al) RSD for the compound list was less than 20% except for the following compounds: None.

The initial calibration (PS0210BI) RSD for the compound list was less than 20% except for the following compounds: None.

The Endrin and DDT breakdown does not exceed 15% except for the following compounds: None.

The Endrin and DDT breakdown does not exceed the maximum of 20% except for the following compounds:None.

The continuing calibration %D for the compound list was less than 20% except for the following compounds:

Samples: CN40278

Preceding CC 213B031 - None.

Succeeding CC 213B044 - Endrin -27%L (20%), g-BHC 24%H (20%)

A low "1A" standard was run after the samples to demonstrate capability to detect any compounds outside of the CC acceptance criteria. All reported samples were ND for the affected compounds.

## AU-ECD6 02/13/23-1

Adam Werner, Chemist 02/13/23

CN40277 (2X), CN40279 (2X), CN40280 (2X), CN40281 (2X)

The initial calibration (PS0116AI) RSD for the compound list was less than 20% except for the following compounds: None.

The initial calibration (PS0116BI) RSD for the compound list was less than 20% except for the following compounds: None.

The Endrin and DDT breakdown does not exceed 15% except for the following compounds:None.

The Endrin and DDT breakdown does not exceed the maximum of 20% except for the following compounds: None.

The continuing calibration %D for the compound list was less than 20% except for the following compounds:

Samples: CN40277, CN40280

Preceding CC 213B047 - None.

Succeeding CC 213B061 - Endosulfan II 22%H (20%), Endrin aldehyde 29%H (20%), Endrin Ketone 22%H (20%)



587 East Middle Turnpike, P.O.Box 370, Manchester, CT 06045 Tel. (860) 645-1102 Fax (860) 645-0823



# **RCP Certification Report**

March 21, 2023 SDG I.D.: GCN40277

#### **PEST Narration**

#### QC (Batch Specific):

#### Batch 663822 (CN39206)

CN40277, CN40278, CN40279, CN40280, CN40281

All LCS recoveries were within 40 - 140 with the following exceptions: None.

All LCSD recoveries were within 40 - 140 with the following exceptions: None.

All LCS/LCSD RPDs were less than 30% with the following exceptions: g-BHC(30.6%)

#### **VOA Narration**

Were all QA/QC performance criteria specified in the Reasonable Confidence Protocol documents achieved? No.

QC Batch 663964 (Samples: CN40277, CN40278, CN40280, CN40281): -----

The LCS and/or the LCSD recovery is below the method criteria. All of the other QC is acceptable, therefore no significant bias is suspected. (2,2-Dichloropropane, trans-1,4-dichloro-2-butene)

QC Batch 663995 (Samples: CN40279): -----

One or more analytes is below the method criteria. A low bias for these analytes is possible. (2,2-Dichloropropane)

The LCS and/or the LCSD recovery is above the upper range for one or more analytes that were not reported in the sample(s), therefore no significant bias is suspected. (Bromomethane, Chloroethane, Trichlorofluoromethane)

## Instrument:

#### CHEM26 02/10/23-1

Jane Li, Chemist 02/10/23

CN40277 (1X), CN40278 (1X), CN40280 (1X), CN40281 (1X)

Initial Calibration Evaluation (CHEM26/VT-013123P):

99% of target compounds met criteria.

The following compounds had %RSDs >20%: Acetone 28% (20%)

The following compounds did not meet Table 4 recommended minimum response factors: Acetone 0.086 (0.1),

Tetrachloroethene 0.194 (0.2)

The following compounds did not meet the minimum response factor of 0.05: None.

Continuing Calibration Verification (CHEM26/0210\_02-VT-013123P):

Internal standard areas were within 50 to 200% of the initial calibration with the following exceptions: None.

99% of target compounds met criteria.

The following compounds did not meet % deviation criteria: 2,2-Dichloropropane 34%L (30%)

The following compounds did not meet maximum % deviations: None.

The following compounds did not meet Table 4 recommended minimum response factors: None.

## CHEM26 02/10/23-2

Jane Li, Chemist 02/10/23

CN40279 (1X)

Initial Calibration Evaluation (CHEM26/VT-013123P):

99% of target compounds met criteria.

The following compounds had %RSDs >20%: Acetone 28% (20%)

The following compounds did not meet Table 4 recommended minimum response factors: Acetone 0.086 (0.1),

Tetrachloroethene 0.194 (0.2)



587 East Middle Turnpike, P.O.Box 370, Manchester, CT 06045 Tel. (860) 645-1102 Fax (860) 645-0823



# **RCP Certification Report**

March 21, 2023 SDG I.D.: GCN40277

#### **VOA Narration**

The following compounds did not meet the minimum response factor of 0.05: None.

Continuing Calibration Verification (CHEM26/0210\_37-VT-013123P):

Internal standard areas were within 50 to 200% of the initial calibration with the following exceptions: None.

94% of target compounds met criteria.

The following compounds did not meet % deviation criteria: 2,2-Dichloropropane 33%L (30%), Bromomethane 38%H (30%),

Chloroethane 36%H (30%), trans-1,4-dichloro-2-butene 36%L (30%), Trichlorofluoromethane 35%H (30%)

The following compounds did not meet maximum % deviations: None.

The following compounds did not meet Table 4 recommended minimum response factors: None.

#### CHEM31 02/13/23-1

Jane Li, Chemist 02/13/23

CN40281 (50X)

Initial Calibration Evaluation (CHEM31/VT-L012523):

94% of target compounds met criteria.

The following compounds had %RSDs >20%: None.

The following compounds did not meet Table 4 recommended minimum response factors: None.

The following compounds did not meet the minimum response factor of 0.05: None.

Continuing Calibration Verification (CHEM31/0213\_02-VT-L012523):

Internal standard areas were within 50 to 200% of the initial calibration with the following exceptions: None.

99% of target compounds met criteria.

The following compounds did not meet % deviation criteria: None.

The following compounds did not meet maximum % deviations: None.

The following compounds did not meet Table 4 recommended minimum response factors: None.

#### QC (Batch Specific):

#### Batch 663964 (CN40073) CHEM26 2/10/2023-1

CN40277(1X), CN40278(1X), CN40280(1X), CN40281(1X)

All LCS recoveries were within 70 - 130 with the following exceptions: 2,2-Dichloropropane(66%), trans-1,4-dichloro-2-butene(68%)

All LCSD recoveries were within 70 - 130 with the following exceptions: None.

All LCS/LCSD RPDs were less than 30% with the following exceptions: None.

The Low Level MS/MSD are not reported for this batch.

Additional 8260 criteria: 10% of LCS/LCSD compounds can be outside of acceptance criteria as long as recovery is 40-160%, 25-160% for Chloroethane-HL and Trichlorofluoromethane-HL.

## Batch 663995 (CN41010) CHEM26 2/10/2023-2

CN40279(1X)

All LCS recoveries were within 70 - 130 with the following exceptions: 2,2-Dichloropropane(68%), Bromomethane(143%),

Chloroethane(145%), Trichlorofluoromethane(138%)

All LCSD recoveries were within 70 - 130 with the following exceptions: 2,2-Dichloropropane(67%), Bromomethane(132%), Chloroethane(135%)

All LCS/LCSD RPDs were less than 30% with the following exceptions: None.

The Low Level MS/MSD are not reported for this batch.

Additional 8260 criteria: 10% of LCS/LCSD compounds can be outside of acceptance criteria as long as recovery is 40-160%, 25-160% for Chloroethane-HL and Trichlorofluoromethane-HL.

#### Batch 665501H (CN40531) CHEM31 2/13/2023-1

CN40281(50X)



587 East Middle Turnpike, P.O.Box 370, Manchester, CT 06045 Tel. (860) 645-1102 Fax (860) 645-0823



# **RCP Certification Report**

March 21, 2023 SDG I.D.: GCN40277

#### **VOA Narration**

All LCS recoveries were within 70 - 130 with the following exceptions: None.

All LCSD recoveries were within 70 - 130 with the following exceptions: None.

All LCS/LCSD RPDs were less than 30% with the following exceptions: None.

Additional 8260 criteria: 10% of LCS/LCSD compounds can be outside of acceptance criteria as long as recovery is 40-160%, 25-160% for Chloroethane-HL and Trichlorofluoromethane-HL.

#### **Temperature Narration**

The samples were received at 2.1C with cooling initiated. (Note acceptance criteria for relevant matrices is above freezing up to 6°C)

				ວັ	ANN OF CU	CHAIN OF CUSTODY RECORD	ORD		Coolant: Temp	Cooler: Yes No I I I I I I I I I I I I I I I I I I
PHOENT STATES	<b>JE</b> IVIX 🚉 nental Laboratories	i, Inc.		587 East   Ema	Middle Tumpike, P. il: info@phoenixlab Client Service	587 East Middle Tumpike, P.O. Box 370, Manchester, CT 06040 Email: info@phoenixlabs.com Fax (860) 645-0823 Client Services (860) 645-8726	er, CT 06040 45-0823 <b>26</b>		Data Delivery:  ☐ Fax #  Email:	
Customer: Barton Address: 41 Seq	Barton & Loguidice, LLC 41 Sequin Drive				Project: Report to:	Bowdoinham Recycling Barn Scott Atkin, Barton & Loguidice, LLC	cling Barn n & Loguidice,	TIC	Project P.O:	4583.001.001
Glasto	Glastonbury, CT 06033				Invoice to: Phone #: Fax #:	AP, Barton & Loguidice, LLC (860) 633-8770 (860) 633-5971	uidice, LLC		Sid T	This section MUST be completed with Bottle Quantities.
Signature  Matrix Code:  DW=Drinking Water GW=Ground Water SW=Surface Water W  DW=Drinking Water GP=Solid Solid So	Client Sample - Information - Identification  The fam I formation - Identification  Continued Water SW-Surface Water Water Water Water Water Formation - Identification - Identificat	I - Identifica	ation Date: $2/3/2$	/9/23 Water	Analysis Request	1			(3) (3) (3) (3) (3) (4) (4) (4) (4) (4) (4) (4) (4) (4) (4	Hada Hada III
OIL=Oil B=Bulk L=Liquir PHOENIX USE ONLY	Customer Sample	Sample	Date	Time	040 to to 100	\$800,000 800,0		To A Tio	\$600   \$0   \$0   \$0   \$0   \$0   \$0   \$0	Pilot land
_	(-   0	Wallex		1415 12100	/ × -	×.		2 2		
40279 1P-	201-			1355				- A -		
2 50	/   1	>	2/9/23	1512	7	7		- ~ ->		
Relinguished by:	Accepted by:				Date; Ti	Time: RI $\bigcirc$ $\bigcirc$ $\bigcirc$ $\bigcirc$ Direction (Res	t Exposure C	CI RCP Cert  WW Protection	MA	Data Format  Excel PDF
						GW	<u>                                      </u>	SW Protection	☐ GW-2 ☐ GW-3	GIS/Key Couls
Comments, Special Requirements or Regulations: PLEASE HOLD SAMPLE FOR POSSIBLE FUTURE ADDITONAL ANALYSIS	rements or Regulatio	ns: RE			Turnaround:			GB Mobility Residential DEC 1/C DEC	S-1   S-2   S-3   MWRA eSMART	Data Package  Tier II Checklist  Full Data Package*  Phoenix Std Report  Other
					Other SURCHARGE APPLIES		where samp	State where samples were collected:	cted: ME	* SURCHARGE APPLIES



Monday, March 13, 2023

Attn: Mr. Scott Atkin Barton & Loguidice, LLC 41 Sequin Drive Glastonbury, CT 06033

Project ID: BOWDOINHAM RECYCLING BARN

**SDG ID:** GCN51493

Sample ID#s: CN51493 - CN51496

This laboratory is in compliance with the NELAC requirements of procedures used except where indicated.

This report contains results for the parameters tested, under the sampling conditions described on the Chain Of Custody, as received by the laboratory. This report is incomplete unless all pages indicated in the pagination at the bottom of the page are included.

A scanned version of the COC form accompanies the analytical report and is an exact duplicate of the original.

If you are the client above and have any questions concerning this testing, please do not hesitate to contact Phoenix Client Services at ext.200. The contents of this report cannot be discussed with anyone other than the client listed above without their written consent.

Sincerely yours,

Phyllis/Shiller

**Laboratory Director** 

NELAC - #NY11301 CT Lab Registration #PH-0618 MA Lab Registration #M-CT007 ME Lab Registration #CT-007 NH Lab Registration #213693-A,B NJ Lab Registration #CT-003 NY Lab Registration #11301 PA Lab Registration #68-03530 RI Lab Registration #63 VT Lab Registration #VT11301



587 East Middle Turnpike, P.O.Box 370, Manchester, CT 06045 Tel. (860) 645-1102 Fax (860) 645-0823



# **SDG Comments**

March 13, 2023

SDG I.D.: GCN51493

8260 Volatile Organics:

1,2,3-Trichloropropane doesn't meet Me GW criteria, this compound is analyzed by GC/FID to achieve this criteria.



587 East Middle Turnpike, P.O.Box 370, Manchester, CT 06045 Tel. (860) 645-1102 Fax (860) 645-0823

# Sample Id Cross Reference

March 13, 2023

SDG I.D.: GCN51493

Project ID: BOWDOINHAM RECYCLING BARN

Client Id	Lab Id	Matrix
PJM20230301-01	CN51493	GROUND WATER
PJM20230301-02	CN51494	GROUND WATER
PJM20230301-03	CN51495	GROUND WATER
PJM20230301-04	CN51496	GROUND WATER



587 East Middle Turnpike, P.O.Box 370, Manchester, CT 06045 Tel. (860) 645-1102 Fax (860) 645-0823

**Analysis Report** 

March 13, 2023

FOR: Attn: Mr. Scott Atkin

Barton & Loguidice, LLC

41 Sequin Drive

Glastonbury, CT 06033

**Sample Information Custody Information Date** <u>Time</u> **GROUND WATER** Collected by: PΜ 03/01/23 12:55 Matrix: Received by: Location Code: **ANCHOR** SR1 03/02/23 10:19

Rush Request: Standard Analyzed by: see "By" below

P.O.#: 4583.001.001

Laboratory Data SDG ID: GCN51493

Phoenix ID: CN51493

Project ID: BOWDOINHAM RECYCLING BARN

		RL/						
Parameter	Result	PQL	Units	Dilution	Date/Time	Ву	Reference	
Silver	< 0.001	0.001	mg/L	1	03/06/23	TH	SW6010D	
Arsenic	0.228	0.004	mg/L	1	03/06/23	TH	SW6010D	
Barium	1.70	0.002	mg/L	1	03/06/23	TH	SW6010D	
Cadmium	0.025	0.001	mg/L	1	03/06/23	TH	SW6010D	
Chromium	0.405	0.001	mg/L	1	03/06/23	TH	SW6010D	
Mercury	< 0.0002	0.0002	mg/L	1	03/03/23	PM	SW7470A	
Lead	0.211	0.001	mg/L	1	03/06/23	TH	SW6010D	
Selenium	< 0.010	0.010	mg/L	1	03/06/23	TH	SW6010D	
Mercury Digestion	Completed				03/03/23	W/W	SW7470A	
Total Metals Digestion	Completed				03/02/23	AG	SW3010A	
Extraction of TPH	Completed				03/02/23	X/K	SW3510C/SW3520C	
Gasoline Range Hydro	carbons							
GRO (C6-C10)	ND	0.050	mg/L	1	03/03/23	V	SW8015D	
QA/QC Surrogates								
% 2,5-Dibromotoluene (FID)	109		%	1	03/03/23	V	70 - 130 %	
TPH by GC (Extractabl	e Products	<u>s)</u>						
Aviation Fuel/Kerosene	ND	1.3	mg/L	1	03/03/23	PS	SW8015D DRO	
Fuel Oil #2/ Diesel Fuel	ND	1.3	mg/L	1	03/03/23	PS	SW8015D DRO	
Fuel Oil #4	ND	1.3	mg/L	1	03/03/23	PS	SW8015D DRO	
Fuel Oil #6	ND	1.3	mg/L	1	03/03/23	PS	SW8015D DRO	
Motor Oil	ND	1.3	mg/L	1	03/03/23	PS	SW8015D DRO	
Total TPH	1.7	1.3	mg/L	1	03/03/23	PS	SW8015D DRO	
Unidentified	ND	1.3	mg/L	1	03/03/23	PS	SW8015D DRO	
QA/QC Surrogates								
% Terphenyl (surr)	19		%	1	03/03/23	PS	50 - 150 %	3

Project ID: BOWDOINHAM RECYCLING BARN

Client ID: PJM20230301-01

Parameter	Result	RL/ PQL	Units	Dilution	Date/Time	Ву	Reference
<u>Volatiles</u>							
1,1,1,2-Tetrachloroethane	ND	1.0	ug/L	1	03/02/23	НМ	SW8260C
1,1,1-Trichloroethane	ND	1.0	ug/L	1	03/02/23	НМ	SW8260C
1,1,2,2-Tetrachloroethane	ND	0.50	ug/L	1	03/02/23	НМ	SW8260C
1,1,2-Trichloroethane	ND	0.62	ug/L	1	03/02/23	НМ	SW8260C
1,1-Dichloroethane	ND	1.0	ug/L	1	03/02/23	НМ	SW8260C
1,1-Dichloroethene	ND	1.0	ug/L	1	03/02/23	НМ	SW8260C
1,1-Dichloropropene	ND	1.0	ug/L	1	03/02/23	НМ	SW8260C
1,2,3-Trichlorobenzene	ND	1.0	ug/L	1	03/02/23	НМ	SW8260C
1,2,3-Trichloropropane	ND	0.2	ug/L	1	03/02/23	НМ	SW8260C
1,2,4-Trichlorobenzene	ND	1.0	ug/L	1	03/02/23	НМ	SW8260C
1,2,4-Trimethylbenzene	ND	1.0	ug/L	1	03/02/23	НМ	SW8260C
1,2-Dibromo-3-chloropropane	ND	0.4	ug/L	1	03/02/23	НМ	SW8260C
1,2-Dibromoethane	ND	0.2	ug/L	1	03/02/23	НМ	SW8260C
1,2-Dichlorobenzene	ND	1.0	ug/L	1	03/02/23	НМ	SW8260C
1,2-Dichloroethane	ND	0.60	ug/L	1	03/02/23	НМ	SW8260C
1,2-Dichloropropane	ND	1.0	ug/L	1	03/02/23	НМ	SW8260C
1,3,5-Trimethylbenzene	ND	1.0	ug/L	1	03/02/23	НМ	SW8260C
1,3-Dichlorobenzene	ND	1.0	ug/L	1	03/02/23	НМ	SW8260C
1,3-Dichloropropane	ND	1.0	ug/L	1	03/02/23	НМ	SW8260C
1,4-Dichlorobenzene	ND	1.0	ug/L	1	03/02/23	НМ	SW8260C
2,2-Dichloropropane	ND	1.0	ug/L	1	03/02/23	НМ	SW8260C
2-Chlorotoluene	ND	1.0	ug/L	1	03/02/23	НМ	SW8260C
2-Hexanone	ND	5.0	ug/L	1	03/02/23	НМ	SW8260C
2-Isopropyltoluene	ND	1.0	ug/L	1	03/02/23	НМ	SW8260C
4-Chlorotoluene	ND	1.0	ug/L	1	03/02/23	НМ	SW8260C
4-Methyl-2-pentanone	ND	5.0	ug/L	1	03/02/23	НМ	SW8260C
Acetone	ND	25	ug/L	1	03/02/23	НМ	SW8260C
Acrylonitrile	ND	0.60	ug/L	1	03/02/23	НМ	SW8260C
Benzene	ND	0.70	ug/L	1	03/02/23	НМ	SW8260C
Bromobenzene	ND	1.0	ug/L	1	03/02/23	НМ	SW8260C
Bromochloromethane	ND	1.0	ug/L	1	03/02/23	НМ	SW8260C
Bromodichloromethane	ND	0.50	ug/L	1	03/02/23	НМ	SW8260C
Bromoform	ND	1.0	ug/L	1	03/02/23	НМ	SW8260C
Bromomethane	ND	1.0	ug/L	1	03/02/23	НМ	SW8260C
Carbon Disulfide	ND	5.0	ug/L	1	03/02/23	НМ	SW8260C
Carbon tetrachloride	ND	1.0	ug/L	1	03/02/23	НМ	SW8260C
Chlorobenzene	ND	1.0	ug/L	1	03/02/23	НМ	SW8260C
Chloroethane	ND	1.0	ug/L	1	03/02/23	НМ	SW8260C
Chloroform	ND	1.0	ug/L	1	03/02/23	НМ	SW8260C
Chloromethane	ND	1.0	ug/L	1	03/02/23	НМ	SW8260C
cis-1,2-Dichloroethene	ND	1.0	ug/L	1	03/02/23	НМ	SW8260C
cis-1,3-Dichloropropene	ND	0.40	ug/L	1	03/02/23	НМ	SW8260C
Dibromochloromethane	ND	0.50	ug/L	1	03/02/23	НМ	SW8260C
Dibromomethane	ND	1.0	ug/L	1	03/02/23	НМ	SW8260C
Dichlorodifluoromethane	ND	1.0	ug/L	1	03/02/23	НМ	SW8260C
Ethylbenzene	ND	1.0	ug/L	1	03/02/23	НМ	SW8260C
Hexachlorobutadiene	ND	0.40	ug/L	1	03/02/23	НМ	SW8260C
Isopropylbenzene	ND	1.0	ug/L	1	03/02/23	НМ	SW8260C

Phoenix I.D.: CN51493

Project ID: BOWDOINHAM RECYCLING BARN

Client ID: PJM20230301-01

		RL/					
Parameter	Result	PQL	Units	Dilution	Date/Time	Ву	Reference
m&p-Xylene	ND	1.0	ug/L	1	03/02/23	НМ	SW8260C
Methyl ethyl ketone	ND	5.0	ug/L	1	03/02/23	HM	SW8260C
Methyl t-butyl ether (MTBE)	ND	1.0	ug/L	1	03/02/23	HM	SW8260C
Methylene chloride	ND	1.0	ug/L	1	03/02/23	HM	SW8260C
Naphthalene	ND	1.0	ug/L	1	03/02/23	HM	SW8260C
n-Butylbenzene	ND	1.0	ug/L	1	03/02/23	HM	SW8260C
n-Propylbenzene	ND	1.0	ug/L	1	03/02/23	HM	SW8260C
o-Xylene	ND	1.0	ug/L	1	03/02/23	HM	SW8260C
p-Isopropyltoluene	ND	1.0	ug/L	1	03/02/23	HM	SW8260C
sec-Butylbenzene	ND	1.0	ug/L	1	03/02/23	HM	SW8260C
Styrene	ND	1.0	ug/L	1	03/02/23	HM	SW8260C
tert-Butylbenzene	ND	1.0	ug/L	1	03/02/23	HM	SW8260C
Tetrachloroethene	ND	1.0	ug/L	1	03/02/23	HM	SW8260C
Tetrahydrofuran (THF)	ND	2.5	ug/L	1	03/02/23	HM	SW8260C
Toluene	ND	1.0	ug/L	1	03/02/23	HM	SW8260C
Total Xylenes	ND	1.0	ug/L	1	03/02/23	HM	SW8260C
trans-1,2-Dichloroethene	ND	1.0	ug/L	1	03/02/23	HM	SW8260C
trans-1,3-Dichloropropene	ND	0.40	ug/L	1	03/02/23	НМ	SW8260C
trans-1,4-dichloro-2-butene	ND	5.0	ug/L	1	03/02/23	HM	SW8260C
Trichloroethene	ND	1.0	ug/L	1	03/02/23	НМ	SW8260C
Trichlorofluoromethane	ND	1.0	ug/L	1	03/02/23	HM	SW8260C
Trichlorotrifluoroethane	ND	1.0	ug/L	1	03/02/23	HM	SW8260C
Vinyl chloride	ND	0.2	ug/L	1	03/02/23	HM	SW8260C
QA/QC Surrogates							
% 1,2-dichlorobenzene-d4	108		%	1	03/02/23	НМ	70 - 130 %
% Bromofluorobenzene	88		%	1	03/02/23	НМ	70 - 130 %
% Dibromofluoromethane	98		%	1	03/02/23	НМ	70 - 130 %
% Toluene-d8	92		%	1	03/02/23	НМ	70 - 130 %

<sup>3 =</sup> This parameter exceeds laboratory specified limits.

RL/PQL=Reporting/Practical Quantitation Level ND=Not Detected BRL=Below Reporting Level QA/QC Surrogates: Surrogates are compounds (preceeded with a %) added by the lab to determine analysis efficiency. Surrogate results(%) listed in the report are not "detected" compounds.

#### **Comments:**

The GRO (C6-C10) is quantitated using an gasoline standard.

#### **TPH: Comment**

Poor surrogate recoveries were observed for the ETPH analysis and there was insufficient sample for re-extraction.

#### **TPH Comment:**

The Petroleum hydrocarbon chromatogram did not exhibit a petroleum hydrocarbon distribution.

If you are the client above and have any questions concerning this testing, please do not hesitate to contact Phoenix Client Services at ext.200. The contents of this report cannot be discussed with anyone other than the client listed above without their written consent.

Phyllis Shiller, Laboratory Director

March 13, 2023

Reviewed and Released by: Phyllis Shiller, Laboratory Director

Phoenix I.D.: CN51493



587 East Middle Turnpike, P.O.Box 370, Manchester, CT 06045 Tel. (860) 645-1102 Fax (860) 645-0823

**Analysis Report** 

March 13, 2023

FOR: Attn: Mr. Scott Atkin

Barton & Loguidice, LLC

41 Sequin Drive

Glastonbury, CT 06033

**Sample Information Custody Information Date** <u>Time</u> **GROUND WATER** Collected by: PΜ 03/01/23 12:33 Matrix: Received by: Location Code: **ANCHOR** SR1 03/02/23 10:19

Rush Request: Standard Analyzed by: see "By" below

RI/

P.O.#: 4583.001.001

Laboratory Data SDG ID: GCN51493

Phoenix ID: CN51494

Project ID: BOWDOINHAM RECYCLING BARN

Parameter	Result	RL/ PQL	Units	Dilution	Date/Time	Ву	Reference
Silver	< 0.001	0.001	mg/L	1	03/06/23	TH	SW6010D
Arsenic	< 0.004	0.004	mg/L	1	03/06/23	TH	SW6010D
Barium	0.214	0.002	mg/L	1	03/06/23	TH	SW6010D
Cadmium	0.001	0.001	mg/L	1	03/06/23	TH	SW6010D
Chromium	< 0.001	0.001	mg/L	1	03/06/23	TH	SW6010D
Mercury	< 0.0002	0.0002	mg/L	1	03/03/23	PM	SW7470A
Lead	< 0.001	0.001	mg/L	1	03/06/23	TH	SW6010D
Selenium	< 0.010	0.010	mg/L	1	03/06/23	TH	SW6010D
Mercury Digestion	Completed				03/03/23	W/W	SW7470A
Extraction for Herbicide	Completed				03/06/23	CV/D	SW8151A
Extraction for Pest (LDL)	Completed				03/03/23	S/I/S/I	SW3510C
Total Metals Digestion	Completed				03/02/23	AG	SW3010A
Extraction of TPH	Completed				03/02/23	X/K	SW3510C/SW3520C
Gasoline Range Hydro	ocarbons						
GRO (C6-C10)	ND	0.050	mg/L	1	03/03/23	V	SW8015D
QA/QC Surrogates							
% 2,5-Dibromotoluene (FID)	113		%	1	03/03/23	V	70 - 130 %
Chlorinated Herbicide	<u>s</u>						
2,4,5-T	ND	0.24	ug/L	1	03/07/23	JRB	SW8151A
2,4,5-TP (Silvex)	ND	0.24	ug/L	1	03/07/23	JRB	SW8151A
2,4-D	ND	0.47	ug/L	1	03/07/23	JRB	SW8151A
2,4-DB	ND	4.7	ug/L	1	03/07/23	JRB	SW8151A
Dalapon	ND	0.24	ug/L	1	03/07/23	JRB	SW8151A
Dicamba	ND	0.24	ug/L	1	03/07/23	JRB	SW8151A
Dichloroprop	ND	0.47	ug/L	1	03/07/23	JRB	SW8151A

Project ID: BOWDOINHAM RECYCLING BARN Phoenix I.D.: CN51494

Parameter	Result	RL/ PQL	Units	Dilution	Date/Time	Ву	Reference
Dinoseb	ND	0.47	ug/L	1	03/07/23	JRB	SW8151A
QA/QC Surrogates			0.4		00/07/00	IDD	00 450 0/
% DCAA	55 70		%	1	03/07/23	JRB	30 - 150 %
% DCAA (Confirmation)	73		%	1	03/07/23	JRB	30 - 150 %
<u>Pesticides</u>							
4,4' -DDD	ND	0.23	ug/L	5	03/06/23	AW	SW8081B
4,4' -DDE	ND	0.23	ug/L	5	03/06/23	AW	SW8081B
4,4' -DDT	ND	0.23	ug/L	5	03/06/23	AW	SW8081B
a-BHC	ND	0.009	ug/L	5	03/06/23	AW	SW8081B
Alachlor	ND	0.35	ug/L	5	03/06/23	AW	SW8081B
Aldrin	ND	0.007	ug/L	5	03/06/23	AW	SW8081B
b-BHC	ND	0.024	ug/L	5	03/06/23	AW	SW8081B
Chlordane	ND	1.4	ug/L	5	03/06/23	AW	SW8081B
d-BHC	ND	0.12	ug/L	5	03/06/23	AW	SW8081B
Dieldrin	ND	0.007	ug/L	5	03/06/23	AW	SW8081B
Endosulfan I	ND	0.23	ug/L	5	03/06/23	AW	SW8081B
Endosulfan II	ND	0.23	ug/L	5	03/06/23	AW	SW8081B
Endosulfan Sulfate	ND	0.23	ug/L	5	03/06/23	AW	SW8081B
Endrin	ND	0.23	ug/L	5	03/06/23	AW	SW8081B
Endrin Aldehyde	ND	0.23	ug/L	5	03/06/23	AW	SW8081B
Endrin ketone	ND	0.23	ug/L	5	03/06/23	AW	SW8081B
g-BHC (Lindane)	ND	0.002	ug/L	5	03/06/23	AW	SW8081B
Heptachlor	ND	0.023	ug/L	5	03/06/23	AW	SW8081B
Heptachlor epoxide	ND	0.023	ug/L	5	03/06/23	AW	SW8081B
Methoxychlor	ND	0.47	ug/L	5	03/06/23	AW	SW8081B
Toxaphene	ND	0.3	ug/L	5	03/06/23	AW	SW8081B
QA/QC Surrogates							
%DCBP (Surrogate Rec)	102		%	5	03/06/23	AW	30 - 150 %
%DCBP (Surrogate Rec) (Confirmation)	102		%	5	03/06/23	AW	30 - 150 %
%TCMX (Surrogate Rec)	74		%	5	03/06/23	AW	30 - 150 %
%TCMX (Surrogate Rec) (Confirmation)	78		%	5	03/06/23	AW	30 - 150 %
TPH by GC (Extractable	Droducte	e)					
	ND		m a /l	1	03/03/23	JRB	SW8015D DRO
Aviation Fuel/Kerosene	ND	0.47 0.47	mg/L mg/L		03/03/23	JRB	SW8015D DRO SW8015D DRO
Fuel Oil #2/ Diesel Fuel	ND	0.47	_	1	03/03/23	JRB	SW8015D DRO SW8015D DRO
Fuel Oil #4 Fuel Oil #6	ND	0.47	mg/L mg/L	1 1	03/03/23	JRB	SW8015D DRO
Motor Oil	ND	0.47	mg/L	1	03/03/23	JRB	SW8015D DRO
	ND	0.47	mg/L	1	03/03/23	JRB	SW8015D DRO
Total TPH	ND	0.47	mg/L	1	03/03/23	JRB	SW8015D DRO
Unidentified	ND	0.47	mg/L	'	03/03/23	JKD	3W0013D DKO
<u>QA/QC Surrogates</u> % Terphenyl (surr)	109		%	1	03/03/23	JRB	50 - 150 %
% reiphenyi (suir)	109		/0	'	03/03/23	JKD	30 - 130 /6
<u>Volatiles</u>							
1,1,1,2-Tetrachloroethane	ND	1.0	ug/L	1	03/02/23	НМ	SW8260C
1,1,1-Trichloroethane	ND	1.0	ug/L	1	03/02/23	НМ	SW8260C
1,1,2,2-Tetrachloroethane	ND	0.50	ug/L	1	03/02/23	НМ	SW8260C
1,1,2-Trichloroethane	ND	0.62	ug/L	1	03/02/23	HM	SW8260C
1,1-Dichloroethane	ND	1.0	ug/L	1	03/02/23	НМ	SW8260C

Parameter	Result	RL/ PQL	Units	Dilution	Date/Time	Ву	Reference
1,1-Dichloroethene	ND	1.0	ug/L	1	03/02/23	НМ	SW8260C
1,1-Dichloropropene	ND	1.0	ug/L	1	03/02/23	НМ	SW8260C
1,2,3-Trichlorobenzene	ND	1.0	ug/L	1	03/02/23	НМ	SW8260C
1,2,3-Trichloropropane	ND	0.2	ug/L	1	03/02/23	НМ	SW8260C
1,2,4-Trichlorobenzene	ND	1.0	ug/L	1	03/02/23	НМ	SW8260C
1,2,4-Trimethylbenzene	ND	1.0	ug/L	1	03/02/23	НМ	SW8260C
1,2-Dibromo-3-chloropropane	ND	0.4	ug/L	1	03/02/23	НМ	SW8260C
1,2-Dibromoethane	ND	0.2	ug/L	1	03/02/23	НМ	SW8260C
1,2-Dichlorobenzene	ND	1.0	ug/L	1	03/02/23	НМ	SW8260C
1,2-Dichloroethane	ND	0.60	ug/L	1	03/02/23	НМ	SW8260C
1,2-Dichloropropane	ND	1.0	ug/L	1	03/02/23	НМ	SW8260C
1,3,5-Trimethylbenzene	ND	1.0	ug/L	1	03/02/23	НМ	SW8260C
1,3-Dichlorobenzene	ND	1.0	ug/L	1	03/02/23	НМ	SW8260C
1,3-Dichloropropane	ND	1.0	ug/L	1	03/02/23	НМ	SW8260C
1,4-Dichlorobenzene	ND	1.0	ug/L	1	03/02/23	НМ	SW8260C
2,2-Dichloropropane	ND	1.0	ug/L	1	03/02/23	НМ	SW8260C
2-Chlorotoluene	ND	1.0	ug/L	1	03/02/23	НМ	SW8260C
2-Hexanone	ND	5.0	ug/L	1	03/02/23	НМ	SW8260C
2-Isopropyltoluene	ND	1.0	ug/L	1	03/02/23	НМ	SW8260C
4-Chlorotoluene	ND	1.0	ug/L	1	03/02/23	НМ	SW8260C
4-Methyl-2-pentanone	ND	5.0	ug/L	1	03/02/23	НМ	SW8260C
Acetone	ND	25	ug/L	1	03/02/23	НМ	SW8260C
Acrylonitrile	ND	0.60	ug/L	1	03/02/23	НМ	SW8260C
Benzene	ND	0.70	ug/L	1	03/02/23	НМ	SW8260C
Bromobenzene	ND	1.0	ug/L	1	03/02/23	НМ	SW8260C
Bromochloromethane	ND	1.0	ug/L	1	03/02/23	НМ	SW8260C
Bromodichloromethane	ND	0.50	ug/L	1	03/02/23	НМ	SW8260C
Bromoform	ND	1.0	ug/L	1	03/02/23	НМ	SW8260C
Bromomethane	ND	1.0	ug/L	1	03/02/23	НМ	SW8260C
Carbon Disulfide	ND	5.0	ug/L	1	03/02/23	НМ	SW8260C
Carbon tetrachloride	ND	1.0	ug/L	1	03/02/23	НМ	SW8260C
Chlorobenzene	ND	1.0	ug/L	1	03/02/23	НМ	SW8260C
Chloroethane	ND	1.0	ug/L	1	03/02/23	НМ	SW8260C
Chloroform	ND	1.0	ug/L	1	03/02/23	НМ	SW8260C
Chloromethane	ND	1.0	ug/L	1	03/02/23	НМ	SW8260C
cis-1,2-Dichloroethene	ND	1.0	ug/L	1	03/02/23	НМ	SW8260C
cis-1,3-Dichloropropene	ND	0.40	ug/L	1	03/02/23	HM	SW8260C
Dibromochloromethane	ND	0.50	ug/L	1	03/02/23	HM	SW8260C
Dibromomethane	ND	1.0	ug/L	1	03/02/23	HM	SW8260C
Dichlorodifluoromethane	ND	1.0	ug/L	1	03/02/23	HM	SW8260C
Ethylbenzene	ND	1.0	ug/L	1	03/02/23	HM	SW8260C
Hexachlorobutadiene	ND	0.40	ug/L	1	03/02/23	HM	SW8260C
Isopropylbenzene	ND	1.0	ug/L	1	03/02/23	НМ	SW8260C
m&p-Xylene	ND	1.0	ug/L	1	03/02/23	HM	SW8260C
Methyl ethyl ketone	ND	5.0	ug/L	1	03/02/23	НМ	SW8260C
Methyl t-butyl ether (MTBE)	ND	1.0	ug/L	1	03/02/23	НМ	SW8260C
Methylene chloride	ND	1.0	ug/L	1	03/02/23	НМ	SW8260C
Naphthalene	ND	1.0	ug/L	1	03/02/23	НМ	SW8260C
n-Butylbenzene	ND	1.0	ug/L	1	03/02/23	НМ	SW8260C

Project ID: BOWDOINHAM RECYCLING BARN Phoenix I.D.: CN51494

Client ID: PJM20230301-02

		RL/					
Parameter	Result	PQL	Units	Dilution	Date/Time	Ву	Reference
n-Propylbenzene	ND	1.0	ug/L	1	03/02/23	НМ	SW8260C
o-Xylene	ND	1.0	ug/L	1	03/02/23	НМ	SW8260C
p-Isopropyltoluene	ND	1.0	ug/L	1	03/02/23	HM	SW8260C
sec-Butylbenzene	ND	1.0	ug/L	1	03/02/23	НМ	SW8260C
Styrene	ND	1.0	ug/L	1	03/02/23	HM	SW8260C
tert-Butylbenzene	ND	1.0	ug/L	1	03/02/23	HM	SW8260C
Tetrachloroethene	ND	1.0	ug/L	1	03/02/23	HM	SW8260C
Tetrahydrofuran (THF)	ND	2.5	ug/L	1	03/02/23	HM	SW8260C
Toluene	ND	1.0	ug/L	1	03/02/23	HM	SW8260C
Total Xylenes	ND	1.0	ug/L	1	03/02/23	HM	SW8260C
trans-1,2-Dichloroethene	ND	1.0	ug/L	1	03/02/23	HM	SW8260C
trans-1,3-Dichloropropene	ND	0.40	ug/L	1	03/02/23	HM	SW8260C
trans-1,4-dichloro-2-butene	ND	5.0	ug/L	1	03/02/23	HM	SW8260C
Trichloroethene	ND	1.0	ug/L	1	03/02/23	HM	SW8260C
Trichlorofluoromethane	ND	1.0	ug/L	1	03/02/23	НМ	SW8260C
Trichlorotrifluoroethane	ND	1.0	ug/L	1	03/02/23	HM	SW8260C
Vinyl chloride	ND	0.2	ug/L	1	03/02/23	HM	SW8260C
QA/QC Surrogates							
% 1,2-dichlorobenzene-d4	112		%	1	03/02/23	HM	70 - 130 %
% Bromofluorobenzene	86		%	1	03/02/23	НМ	70 - 130 %
% Dibromofluoromethane	99		%	1	03/02/23	НМ	70 - 130 %
% Toluene-d8	92		%	1	03/02/23	НМ	70 - 130 %

RL/PQL=Reporting/Practical Quantitation Level ND=Not Detected BRL=Below Reporting Level QA/QC Surrogates: Surrogates are compounds (preceeded with a %) added by the lab to determine analysis efficiency. Surrogate results(%) listed in the report are not "detected" compounds.

#### **Comments:**

The GRO (C6-C10) is quantitated using an gasoline standard.

If you are the client above and have any questions concerning this testing, please do not hesitate to contact Phoenix Client Services at ext.200. The contents of this report cannot be discussed with anyone other than the client listed above without their written consent.

Phyllis Shiller, Laboratory Director

March 13, 2023

Reviewed and Released by: Phyllis Shiller, Laboratory Director



587 East Middle Turnpike, P.O.Box 370, Manchester, CT 06045 Tel. (860) 645-1102 Fax (860) 645-0823

**Analysis Report** 

March 13, 2023

FOR: Attn: Mr. Scott Atkin

Barton & Loguidice, LLC

41 Sequin Drive

Glastonbury, CT 06033

**Sample Information Custody Information Date** <u>Time</u> **GROUND WATER** Collected by: PΜ 03/01/23 Matrix: 13:37 Received by: Location Code: **ANCHOR** SR1 03/02/23 10:19

Rush Request: Standard Analyzed by: see "By" below

P.O.#: 4583.001.001

Laboratory Data SDG ID: GCN51493

Phoenix ID: CN51495

BOWDOINHAM RECYCLING BARN

Client ID: PJM20230301-03

Project ID:

		RL/					
Parameter	Result	PQL	Units	Dilution	Date/Time	Ву	Reference
Silver	< 0.001	0.001	mg/L	1	03/07/23	TH	SW6010D
Arsenic	< 0.004	0.004	mg/L	1	03/07/23	TH	SW6010D
Barium	0.066	0.002	mg/L	1	03/07/23	TH	SW6010D
Cadmium	< 0.001	0.001	mg/L	1	03/07/23	TH	SW6010D
Chromium	< 0.001	0.001	mg/L	1	03/07/23	TH	SW6010D
Mercury	< 0.0002	0.0002	mg/L	1	03/03/23	PM	SW7470A
Lead	0.002	0.001	mg/L	1	03/07/23	TH	SW6010D
Selenium	< 0.010	0.010	mg/L	1	03/07/23	TH	SW6010D
Mercury Digestion	Completed				03/03/23	W/W	SW7470A
Extraction for Herbicide	Completed				03/06/23	CV/D	SW8151A
Extraction for Pest (LDL)	Completed				03/03/23	S/I/S/I	SW3510C
Total Metals Digestion	Completed				03/02/23	AG	SW3010A
Extraction of TPH	Completed				03/02/23	X/K	SW3510C/SW3520C
Gasoline Range Hydrod	carbons						
GRO (C6-C10)	ND	0.050	mg/L	1	03/03/23	V	SW8015D
QA/QC Surrogates							
% 2,5-Dibromotoluene (FID)	109		%	1	03/03/23	V	70 - 130 %
<b>Chlorinated Herbicides</b>							
2,4,5-T	ND	0.23	ug/L	1	03/07/23	JRB	SW8151A
2,4,5-TP (Silvex)	ND	0.23	ug/L	1	03/07/23	JRB	SW8151A
2,4-D	ND	0.47	ug/L	1	03/07/23	JRB	SW8151A
2,4-DB	ND	4.7	ug/L	1	03/07/23	JRB	SW8151A
Dalapon	ND	0.23	ug/L	1	03/07/23	JRB	SW8151A
Dicamba	ND	0.23	ug/L	1	03/07/23	JRB	SW8151A
Dichloroprop	ND	0.47	ug/L	1	03/07/23	JRB	SW8151A

Project ID: BOWDOINHAM RECYCLING BARN Phoenix I.D.: CN51495

Parameter	Result	RL/ PQL	Units	Dilution	Date/Time	Ву	Reference
Dinoseb	ND	0.47	ug/L	1	03/07/23	JRB	SW8151A
<u>QA/QC Surrogates</u> % DCAA	58		%	1	03/07/23	JRB	30 - 150 %
% DCAA (Confirmation)	71		%	1	03/07/23	JRB	30 - 150 %
% DCAA (Committation)	7 1		70	'	03/01/23	JILD	30 - 130 /6
<u>Pesticides</u>							
4,4' -DDD	ND	0.047	ug/L	1	03/06/23	AW	SW8081B
4,4' -DDE	ND	0.047	ug/L	1	03/06/23	AW	SW8081B
4,4' -DDT	ND	0.047	ug/L	1	03/06/23	AW	SW8081B
a-BHC	ND	0.024	ug/L	1	03/06/23	AW	SW8081B
Alachlor	ND	0.071	ug/L	1	03/06/23	AW	SW8081B
Aldrin	ND	0.001	ug/L	1	03/06/23	AW	SW8081B
b-BHC	ND	0.005	ug/L	1	03/06/23	AW	SW8081B
Chlordane	ND	0.28	ug/L	1	03/06/23	AW	SW8081B
d-BHC	ND	0.024	ug/L	1	03/06/23	AW	SW8081B
Dieldrin	ND	0.001	ug/L	1	03/06/23	AW	SW8081B
Endosulfan I	ND	0.047	ug/L	1	03/06/23	AW	SW8081B
Endosulfan II	ND	0.047	ug/L	1	03/06/23	AW	SW8081B
Endosulfan Sulfate	ND	0.047	ug/L	1	03/06/23	AW	SW8081B
Endrin	ND	0.047	ug/L	1	03/06/23	AW	SW8081B
Endrin Aldehyde	ND	0.047	ug/L	1	03/06/23	AW	SW8081B
Endrin ketone	ND	0.047	ug/L	1	03/06/23	AW	SW8081B
g-BHC (Lindane)	ND	0.024	ug/L	1	03/06/23	AW	SW8081B
Heptachlor	ND	0.024	ug/L	1	03/06/23	AW	SW8081B
Heptachlor epoxide	ND	0.024	ug/L	1	03/06/23	AW	SW8081B
Methoxychlor	ND	0.094	ug/L	1	03/06/23	AW	SW8081B
Toxaphene	ND	0.19	ug/L	1	03/06/23	AW	SW8081B
QA/QC Surrogates							
%DCBP (Surrogate Rec)	66		%	1	03/06/23	AW	30 - 150 %
%DCBP (Surrogate Rec) (Confirmation)	101		%	1	03/06/23	AW	30 - 150 %
%TCMX (Surrogate Rec)	58		%	1	03/06/23	AW	30 - 150 %
%TCMX (Surrogate Rec) (Confirmation)	86		%	1	03/06/23	AW	30 - 150 %
TPU by CC (Extractable	Droduot	<b>~</b> \					
TPH by GC (Extractable			··· ·· · · · · · · · · · · · · · · · ·	4	00/00/00	IDD	014100450 000
Aviation Fuel/Kerosene	ND	0.47	mg/L	1	03/03/23	JRB	SW8015D DRO
Fuel Oil #2/ Diesel Fuel	ND	0.47	mg/L	1	03/03/23	JRB	SW8015D DRO
Fuel Oil #4	ND	0.47	mg/L	1	03/03/23	JRB	SW8015D DRO
Fuel Oil #6	ND	0.47	mg/L	1	03/03/23	JRB	SW8015D DRO
Motor Oil	ND	0.47	mg/L	1	03/03/23	JRB	SW8015D DRO
Total TPH	ND	0.47	mg/L	1	03/03/23	JRB	SW8015D DRO
Unidentified	ND	0.47	mg/L	1	03/03/23	JRB	SW8015D DRO
QA/QC Surrogates	05		0/	4	02/02/22	IDD	EO 1EO 0/
% Terphenyl (surr)	95		%	1	03/03/23	JRB	50 - 150 %
<u>Volatiles</u>							
1,1,1,2-Tetrachloroethane	ND	1.0	ug/L	1	03/02/23	НМ	SW8260C
1,1,1-Trichloroethane	ND	1.0	ug/L	1	03/02/23	НМ	SW8260C
1,1,2,2-Tetrachloroethane	ND	0.50	ug/L	1	03/02/23	НМ	SW8260C
1,1,2-Trichloroethane	ND	0.62	ug/L	1	03/02/23	НМ	SW8260C
1,1-Dichloroethane	ND	1.0	ug/L	1	03/02/23	НМ	SW8260C

Parameter	Result	RL/ PQL	Units	Dilution	Date/Time	Ву	Reference
1,1-Dichloroethene	ND	1.0	ug/L	1	03/02/23	НМ	SW8260C
1,1-Dichloropropene	ND	1.0	ug/L	1	03/02/23	НМ	SW8260C
1,2,3-Trichlorobenzene	ND	1.0	ug/L	1	03/02/23	НМ	SW8260C
1,2,3-Trichloropropane	ND	0.2	ug/L	1	03/02/23	НМ	SW8260C
1,2,4-Trichlorobenzene	ND	1.0	ug/L	1	03/02/23	НМ	SW8260C
1,2,4-Trimethylbenzene	ND	1.0	ug/L	1	03/02/23	НМ	SW8260C
1,2-Dibromo-3-chloropropane	ND	0.4	ug/L	1	03/02/23	НМ	SW8260C
1,2-Dibromoethane	ND	0.2	ug/L	1	03/02/23	НМ	SW8260C
1,2-Dichlorobenzene	ND	1.0	ug/L	1	03/02/23	НМ	SW8260C
1,2-Dichloroethane	ND	0.60	ug/L	1	03/02/23	НМ	SW8260C
1,2-Dichloropropane	ND	1.0	ug/L	1	03/02/23	НМ	SW8260C
1,3,5-Trimethylbenzene	ND	1.0	ug/L	1	03/02/23	НМ	SW8260C
1,3-Dichlorobenzene	ND	1.0	ug/L	1	03/02/23	НМ	SW8260C
1,3-Dichloropropane	ND	1.0	ug/L	1	03/02/23	НМ	SW8260C
1,4-Dichlorobenzene	ND	1.0	ug/L	1	03/02/23	НМ	SW8260C
2,2-Dichloropropane	ND	1.0	ug/L	1	03/02/23	НМ	SW8260C
2-Chlorotoluene	ND	1.0	ug/L	1	03/02/23	НМ	SW8260C
2-Hexanone	ND	5.0	ug/L	1	03/02/23	НМ	SW8260C
2-Isopropyltoluene	ND	1.0	ug/L	1	03/02/23	НМ	SW8260C
4-Chlorotoluene	ND	1.0	ug/L	1	03/02/23	НМ	SW8260C
4-Methyl-2-pentanone	ND	5.0	ug/L	1	03/02/23	НМ	SW8260C
Acetone	ND	25	ug/L	1	03/02/23	НМ	SW8260C
Acrylonitrile	ND	0.60	ug/L	1	03/02/23	НМ	SW8260C
Benzene	ND	0.70	ug/L	1	03/02/23	НМ	SW8260C
Bromobenzene	ND	1.0	ug/L	1	03/02/23	НМ	SW8260C
Bromochloromethane	ND	1.0	ug/L	1	03/02/23	НМ	SW8260C
Bromodichloromethane	ND	0.50	ug/L	1	03/02/23	НМ	SW8260C
Bromoform	ND	1.0	ug/L	1	03/02/23	НМ	SW8260C
Bromomethane	ND	1.0	ug/L	1	03/02/23	НМ	SW8260C
Carbon Disulfide	ND	5.0	ug/L	1	03/02/23	НМ	SW8260C
Carbon tetrachloride	ND	1.0	ug/L	1	03/02/23	НМ	SW8260C
Chlorobenzene	ND	1.0	ug/L	1	03/02/23	НМ	SW8260C
Chloroethane	ND	1.0	ug/L	1	03/02/23	НМ	SW8260C
Chloroform	ND	1.0	ug/L	1	03/02/23	НМ	SW8260C
Chloromethane	ND	1.0	ug/L	1	03/02/23	НМ	SW8260C
cis-1,2-Dichloroethene	ND	1.0	ug/L	1	03/02/23	НМ	SW8260C
cis-1,3-Dichloropropene	ND	0.40	ug/L	1	03/02/23	HM	SW8260C
Dibromochloromethane	ND	0.50	ug/L	1	03/02/23	HM	SW8260C
Dibromomethane	ND	1.0	ug/L	1	03/02/23	HM	SW8260C
Dichlorodifluoromethane	ND	1.0	ug/L	1	03/02/23	HM	SW8260C
Ethylbenzene	ND	1.0	ug/L	1	03/02/23	HM	SW8260C
Hexachlorobutadiene	ND	0.40	ug/L	1	03/02/23	HM	SW8260C
Isopropylbenzene	ND	1.0	ug/L	1	03/02/23	НМ	SW8260C
m&p-Xylene	ND	1.0	ug/L	1	03/02/23	HM	SW8260C
Methyl ethyl ketone	ND	5.0	ug/L	1	03/02/23	НМ	SW8260C
Methyl t-butyl ether (MTBE)	ND	1.0	ug/L	1	03/02/23	НМ	SW8260C
Methylene chloride	ND	1.0	ug/L	1	03/02/23	НМ	SW8260C
Naphthalene	ND	1.0	ug/L	1	03/02/23	НМ	SW8260C
n-Butylbenzene	ND	1.0	ug/L	1	03/02/23	НМ	SW8260C

Project ID: BOWDOINHAM RECYCLING BARN Phoenix I.D.: CN51495

Client ID: PJM20230301-03

		RL/					
Parameter	Result	PQL	Units	Dilution	Date/Time	Ву	Reference
n-Propylbenzene	ND	1.0	ug/L	1	03/02/23	НМ	SW8260C
o-Xylene	ND	1.0	ug/L	1	03/02/23	НМ	SW8260C
p-Isopropyltoluene	ND	1.0	ug/L	1	03/02/23	HM	SW8260C
sec-Butylbenzene	ND	1.0	ug/L	1	03/02/23	НМ	SW8260C
Styrene	ND	1.0	ug/L	1	03/02/23	НМ	SW8260C
tert-Butylbenzene	ND	1.0	ug/L	1	03/02/23	НМ	SW8260C
Tetrachloroethene	ND	1.0	ug/L	1	03/02/23	НМ	SW8260C
Tetrahydrofuran (THF)	ND	2.5	ug/L	1	03/02/23	НМ	SW8260C
Toluene	ND	1.0	ug/L	1	03/02/23	НМ	SW8260C
Total Xylenes	ND	1.0	ug/L	1	03/02/23	НМ	SW8260C
trans-1,2-Dichloroethene	ND	1.0	ug/L	1	03/02/23	HM	SW8260C
trans-1,3-Dichloropropene	ND	0.40	ug/L	1	03/02/23	HM	SW8260C
trans-1,4-dichloro-2-butene	ND	5.0	ug/L	1	03/02/23	HM	SW8260C
Trichloroethene	ND	1.0	ug/L	1	03/02/23	HM	SW8260C
Trichlorofluoromethane	ND	1.0	ug/L	1	03/02/23	НМ	SW8260C
Trichlorotrifluoroethane	ND	1.0	ug/L	1	03/02/23	HM	SW8260C
Vinyl chloride	ND	0.2	ug/L	1	03/02/23	HM	SW8260C
QA/QC Surrogates							
% 1,2-dichlorobenzene-d4	107		%	1	03/02/23	НМ	70 - 130 %
% Bromofluorobenzene	85		%	1	03/02/23	HM	70 - 130 %
% Dibromofluoromethane	90		%	1	03/02/23	НМ	70 - 130 %
% Toluene-d8	89		%	1	03/02/23	НМ	70 - 130 %

RL/PQL=Reporting/Practical Quantitation Level ND=Not Detected BRL=Below Reporting Level QA/QC Surrogates: Surrogates are compounds (preceeded with a %) added by the lab to determine analysis efficiency. Surrogate results(%) listed in the report are not "detected" compounds.

#### **Comments:**

The GRO (C6-C10) is quantitated using an gasoline standard.

If you are the client above and have any questions concerning this testing, please do not hesitate to contact Phoenix Client Services at ext.200. The contents of this report cannot be discussed with anyone other than the client listed above without their written consent.

Phyllis Shiller, Laboratory Director

March 13, 2023

Reviewed and Released by: Phyllis Shiller, Laboratory Director



587 East Middle Turnpike, P.O.Box 370, Manchester, CT 06045 Tel. (860) 645-1102 Fax (860) 645-0823

**Analysis Report** 

March 13, 2023

FOR: Attn: Mr. Scott Atkin

Barton & Loguidice, LLC

41 Sequin Drive

Glastonbury, CT 06033

**Sample Information Custody Information Date** <u>Time</u> **GROUND WATER** Collected by: PM 03/01/23 14:00 Matrix: Received by: Location Code: **ANCHOR** SR1 03/02/23 10:19

Rush Request: Standard Analyzed by: see "By" below

P.O.#: 4583.001.001

Laboratory Data SDG ID: GCN51493

Phoenix ID: CN51496

Project ID: BOWDOINHAM RECYCLING BARN

Client ID: PJM20230301-04

F

Parameter	Result	PQL	Units	Dilution	Date/Time	Ву	Reference
Volatiles							
1,1,1,2-Tetrachloroethane	ND	1.0	ug/L	1	03/02/23	НМ	SW8260C
1,1,1-Trichloroethane	ND	1.0	ug/L	1	03/02/23	НМ	SW8260C
1,1,2,2-Tetrachloroethane	ND	0.50	ug/L	1	03/02/23	НМ	SW8260C
1,1,2-Trichloroethane	ND	0.62	ug/L	1	03/02/23	НМ	SW8260C
1,1-Dichloroethane	ND	1.0	ug/L	1	03/02/23	НМ	SW8260C
1,1-Dichloroethene	ND	1.0	ug/L	1	03/02/23	НМ	SW8260C
1,1-Dichloropropene	ND	1.0	ug/L	1	03/02/23	HM	SW8260C
1,2,3-Trichlorobenzene	ND	1.0	ug/L	1	03/02/23	HM	SW8260C
1,2,3-Trichloropropane	ND	0.2	ug/L	1	03/02/23	HM	SW8260C
1,2,4-Trichlorobenzene	ND	1.0	ug/L	1	03/02/23	HM	SW8260C
1,2,4-Trimethylbenzene	ND	1.0	ug/L	1	03/02/23	НМ	SW8260C
1,2-Dibromo-3-chloropropane	ND	0.4	ug/L	1	03/02/23	НМ	SW8260C
1,2-Dibromoethane	ND	0.2	ug/L	1	03/02/23	НМ	SW8260C
1,2-Dichlorobenzene	ND	1.0	ug/L	1	03/02/23	НМ	SW8260C
1,2-Dichloroethane	ND	0.60	ug/L	1	03/02/23	НМ	SW8260C
1,2-Dichloropropane	ND	1.0	ug/L	1	03/02/23	НМ	SW8260C
1,3,5-Trimethylbenzene	ND	1.0	ug/L	1	03/02/23	НМ	SW8260C
1,3-Dichlorobenzene	ND	1.0	ug/L	1	03/02/23	НМ	SW8260C
1,3-Dichloropropane	ND	1.0	ug/L	1	03/02/23	НМ	SW8260C
1,4-Dichlorobenzene	ND	1.0	ug/L	1	03/02/23	НМ	SW8260C
2,2-Dichloropropane	ND	1.0	ug/L	1	03/02/23	НМ	SW8260C
2-Chlorotoluene	ND	1.0	ug/L	1	03/02/23	HM	SW8260C
2-Hexanone	ND	5.0	ug/L	1	03/02/23	HM	SW8260C
2-Isopropyltoluene	ND	1.0	ug/L	1	03/02/23	НМ	SW8260C
4-Chlorotoluene	ND	1.0	ug/L	1	03/02/23	НМ	SW8260C
4-Methyl-2-pentanone	ND	5.0	ug/L	1	03/02/23	НМ	SW8260C

Client ID: PJM20230301-04

Parameter	Result	RL/ PQL	Units	Dilution	Date/Time	Ву	Reference
Acetone	ND	25	ug/L	1	03/02/23	НМ	SW8260C
Acrylonitrile	ND	0.60	ug/L	1	03/02/23	НМ	SW8260C
Benzene	ND	0.70	ug/L	1	03/02/23	НМ	SW8260C
Bromobenzene	ND	1.0	ug/L	1	03/02/23	НМ	SW8260C
Bromochloromethane	ND	1.0	ug/L	1	03/02/23	НМ	SW8260C
Bromodichloromethane	ND	0.50	ug/L	1	03/02/23	НМ	SW8260C
Bromoform	ND	1.0	ug/L	1	03/02/23	НМ	SW8260C
Bromomethane	ND	1.0	ug/L	1	03/02/23	НМ	SW8260C
Carbon Disulfide	ND	5.0	ug/L	1	03/02/23	HM	SW8260C
Carbon tetrachloride	ND	1.0	ug/L	1	03/02/23	HM	SW8260C
Chlorobenzene	ND	1.0	ug/L	1	03/02/23	НМ	SW8260C
Chloroethane	ND	1.0	ug/L	1	03/02/23	НМ	SW8260C
Chloroform	ND	1.0	ug/L	1	03/02/23	НМ	SW8260C
Chloromethane	ND	1.0	ug/L	1	03/02/23	НМ	SW8260C
cis-1,2-Dichloroethene	ND	1.0	ug/L	1	03/02/23	НМ	SW8260C
cis-1,3-Dichloropropene	ND	0.40	ug/L	1	03/02/23	НМ	SW8260C
Dibromochloromethane	ND	0.50	ug/L	1	03/02/23	НМ	SW8260C
Dibromomethane	ND	1.0	ug/L	1	03/02/23	НМ	SW8260C
Dichlorodifluoromethane	ND	1.0	ug/L	1	03/02/23	НМ	SW8260C
Ethylbenzene	ND	1.0	ug/L	1	03/02/23	НМ	SW8260C
Hexachlorobutadiene	ND	0.40	ug/L	1	03/02/23	НМ	SW8260C
Isopropylbenzene	ND	1.0	ug/L	1	03/02/23	НМ	SW8260C
m&p-Xylene	ND	1.0	ug/L	1	03/02/23	НМ	SW8260C
Methyl ethyl ketone	ND	5.0	ug/L	1	03/02/23	НМ	SW8260C
Methyl t-butyl ether (MTBE)	ND	1.0	ug/L	1	03/02/23	НМ	SW8260C
Methylene chloride	ND	1.0	ug/L	1	03/02/23	НМ	SW8260C
Naphthalene	ND	1.0	ug/L	1	03/02/23	НМ	SW8260C
n-Butylbenzene	ND	1.0	ug/L	1	03/02/23	НМ	SW8260C
n-Propylbenzene	ND	1.0	ug/L	1	03/02/23	НМ	SW8260C
o-Xylene	ND	1.0	ug/L	1	03/02/23	НМ	SW8260C
p-Isopropyltoluene	ND	1.0	ug/L	1	03/02/23	НМ	SW8260C
sec-Butylbenzene	ND	1.0	ug/L	1	03/02/23	НМ	SW8260C
Styrene	ND	1.0	ug/L	1	03/02/23	HM	SW8260C
tert-Butylbenzene	ND	1.0	ug/L	1	03/02/23	HM	SW8260C
Tetrachloroethene	ND	1.0	ug/L	1	03/02/23	HM	SW8260C
	ND	2.5	ug/L	1	03/02/23	HM	SW8260C
Tetrahydrofuran (THF) Toluene	ND	1.0	ug/L	1	03/02/23	HM	SW8260C
	ND	1.0	ug/L	1	03/02/23	HM	SW8260C
Total Xylenes	ND	1.0	ug/L	1	03/02/23	HM	SW8260C
trans-1,2-Dichloroethene	ND ND	0.40			03/02/23	HM	SW8260C SW8260C
trans-1,3-Dichloropropene			ug/L	1			
trans-1,4-dichloro-2-butene	ND	5.0	ug/L	1	03/02/23	HM	SW8260C
Trichloroethene	ND	1.0	ug/L	1	03/02/23	HM	SW8260C
Trichlorofluoromethane	ND	1.0	ug/L	1	03/02/23	HM	SW8260C
Trichlorotrifluoroethane	ND	1.0	ug/L	1	03/02/23	HM	SW8260C
Vinyl chloride	ND	0.2	ug/L	1	03/02/23	НМ	SW8260C
QA/QC Surrogates					00/05/		
% 1,2-dichlorobenzene-d4	108		%	1	03/02/23	HM	70 - 130 %
% Bromofluorobenzene	88		%	1	03/02/23	HM	70 - 130 %
% Dibromofluoromethane	93		%	1	03/02/23	НМ	70 - 130 %

Phoenix I.D.: CN51496

Project ID: BOWDOINHAM RECYCLING BARN Phoenix I.D.: CN51496

Client ID: PJM20230301-04

Parameter	Result	RL/ PQL	Units	Dilution	Date/Time	Ву	Reference
% Toluene-d8	92		%	1	03/02/23	НМ	70 - 130 %

RL/PQL=Reporting/Practical Quantitation Level ND=Not Detected BRL=Below Reporting Level QA/QC Surrogates: Surrogates are compounds (preceeded with a %) added by the lab to determine analysis efficiency. Surrogate results(%) listed in the report are not "detected" compounds.

#### **Comments:**

If you are the client above and have any questions concerning this testing, please do not hesitate to contact Phoenix Client Services at ext.200. The contents of this report cannot be discussed with anyone other than the client listed above without their written consent.

Phyllis Shiller, Laboratory Director

March 13, 2023

Reviewed and Released by: Phyllis Shiller, Laboratory Director



587 East Middle Turnpike, P.O.Box 370, Manchester, CT 06045 Tel. (860) 645-1102

## QA/QC Report

March 13, 2023

## QA/QC Data

SDG I.D.: GCN51493

Parameter	Blank	Blk RL	Sample Result	Dup Result	Dup RPD	LCS %	LCSD %	LCS RPD	MS %	MSD %	MS RPD	% Rec Limits	% RPD Limits
QA/QC Batch 666500 (mg/L), QC Sample No: CN51495 (CN51493, CN51494, CN51495)													
Mercury - Water Comment:	BRL	0.0002	<0.0002	<0.0002	NC	103			99.4			80 - 120	20
Additional Mercury criteria: LCS ac	ceptanc	e range f	or waters	is 80-120°	% and fo	or soils is	s 70-130 <sup>9</sup>	%. MS a	cceptan	ce range	is 75-1	25%.	
QA/QC Batch 666445 (mg/L), QC Sample No: CN51494 (CN51493, CN51494, CN51495)													
ICP Metals - Aqueous													
Arsenic	BRL	0.004	< 0.004	< 0.004	NC	91.5	92.2	0.8	95.4			80 - 120	20
Barium	BRL	0.002	0.214	0.208	2.80	103	104	1.0	107			80 - 120	20
Cadmium	BRL	0.001	0.001	0.001	NC	95.2	96.3	1.1	96.0			80 - 120	20
Chromium	BRL	0.001	< 0.001	< 0.001	NC	105	106	0.9	107			80 - 120	20
Lead	BRL	0.002	< 0.001	0.001	NC	98.4	99.4	1.0	107			80 - 120	20
Selenium	BRL	0.010	< 0.010	< 0.010	NC	87.2	87.8	0.7	92.2			80 - 120	20
Silver	BRL	0.001	< 0.001	< 0.001	NC	96.8	98.2	1.4	103			80 - 120	20
Comment:													

Additional Criteria: LCS acceptance range is 80-120% MS acceptance range 75-125%.



587 East Middle Turnpike, P.O.Box 370, Manchester, CT 06045 Tel. (860) 645-1102

## QA/QC Report

March 13, 2023

## QA/QC Data

SDG I.D.: GCN51493

		Blk	LCS	LCSD	LCS	MS	MSD	MS	% Rec	% RPD	
Parameter	Blank	RL	%	%	RPD	%	%	RPD	Limits	Limits	
QA/QC Batch 666420 (mg/L), Q	C Samp	ole No: CN50998 (CN51493, CN	51494,	CN5149	95)						
TPH by GC (Extractable F	roduc	ts) - Ground Water									
Ext. Petroleum H.C. (C9-C36)	ND	0.10	86	88	2.3				60 - 120	30	
% Terphenyl (surr)	98	%	98	101	3.0				50 - 150	20	
Comment:											
Additional surrogate criteria: LCS acceptance range is 60-120% MS acceptance range 50-150%. The ETPH/DRO LCS has been normalized based on the alkane calibration.											
QA/QC Batch 666728 (ug/L), QC	C Samp	le No: CN51494 (CN51493, CN5	1494,	CN5149	5)						
Gasoline Range Hydrocar	bons	- Ground Water									
GRO (C6-C10)	ND		75	76	1.3				70 - 130	30	
% 2,5-Dibromotoluene (FID)	112		105	109	3.7				70 - 130	30	
Comment:											
The MS/MSD are not reported for t	his batc	h.									
QA/QC Batch 666723 (ug/L), QC	Samp	le No: CN51494 10X (CN51494,	CN514	195)							
Chlorinated Herbicides - C											
2,4,5-T	ND	2.5	100	92	8.3				40 - 140	20	
2,4,5-TP (Silvex)	ND	2.5	102	98	4.0				40 - 140	20	
2,4-D	ND	5.0	96	95	1.0				40 - 140	20	
2,4-DB	ND	50	47	42	11.2				40 - 140	20	
Dalapon	ND	2.5	84	95	12.3				40 - 140	20	
Dicamba	ND	2.5	99	101	2.0				40 - 140	20	
Dichloroprop	ND	5.0	111	111	0.0				40 - 140	20	
Dinoseb	ND	5.0	94	88	6.6				40 - 140	20	
% DCAA (Surrogate Rec)	143	%	136	140	2.9				30 - 150	20	
% DCAA (Surrogate Rec) (Confirm	156	%	157	167	6.2				30 - 150	20	l,s
Comment:											
•	_	s 40-140% MS acceptance range 30									
QA/QC Batch 666563 (ug/L), QC	•	le No: CN51821 (CN51494, CN5	1495)								
Pesticides - Ground Wate	<u>r</u>										
4,4' -DDD	ND	0.003	127	104	19.9				40 - 140	20	
4,4' -DDE	ND	0.003	99	87	12.9				40 - 140	20	
4,4' -DDT	ND	0.003	95	87	8.8				40 - 140	20	
a-BHC	ND	0.002	78	82	5.0				40 - 140	20	
Alachlor	ND	0.005	NA	NA	NC				40 - 140	20	
Aldrin	ND	0.002	66	65	1.5				40 - 140	20	
b-BHC Chlordane	ND	0.002	84	82	2.4				40 - 140	20	
d-BHC	ND ND	0.050 0.005	91 78	83 76	9.2 2.6				40 - 140 40 - 140	20 20	
Dieldrin	ND	0.002	76 91	83	9.2				40 - 140	20	
Endosulfan I	ND	0.005	82	81	1.2				40 - 140	20	
Endosulfan II	ND	0.005	88	81	8.3				40 - 140	20	

### QA/QC Data

SDG I.D.: GCN51493

% % Blk LCS LCSD LCS MS MSD MS RPD Rec Blank RL RPD % RPD % % % Limits Limits Parameter Endosulfan sulfate ND 0.005 88 78 12.0 40 - 140 20 ND 0.005 20 Endrin 83 76 8.8 40 - 140 Endrin aldehyde ND 0.005 79 20 86 8.5 40 - 140 79 Endrin ketone ND 0.005 69 13.5 40 - 140 20 g-BHC ND 0.002 84 84 0.0 40 - 140 20 Heptachlor ND 0.005 75 74 1.3 40 - 140 20 Heptachlor epoxide ND 0.005 87 83 4.7 40 - 140 20 94 86 Methoxychlor ND 0.005 8.9 40 - 140 20 Toxaphene ND 0.20 NA NA NC 40 - 140 20 % DCBP 87 % 76 72 5.4 30 - 150 20 % DCBP (Confirmation) 93 % 82 78 5.0 30 - 150 20 % TCMX 60 % 53 59 10.7 30 - 150 20 % TCMX (Confirmation) 63 % 56 63 11.8 30 - 150 20 Comment:

A LCS and LCS duplicate were performed instead of a MS and MSD. Alpha and gamma chlordane were spiked and analyzed instead of technical chlordane. Gamma chlordane recovery is reported as chlordane in the LCS and LCSD

QA/QC Batch 666726 (ug/L), QC Sample No: CN51494 (CN51493, CN51494, CN51495, CN51496)

#### Volatiles - Ground Water

volatiles - Ground Water							
1,1,1,2-Tetrachloroethane	ND	1.0	98	104	5.9	70 - 130	30
1,1,1-Trichloroethane	ND	1.0	105	110	4.7	70 - 130	30
1,1,2,2-Tetrachloroethane	ND	0.50	106	105	0.9	70 - 130	30
1,1,2-Trichloroethane	ND	1.0	104	110	5.6	70 - 130	30
1,1-Dichloroethane	ND	1.0	100	105	4.9	70 - 130	30
1,1-Dichloroethene	ND	1.0	103	111	7.5	70 - 130	30
1,1-Dichloropropene	ND	1.0	104	115	10.0	70 - 130	30
1,2,3-Trichlorobenzene	ND	1.0	111	112	0.9	70 - 130	30
1,2,3-Trichloropropane	ND	1.0	106	106	0.0	70 - 130	30
1,2,4-Trichlorobenzene	ND	1.0	105	105	0.0	70 - 130	30
1,2,4-Trimethylbenzene	ND	1.0	112	113	0.9	70 - 130	30
1,2-Dibromo-3-chloropropane	ND	1.0	104	104	0.0	70 - 130	30
1,2-Dibromoethane	ND	1.0	104	108	3.8	70 - 130	30
1,2-Dichlorobenzene	ND	1.0	100	101	1.0	70 - 130	30
1,2-Dichloroethane	ND	1.0	105	109	3.7	70 - 130	30
1,2-Dichloropropane	ND	1.0	105	116	10.0	70 - 130	30
1,3,5-Trimethylbenzene	ND	1.0	110	114	3.6	70 - 130	30
1,3-Dichlorobenzene	ND	1.0	102	105	2.9	70 - 130	30
1,3-Dichloropropane	ND	1.0	101	110	8.5	70 - 130	30
1,4-Dichlorobenzene	ND	1.0	99	102	3.0	70 - 130	30
2,2-Dichloropropane	ND	1.0	104	108	3.8	70 - 130	30
2-Chlorotoluene	ND	1.0	102	105	2.9	70 - 130	30
2-Hexanone	ND	5.0	105	110	4.7	70 - 130	30
2-Isopropyltoluene	ND	1.0	110	112	1.8	70 - 130	30
4-Chlorotoluene	ND	1.0	102	106	3.8	70 - 130	30
4-Methyl-2-pentanone	ND	5.0	110	110	0.0	70 - 130	30
Acetone	ND	5.0	108	108	0.0	70 - 130	30
Acrylonitrile	ND	5.0	107	108	0.9	70 - 130	30
Benzene	ND	0.70	101	109	7.6	70 - 130	30
Bromobenzene	ND	1.0	96	99	3.1	70 - 130	30
Bromochloromethane	ND	1.0	102	104	1.9	70 - 130	30
Bromodichloromethane	ND	0.50	108	116	7.1	70 - 130	30
Bromoform	ND	1.0	108	113	4.5	70 - 130	30
Bromomethane	ND	1.0	78	86	9.8	70 - 130	30

#### QA/QC Data

SDG I.D.: GCN51493

% % Blk LCS **LCSD** LCS **MSD RPD** MS MS Rec Blank RL % **RPD** % % RPD Limits Limits % Parameter Carbon Disulfide ND 1.0 107 114 70 - 130 6.3 30 Carbon tetrachloride ND 1.0 127 115 9.9 70 - 130 30 ND 70 - 130 Chlorobenzene 1.0 101 108 6.7 30 Chloroethane ND 1.0 95 106 10.9 70 - 130 30 Chloroform ND 1.0 102 105 2.9 70 - 130 30 Chloromethane ND 1.0 86 96 70 - 130 30 11.0 cis-1,2-Dichloroethene ND 1.0 97 100 3.0 70 - 130 30 ND 102 109 70 - 130 cis-1,3-Dichloropropene 0.40 30 6.6 Dibromochloromethane ND 70 - 130 30 0.50 103 108 4.7 Dibromomethane ND 1.0 102 105 2.9 70 - 130 30 Dichlorodifluoromethane ND 1.0 83 92 10.3 70 - 130 30 ND 1.0 102 Ethylbenzene 110 7.5 70 - 130 30 Hexachlorobutadiene ND 0.40 106 112 5.5 70 - 130 30 Isopropylbenzene ND 1.0 111 110 0.9 70 - 130 30 m&p-Xylene ND 1.0 107 114 6.3 70 - 130 30 Methyl ethyl ketone ND 5.0 104 110 70 - 130 30 5.6 ND Methyl t-butyl ether (MTBE) 1.0 113 114 0.9 70 - 130 30 Methylene chloride ND 1.0 96 100 4.1 70 - 130 30 Naphthalene ND 1.0 122 122 0.0 70 - 130 30 n-Butylbenzene ND 1.0 112 115 2.6 70 - 130 30 n-Propylbenzene ND 1.0 106 3.7 110 70 - 130 30 o-Xylene ND 1.0 108 115 6.3 70 - 130 30 ND p-Isopropyltoluene 1.0 112 116 3.5 70 - 130 30 sec-Butylbenzene ND 1.0 110 114 3.6 70 - 130 30 Styrene ND 1.0 109 114 4.5 70 - 130 30 ND 108 tert-Butylbenzene 1.0 114 5.4 70 - 130 30 Tetrachloroethene ND 1.0 102 109 70 - 130 6.6 30 Tetrahydrofuran (THF) ND 2.5 108 108 0.0 70 - 130 30 ND 1.0 100 108 7.7 Toluene 70 - 130 30 trans-1,2-Dichloroethene ND 1.0 100 107 6.8 70 - 130 30 trans-1,3-Dichloropropene ND 0.40 108 115 6.3 70 - 130 30 trans-1,4-dichloro-2-butene ND 5.0 119 117 1.7 70 - 130 30 Trichloroethene ND 1.0 104 108 3.8 70 - 130 30 ND Trichlorofluoromethane 1.0 102 112 9.3 70 - 130 30 Trichlorotrifluoroethane ND 1.0 119 129 8.1 70 - 130 30 Vinyl chloride ND 1.0 100 110 9.5 70 - 130 30 107 99 % 1,2-dichlorobenzene-d4 % 102 3.0 70 - 130 30 % Bromofluorobenzene 87 % 103 105 1.9 70 - 130 30 % Dibromofluoromethane 90 % 96 94 2.1 70 - 130 30 % Toluene-d8 95 % 100 100 0.0 70 - 130 30

A LCS and LCS Duplicate were performed instead of a matrix spike and matrix spike duplicate.

Additional 8260 criteria: 10% of LCS/LCSD compounds can be outside of acceptance criteria as long as recovery is 40-160%, 25-160% for Chloroethane-HL and Trichlorofluoromethane-HL.

Comment:

I = This parameter is outside laboratory LCS/LCSD specified recovery limits.

s = This parameter is outside laboratory Blank Surrogate specified recovery limits.

### QA/QC Data

SDG I.D.: GCN51493

% RPD Blk LCS LCSD LCS MSMSD MS Rec Blank RL % % RPD % % RPD Limits Limits Parameter

If there are any questions regarding this data, please call Phoenix Client Services at extension 200.

RPD - Relative Percent Difference

LCS - Laboratory Control Sample

LCSD - Laboratory Control Sample Duplicate

MS - Matrix Spike

MS Dup - Matrix Spike Duplicate

NC - No Criteria

Intf - Interference

Phyllis/Shiller, Laboratory Director

March 13, 2023

Monday, March 13, 2023

Criteria: ME: RAGGWCON, RAGGWRES

## **Sample Criteria Exceedances Report**

GCN51493 - ANCHOR

State: ME

SampNo	Acode	Phoenix Analyte	Criteria	Result	RL	Criteria	Criteria	Units
CN51493	\$8260GWR	1,2,3-Trichloropropane	ME / RAG GW / Residential	ND	0.2	0.01	0.01	ug/L
CN51493	AS-WM	Arsenic	ME / RAG GW / Residential	0.228	0.004	0.01	0.01	mg/L
CN51493	BA-WM	Barium	ME / RAG GW / Residential	1.70	0.002	1	1	mg/L
CN51493	CD-WM	Cadmium	ME / RAG GW / Residential	0.025	0.001	0.001	0.001	mg/L
CN51493	CR-WM	Chromium	ME / RAG GW / Residential	0.405	0.001	0.02	0.02	mg/L
CN51493	PB-WM	Lead	ME / RAG GW / Residential	0.211	0.001	0.01	0.01	mg/L
CN51494	\$8260GWR	1,2,3-Trichloropropane	ME / RAG GW / Residential	ND	0.2	0.01	0.01	ug/L
CN51495	\$8260GWR	1,2,3-Trichloropropane	ME / RAG GW / Residential	ND	0.2	0.01	0.01	ug/L
CN51496	\$8260GWR	1,2,3-Trichloropropane	ME / RAG GW / Residential	ND	0.2	0.01	0.01	ug/L

Phoenix Laboratories does not assume responsibility for the data contained in this exceedance report. It is provided as an additional tool to identify requested criteria exceedences. All efforts are made to ensure the accuracy of the data (obtained from appropriate agencies). A lack of exceedence information does not necessarily suggest conformance to the criteria. It is ultimately the site professional's responsibility to determine appropriate compliance.

RΙ

Analysis



# REASONABLE CONFIDENCE PROTOCOL LABORATORY ANALYSIS QA/QC CERTIFICATION FORM

Laboratory Name: Phoenix Environmental Labs, Inc. Client: Barton & Loguidice, LLC

Project Location: BOWDOINHAM RECYCLING BARN Project Number:

Laboratory Sample ID(s): CN51493-CN51496 Sampling Date(s): 3/1/2023

*List RCP Methods Used (e.g., 8260, 8270, et cetera)* 6010, 7470/7471, 8081, 8151, 8260, ETPH

1	For each analytical method referenced in this laboratory report package, were all specified QA/QC performance criteria followed, including the requirement to explain any criteria falling outside of acceptable guidelines, as specified in the CT DEP method-specific Reasonable Confidence Protocol documents?	✓ Yes □ No
1A	Were the method specified preservation and holding time requirements met?	✓ Yes □ No
1B	<u>VPH and EPH methods only:</u> Was the VPH or EPH method conducted without significant modifications (see section 11.3 of respective RCP methods)	☐ Yes ☐ No ☑ NA
2	Were all samples received by the laboratory in a condition consistent with that described on the associated Chain-of-Custody document(s)?	✓ Yes □ No
3	Were samples received at an appropriate temperature (< 6 Degrees C)?	✓ Yes □ No □ NA
4	Were all QA/QC performance criteria specified in the Reasonable Confidence Protocol documents acheived? See Section: Herbicide Narration.	☐ Yes 🗹 No
5	a) Were reporting limits specified or referenced on the chain-of-custody?	✓ Yes □ No
	b) Were these reporting limits met?	☐ Yes 🗹 No
6	For each analytical method referenced in this laboratory report package, were results reported for all constituents identified in the method-specific analyte lists presented in the Reasonable Confidence Protocol documents?	☐ Yes 🗹 No
7	Are project-specific matrix spikes and laboratory duplicates included in the data set?	✓ Yes □ No

Notes: For all questions to which the response was "No" (with the exception of question #7), additional information must be provided in an attached narrative. If the answer to question #1, #1A or 1B is "No", the data package does not meet the requirements for "Reasonable Confidence". This form may not be altered and all questions must be answered.

I, the undersigned, attest under the pains and penalties of perjury that, to the best of my knowledge and belief and based upon my personal inquiry of those responsible for providing the information contained in this analytical report, such information is accurate and complete.
Authorized Signature: Roshui Waket Position: Project Manager
Printed Name: Rashmi Makol Date: Monday, March 13, 2023
Name of Laboratory Phoenix Environmental Labs, Inc.

This certification form is to be used for RCP methods only.



587 East Middle Turnpike, P.O.Box 370, Manchester, CT 06045 Tel. (860) 645-1102 Fax (860) 645-0823



## **RCP Certification Report**

March 13, 2023 SDG I.D.: GCN51493

#### **SDG Comments**

Metals Analysis:

The client requested a shorter list of elements than the 6010 RCP list. Only the RCRA 8 Metals are reported as requested on the chain of custody.

8260 Volatile Organics:

1,2,3-Trichloropropane doesn't meet Me GW criteria, this compound is analyzed by GC/FID to achieve this criteria.

#### ETPH Narration

Were all QA/QC performance criteria specified in the Reasonable Confidence Protocol documents achieved? Yes.

#### Instrument:

#### AU-FID1 03/03/23-1

Jeff Bucko, Chemist 03/03/23

CN51493 (1X), CN51494 (1X), CN51495 (1X)

The initial calibration (ET\_213AI) RSD for the compound list was less than 30% except for the following compounds: None. As per section 7.2.3, a discrimination check standard was run (303A003A\_1) and contained the following outliers: None. The continuing calibration %D for the compound list was less than 30% except for the following compounds:None.

#### QC (Batch Specific):

#### Batch 666420 (CN50998)

CN51493, CN51494, CN51495

All LCS recoveries were within 60 - 120 with the following exceptions: None.

All LCSD recoveries were within 60 - 120 with the following exceptions: None.

All LCS/LCSD RPDs were less than 30% with the following exceptions: None.

Additional surrogate criteria: LCS acceptance range is 60-120% MS acceptance range 50-150%. The ETPH/DRO LCS has been normalized based on the alkane calibration.

#### **GRO Narration**

Were all QA/QC performance criteria specified in the Reasonable Confidence Protocol documents achieved? Yes.

#### Instrument:

#### PIDFID 03/03/23-1

James Karabetsos, Chemist 03/03/23

CN51493 (1X), CN51494 (1X), CN51495 (1X)

The initial calibration (PIDFID/GRO\_012323): RSD for the compound list was less than 20% except for the following compounds: None.

#### QC (Batch Specific):

#### Batch 666728 (CN51494)

CN51493(1X), CN51494(1X), CN51495(1X)

All LCS recoveries were within 70 - 130 with the following exceptions: None.

All LCSD recoveries were within 70 - 130 with the following exceptions: None.

All LCS/LCSD RPDs were less than 30% with the following exceptions: None.

The MS/MSD are not reported for this batch.



587 East Middle Turnpike, P.O.Box 370, Manchester, CT 06045 Tel. (860) 645-1102 Fax (860) 645-0823



## RCP Certification Report

March 13, 2023 SDG I.D.: GCN51493

#### Herbicide Narration

Were all QA/QC performance criteria specified in the Reasonable Confidence Protocol documents achieved? No.

QC Batch 666723 (Samples: CN51494, CN51495): -----

One or more surrogates is outside of criteria. (% DCAA (Surrogate Rec) (Confirmation))

The blank surrogate was above criteria. (% DCAA (Surrogate Rec) (Confirmation)(CN51494))

#### Instrument:

#### AU-ECD12 03/07/23-1

Jeff Bucko, Chemist 03/07/23

CN51494 (1X, 10X), CN51495 (1X)

The initial calibration (HRB306AI) RSD for the compound list was less than 20% except for the following compounds: None.

The initial calibration (HRB306BI) RSD for the compound list was less than 20% except for the following compounds: None.

The continuing calibration %D for the compound list was less than 15% except for the following compounds:None.

#### QC (Batch Specific):

#### Batch 666723 (CN51494)

CN51494, CN51495

All LCS recoveries were within 40 - 140 with the following exceptions: % DCAA (Surrogate Rec) (Confirmation)(157%)

All LCSD recoveries were within 40 - 140 with the following exceptions: % DCAA (Surrogate Rec) (Confirmation)(167%)

All LCS/LCSD RPDs were less than 20% with the following exceptions: None.

Additional criteria: LCS acceptance range is 40-140% MS acceptance range 30-150%.

#### Mercury Narration

Were all QA/QC performance criteria specified in the analytical method achieved? Yes.

#### Instrument:

#### MERLIN 03/03/23 13:08

Paul Marshall, Chemist 03/03/23

CN51493, CN51494, CN51495

The method preparation blank, ICB, and CCBs contain all of the acids and reagents as the samples.

The initial calibration met all criteria including a standard run at or below the reporting level.

All calibration verification standards (ICV, CCV) met criteria.

All calibration blank verification standards (ICB, CCB) met criteria.

The matrix spike sample is used to identify spectral interference for each batch of samples, if within 85-115%, no interference is observed and no further action is taken.

The following Initial Calibration Verification (ICV) compounds did not meet criteria: None.

The following Continuing Calibration Verification (CCV) compounds did not meet criteria: None.

#### QC (Site Specific):

#### Batch 666500 (CN51495)

CN51493, CN51494, CN51495

All LCS recoveries were within 80 - 120 with the following exceptions: None.

All MS recoveries were within 75 - 125 with the following exceptions: None.

Additional Mercury criteria: LCS acceptance range for waters is 80-120% and for soils is 70-130%. MS acceptance range is 75-125%.



587 East Middle Turnpike, P.O.Box 370, Manchester, CT 06045 Tel. (860) 645-1102 Fax (860) 645-0823



## **Certification Report**

March 13, 2023 SDG I.D.: GCN51493

#### **Mercury Narration**

#### ICP Metals Narration

Were all QA/QC performance criteria specified in the analytical method achieved? Yes.

#### Instrument:

#### BLUE 03/06/23 11:17

Tina Hall, Chemist 03/06/23

CN51493, CN51494, CN51495

The initial calibration met criteria.

The continuing calibration standards met criteria for all the elements reported. The linear range is defined daily by the calibration range.

The continuing calibration blanks were less than the reporting level for the elements reported.

The ICSA and ICSAB were analyzed at the beginning and end of the run and were within criteria. The linear range is defined daily by the calibration range.

The following Initial Calibration Verification (ICV) compounds did not meet criteria: None.

The following Continuing Calibration Verification (CCV) compounds did not meet criteria: None.

The following ICP Interference Check (ICSAB) compounds did not meet criteria: None.

#### QC (Site Specific):

#### Batch 666445 (CN51494)

CN51493, CN51494, CN51495

All LCS recoveries were within 80 - 120 with the following exceptions: None.

All LCSD recoveries were within 80 - 120 with the following exceptions: None.

All LCS/LCSD RPDs were less than 20% with the following exceptions: None.

All MS recoveries were within 75 - 125 with the following exceptions: None.

Additional Criteria: LCS acceptance range is 80-120% MS acceptance range 75-125%.

#### **PEST Narration**

Were all QA/QC performance criteria specified in the Reasonable Confidence Protocol documents achieved? Yes.

#### Instrument:

#### AU-ECD33 03/06/23-1

Adam Werner, Chemist 03/06/23

CN51494 (5X), CN51495 (1X)

The initial calibration (PS0303AI) RSD for the compound list was less than 20% except for the following compounds: None.

The initial calibration (PS0303BI) RSD for the compound list was less than 20% except for the following compounds: None.

The Endrin and DDT breakdown does not exceed 15% except for the following compounds:None.

The Endrin and DDT breakdown does not exceed the maximum of 20% except for the following compounds: None.

The continuing calibration %D for the compound list was less than 20% except for the following compounds:

Samples: CN51494, CN51495

Preceding CC 306B010 - % DCBP 21%H (20%), Methoxychlor -27%L (20%)

Succeeding CC 306B021 - None.

A low "1A" standard was run after the samples to demonstrate capability to detect any compounds outside of the CC acceptance criteria. All reported samples were ND for the affected compounds.

#### QC (Batch Specific):

#### Batch 666563 (CN51821)



587 East Middle Turnpike, P.O.Box 370, Manchester, CT 06045 Tel. (860) 645-1102 Fax (860) 645-0823



## RCP Certification Report

March 13, 2023 SDG I.D.: GCN51493

#### **PEST Narration**

CN51494, CN51495

All LCS recoveries were within 40 - 140 with the following exceptions: None.

All LCSD recoveries were within 40 - 140 with the following exceptions: None.

All LCS/LCSD RPDs were less than 20% with the following exceptions: None.

A LCS and LCS duplicate were performed instead of a MS and MSD. Alpha and gamma chlordane were spiked and analyzed instead of technical chlordane. Gamma chlordane recovery is reported as chlordane in the LCS and LCSD

#### **VOA Narration**

Were all QA/QC performance criteria specified in the Reasonable Confidence Protocol documents achieved? Yes.

#### Instrument:

#### **CHEM15 03/02/23-1** Harry Mullin, Chemist 03/02/23

CN51493 (1X), CN51494 (1X), CN51495 (1X), CN51496 (1X)

Initial Calibration Evaluation (CHEM15/VOA15-022223):

91% of target compounds met criteria.

The following compounds had %RSDs >20%: 1,2,4-Trimethylbenzene 22% (20%), 1,3,5-Trimethylbenzene 21% (20%), Isopropylbenzene 21% (20%), Naphthalene 28% (20%), o-Xylene 24% (20%), p-Isopropyltoluene 22% (20%), Styrene 24% (20%), trans-1,4-dichloro-2-butene 22% (20%)

The following compounds did not meet Table 4 recommended minimum response factors: None.

The following compounds did not meet the minimum response factor of 0.05: None.

Continuing Calibration Verification (CHEM15/0302\_07-VOA15-022223):

Internal standard areas were within 50 to 200% of the initial calibration with the following exceptions: None.

100% of target compounds met criteria.

The following compounds did not meet % deviation criteria: None.

The following compounds did not meet maximum % deviations: None.

The following compounds did not meet Table 4 recommended minimum response factors: None.

#### CHEM15 03/02/23-2

Harry Mullin, Chemist 03/02/23

CN51495

Initial Calibration Evaluation (CHEM15/VOA15-022223):

91% of target compounds met criteria.

The following compounds had %RSDs >20%: 1,2,4-Trimethylbenzene 22% (20%), 1,3,5-Trimethylbenzene 21% (20%), Isopropylbenzene 21% (20%), Naphthalene 28% (20%), o-Xylene 24% (20%), p-Isopropyltoluene 22% (20%), Styrene 24% (20%), trans-1,4-dichloro-2-butene 22% (20%)

The following compounds did not meet Table 4 recommended minimum response factors: None.

The following compounds did not meet the minimum response factor of 0.05: None.

Continuing Calibration Verification (CHEM15/0302\_30-VOA15-022223):

Internal standard areas were within 50 to 200% of the initial calibration with the following exceptions: None.

100% of target compounds met criteria.

The following compounds did not meet % deviation criteria: None.

The following compounds did not meet maximum % deviations: None.

The following compounds did not meet Table 4 recommended minimum response factors: None.

#### QC (Batch Specific):

Batch 666726 (CN51494) CHEM15 3/2/2023-1



587 East Middle Turnpike, P.O.Box 370, Manchester, CT 06045 Tel. (860) 645-1102 Fax (860) 645-0823



## **RCP Certification Report**

March 13, 2023 SDG I.D.: GCN51493

#### **VOA Narration**

CN51493(1X), CN51494(1X), CN51495(1X), CN51496(1X)

All LCS recoveries were within 70 - 130 with the following exceptions: None.

All LCSD recoveries were within 70 - 130 with the following exceptions: None.

All LCS/LCSD RPDs were less than 30% with the following exceptions: None.

A LCS and LCS Duplicate were performed instead of a matrix spike and matrix spike duplicate.

Additional 8260 criteria: 10% of LCS/LCSD compounds can be outside of acceptance criteria as long as recovery is 40-160%, 25-160% for Chloroethane-HL and Trichlorofluoromethane-HL.

#### **Temperature Narration**

The samples were received at 1.1C with cooling initiated. (Note acceptance criteria for relevant matrices is above freezing up to 6°C)

	CF.	CHAIN OF CUSTODY RECORD ast Middle Tumpike, P.O. Box 370, Manchester, CT or		Cooler: IPK   1	Yes No Ge No Ge Of
Environmental Laboratories, Inc.	Emaj	il: info@phoenixlabs.com Client Services (86	Email: info@phoenixlabs.com	Email:	
Barron & Loguidice, LLC 41 Sequin Drive Glastonbury, CT 06033		Project: Bower Report to: Scott Invoice to: AP, I Phone #: (860) Fax #: (860)	Bowdoinham Recycling Barn Scott Atkin, Barton & Loguidice, LLC AP, Barton & Loguidice, LLC (860) 633-8770 (860) 633-5971	Project P.O: 4583.  This section comple and bottle Q	This section MUST be completed with Bottle Quantities.
Sampler's Signature Sample - Information - Identification Signature Signature Matrix Code:    Particle   Parti	tion Date: 3/2/23				Codi Tub Tube of
PHOENIX USE ONLY SAMPLE # Identification Matrix	損割	000 00 00 00 00 00 00 00 00 00 00 00 00		10 10 10 10 10 10 10 10 10 10 10 10 10 1	A BURDER TO SONIO
P5M10330301-01 cw	3/1/23 (25/1/5			5 3 7	
50-1029201-03 PT 10230301-03 PT 12	1337 V	× × × × ×	×	53	
Mc Kuny Accepted by:		Date: Time:	R	MA MCP Certification GW-1 GW-2	Data Format  Excel PDF GIS/Key
Comments, Special Requirements or Regulations:  PLEASE HOLD SAMPLE FOR POSSIBLE FUTURE  ADDITONAL ANALYSIS  (1) (1) (1) (2)	MME for	<u>Tumaround:</u>	GA Mobility GB Mobility GB Residential DEC I/C DEC Other	S-1   Data   C   C   C   C   C   C   C   C   C	☐ Other  Data Package ☐ Tier II Checklist ☐ Full Data Package* ☐ Phoenix Std Report ☐ Other
3H	10-10608202	Other SURCHARGE APPLIES	State where samples were collected:	ME	* SURCHARGE APPLIES
No perticion	Checolorate	الم	Piease Include Maine RAG	G in report	
				•	

## ATTACHMENT C RECORD PHOTOGRAPHS



Photo #1: A view of drillers installing upgradient monitoring well along Post Road facing north.



Photo #2: A view of waste glass material dumped on site facing west. Note: This material waste dumped on site during the first day of field work (material placed on top of snow).



Photo #3: A view of the buried waste observed in Test Pit 3 in the "Paint Dump" area on the northern side of the Recycling Barn.



Photo #4: Another view of Test Pit 3 in the "Paint Dump" area on the northern side of the Recycling Barn. Note: waste material buried below grade.



Photo #5: A view of Test Pit 4 in the "Antifreeze Pit" area of the site. Note: the machine was not able to break through densely packed and frozen material to examine this area and collect a sample.



Photo #6: A view of Test Pit 1 (former UST location) on the southern side of the Recycling Barn facing east. Note: boiler located in cinder block room in background.



Photo #7: Another view of Test Pit 1, note: shallow water and floating sheen.



Photo #8: A view of Test Pit 6 at waste glass dumping location facing east.



Photo #9: Another view of Test Pit 6. Note: buried waste not identified at this location.



Photo #10: A view of the machine digging in the burn pit, approximately 150 feet south southwest of the loading dock of the Recycling Barn. Note: proposed test pit in "Former Septic Leach Field" to the immediate left of the loading dock. This test pit was not installed at the direction of Town Manager due to concerns that this leach field is actually in use.



Photo #11: Buried waste material excavated from the "Burn Pit".



Photo #12: Another view of waste material excavated from the burn pit. Note: remnants of a metal drum.

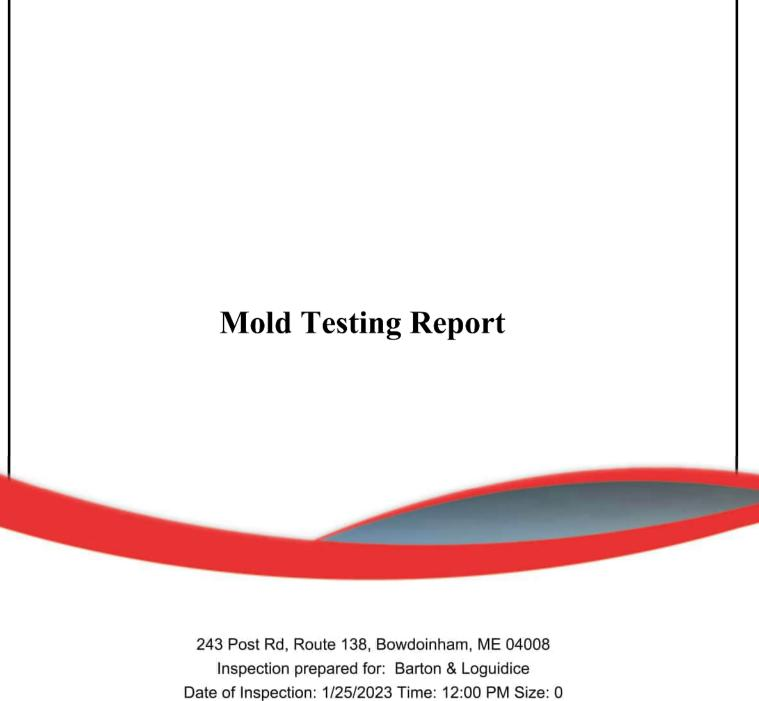


Photo #13: A view of paint sample collection location on painted office door near first floor boiler room. Note: paint removed down to bare substrate (wood) for sampling.



Photo #14: A view of paint sampling location on exterior of building.

## ATTACHMENT D MOLD TESTING REPORT



Order ID: 30967

Inspector: Bradley Peters 1071 Ellington Road, South Windsor, CT 06074

Phone: 860-646-9983

Email: bradley@sherwoodinspection.com

### **Table Of Contents**

Testing Summary	2
Remediation	2
Test Conditions	3
Control Sample	4
Test Areas	4-13
LAB TEST RESULTS	14-35

## **Testing Summary**

#### Mold Testing Results Summary

- Test Site #1, AIR SAMPLE #1, Location First Floor East RESULTS: ELEVATED Laboratory analysis when compared to the control sample contained was ELEVATED.
- Test Site #2, AIR SAMPLE #1, Location First Floor Center RESULTS: ELEVATED Laboratory analysis when compared to the control sample contained was ELEVATED.
- Test Site #3, AIR SAMPLE #1, Location First Floor West RESULTS: ELEVATED- Laboratory analysis when compared to the control sample contained was ELEVATED.
- Test Site #4, AIR SAMPLE #1, Location Second Floor East and West RESULTS: ELEVATED East / ELEVATED West Laboratory analysis when compared to the control sample contained was ELEVATED East/ ELEVATED West.
- Test Site #5, AIR SAMPLE #1, Location Third Floor East RESULTS: ELEVATED Laboratory analysis when compared to the control sample contained was ELEVATED.
- Test Site #6, AIR SAMPLE #1, Location Third Floor West RESULTS: ELEVATED Laboratory analysis when compared to the control sample contained was ELEVATED.
- Test Site #1, SURFACE SAMPLE #1, Location First Floor East
- RESULTS: POSITIVE FOR MOLD Laboratory analysis of is positive for the presence of mold.
- Test Site #2, SURFACE SAMPLE #1, Location First Floor Center
- RESULTS: POSITIVE FOR MOLD Laboratory analysis of is positive for the presence of mold.
- Test Site #4, SURFACE SAMPLE #1, Location Second Floor East / Second Floor West
- RESULTS: POSITIVE FOR MOLD Laboratory analysis of is positive for the presence of mold.
- Test Site #5, SURFACE SAMPLE #1, Location Third Floor East
- RESULTS: POSITIVE FOR MOLD Laboratory analysis of is positive for the presence of mold.
- Test Site #6, SURFACE SAMPLE #1, Location Third Floor West
- RESULTS: POSITIVE FOR MOLD Laboratory analysis of is positive for the presence of mold.
- , SURFACE SAMPLE , Location
- RESULTS: POSITIVE FOR MOLD Laboratory analysis of is positive for the presence of mold.
- Test Site #3, SURFACE SAMPLE #1, Location First Floor West
- RESULTS: None detected Laboratory analysis of surface sample(s) determined that no viable/detectable mold spores were present

## Remediation

#### REMEDIATION

RESOLVE MOISTURE ISSUES: As mold requires elevated moisture or humidity to grow and reproduce, the first step in resolving a mold issue is to correct any identified moisture/humidity issues. If remediation for mold is performed and moisture/water issues are not corrected, it is highly likely that mold growth (possibly a different species) will reoccur.

REMEDIATION RECOMMENDED: As a result of the laboratory results listed above, remediation by a qualified mold remediation by a professional is recommended. Once remediation measures have been completed, it is highly recommended that a "clearance test" be performed wherein an independent testing professional takes a set of post - remediation samples, has them analyzed by a qualified laboratory, and then compares clearance test results to pre-remediation mold testing results. This helps to confirm efficacy of remediation measures. Contact our office as needed for post remediation testing.

Location: First Floor East/Center/West, Second Floor East/West, Third Floor East/West

The following are recommended guidelines for remediation by a professional remediation company:

Build containment as needed

- Remove affected building materials
- Air scrubber
- Dehumidification properly sized for the square footage
- Repair any moisture intrusion IE... roof leaks
- HEPA vacuum all surfaces with visible mold growth
- Wipe visible mold with an EPA approved antimicrobial wipe
- Fog/spritz with an EPA approved antimicrobial enzyme
- Have a post test to ensure remediation was successful
- Remove containment as needed
- Replace building materials

## **Test Conditions**

#### Precipitation

Cloudy • Snow cover at grade Light Breeze

#### **Testing Notes**

Observations OBSERVATIONS: Multiple areas of water intrusion water stains from the roof, ceiling water leaks and wood siding water leaks • OBSERVATIONS: Building is set where the side closest to Post Road is West • This test was conducted as a pretest - This means that this test is being performed prior to any remediation attempts

#### **Exterior Photo**



Bowdoinham Recycling Barn



243 Post Road, Bowdoinham, ME



Building layout interior sign

## Control Sample

#### Control Air Sample

#### Observations:

- Control Sample Location: Stairway First Floor East side
  The control sample was taken inside due to:Snow Pack at Exterior
- Temperature: 34 degrees
- Humidity: Greater than 55%



Stairway Control Sample location East

## **Test Areas**

#### Location & Environmental 1

Observations: Location: First Floor East

Temperature: 35 degrees Humidity: Greater than 55%



First Floor East

#### Indicators 1

Observations:
• Suspected fungal growth
• Surface Discoloration Description: multiple areas of discoloration, differing density and color



First Floor East Wall A



First Floor East Wall B



First Floor East Ceiling

## Type of Test 1

#### Observations:

- Air Sample 1
- Swab Test 1
- This test area was chosen by Client in consultation with the inspector based on the presence of one or more "red flags" which indicate either suspected visual evidence of fungal growth or a suspected risk factor for mold growth.

#### Location & Environmental 2

Observations: Location: First Floor Center

Temperature: 33 degrees Humidity: Greater than 55%



First Floor Center ceiling


#### Indicators 2

#### Observations:

- Suspected fungal growth
- Surface Discoloration Description: multiple areas of discoloration, differing density and color



First Floor Center ceiling joists



First Floor Center ceiling



First Floor Center cardboard box

#### Type of Test 2

### Observations:

- Air Sample 1
- Swab Test 1
- This test area was chosen by Client in consultation with the inspector based on the presence of one or more "red flags" which indicate either suspected visual evidence of fungal growth or a suspected risk factor for mold growth.

#### Location & Environmental 3

Observations: Location: First Floor West

Temperature: 33 degrees Humidity: Greater than 55%



First Floor West

### Indicators 3

- Observations:
   Suspected fungal growth
   Surface Discoloration Description: multiple areas of discoloration, differing density and color



First Floor West ceiling A



First Floor West ceiling B



First Floor West ceiling C



First Floor West interior wall

#### Type of Test 3

#### Observations:

- Air Sample 1
- Swab Test 1
- This test area was chosen by Client in consultation with the inspector based on the presence of one or more "red flags" which indicate either suspected visual evidence of fungal growth or a suspected risk factor for mold growth.


#### Location & Environmental 4

Observations: Location: Second Floor East and West

Temperature: 34 degrees Humidity: Greater than 55%



Second Floor East



Second Floor West

#### Indicators 4

#### Observations:

- Suspected fungal growth
- Surface Discoloration Description: multiple areas of discoloration, differing density and color



Second Floor West ceiling A



Second Floor Wesr ceiling B



Second Floor West C

#### Type of Test 4

#### Observations:

- Air Sample 1
- Air Sample 2
- Swab Test 1
- Swab Test 2
- This test area was chosen by Client in consultation with the inspector based on the presence of one or more "red flags" which indicate either suspected visual evidence of fungal growth or a suspected risk factor for mold growth.

#### Location & Environmental 5

Observations: Location: Third Floor East

Temperature: 35 degrees Humidity: Greater than 55%



Third Floor East

# Indicators 5

# Observations:

- Suspected fungal growth
  Surface Discoloration Description: multiple areas of discoloration, differing density and color



Third Floor East ceiling joists A



Third Floor East ceiling joists B



Third Floor East ceiling joists C

# Type of Test 5

# Observations:

- Air Sample 1
- Swab Test 1
- This test area was chosen by Client in consultation with the inspector based on the presence of one or more "red flags" which indicate either suspected visual evidence of fungal growth or a suspected risk factor for mold growth.

## Location & Environmental 6

Observations: Location: Third Floor West

Temperature: 37 degrees Humidity: Greater than 55%



Third Floor West

# **Indicators 6**

## Observations:

- Suspected fungal growth
- Surface Discoloration Description: multiple areas of discoloration, differing density and color



Third Floor West ceiling



Third Floor West wood beam



Third Floor West ceiling joists



Third Floor West ceiling and wall



Third Floor West ceiling and wall



Third Floor West ceiling and wall B

# Type of Test 6

## Observations:

- Air Sample 1
- Swab Test 1
- This test area was chosen by Client in consultation with the inspector based on the presence of one or more "red flags" which indicate either suspected visual evidence of fungal growth or a suspected risk factor for mold growth.

# LAB TEST RESULTS



Newton Report ID CAE20230127010R

NML-20230127-243 Post Road - Barton and Loguidice

Spore Analysis Completed for



1071 Ellington Rd, South Windsor, CT 6074 860-646-9983

inspections@sherwoodinspection.com;david@sherwoodinspection.com

mapedionaeaner woodmapedion.or	on, davide she i woodinspection.com
Collected Date	1/25/2023
Collected Street Address	243 Post Road
Collected & Relinquished by	Brad Peters
# of Sample Sent	15
# of Sample Received & Accepted	15
Sample/s Received & Accepted on	01/27/2023
Sample/s Received & Accepted by	Molly Chester
Sample/s Analyzed on	01/27/2023
Sample/s Analyzed by	Bong Jeoung
Report Approved by	Molly Chester
Report/Test Type	Pretest

Thank you for using Newton Microbial Laboratory for your microbial analysis, Currently there are no Federal regulations for fungal contamination or remediation, This document was designed to follow current industry guidelines for the interpretation of microbial sampling, analysis, and remediation. Newton Microbial Laboratory bears no responsibility for sample collection, analytical methods, or the use of test results, all samples tated on this report were received in acceptable condition unless otherwise stated. The client is solely responsible for the use or interpretation. The results in this analysis pertain to only this analysis on the stated date collected, and should not be used in the interpretation of any other job. Due to the subjective nature fungal analysis. Newton Microbial Laboratory makes no express or implied warranties as to the health of the tested property. Newton Microbial Laboratory reserves the right to property dispose of all samples after the testing of the samples are completed. Newton Microbial Laboratory or its employees are not liable for incidental or consequential damages arising out of the use of these test results.



Spore Analysis Completed by



810 Dutch Square Blvd Suite 204, Columbia, SC 2921

Molly Chester
Quality Director, B.S. in Biology

MMY

MOST

TO STATE OF THE PROPERTY OF THE PR



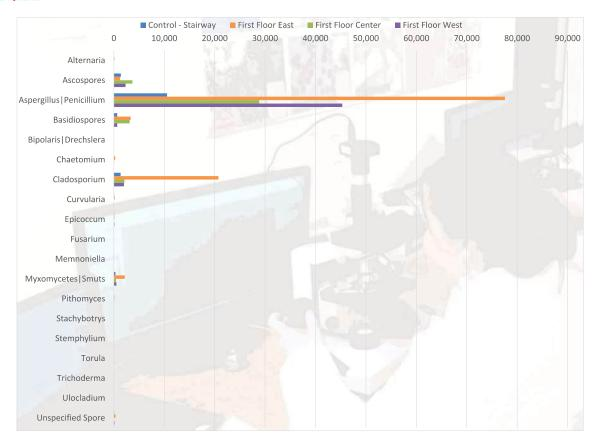
Newton Fungal Assessment Report V201611.2 ©2013-2022 Newton Microbial Laboratory



Property/Customer Name				Site Street Address			Site City			Site State		Site Zip
243 Post Road	243 Post Road			Bowdoinham			M	E	04008			
Company Email	Company Phone Number			Date Collected			Date Received					
inspections@sherwoodinspection	860-646-9983			1/25/2023			01/27/2023					
Company Address	Company Name	Company Name			Sample Collected by			Date Analyzed				
1071 Ellington Rd	, South Winds	or, CT 6074		Sherwoo	od Inspection	Services	Brad Peters			01/27/2023		
Newton ML Sample ID	CAE2	0230127010F	RA001	CAE2	0230127010F	RA002	CAE2	0230127010F	RA003	CAE20230127010RA004		
Sample Name/Location	Co	ntrol - Stairw	/ay	F	irst Floor Eas	t	Fi	st Floor Cent	er	First Floor West		
Volume (L)		75			75		75			75		
Background		3			4			4			4	
Analytical Sensitivity (Cts/M³)		51			51			51			51	
Cassette Type		Air-O-Cell®			Air-O-Cell®			Air-O-Cell®			Air-O-Cell®	
Sample Type		Spore Trap			Spore Trap			Spore Trap			Spore Trap	
Organism	Counted	Cts/M³	% of Total	Counted	Cts/M³	% of Total	Counted	Cts/M³	% of Total	Counted	Cts/M³	% of Total
Alternaria	Not Detected	,		2	102	0.10%	Not Detected	,		Not Detected		
Ascospores	27	1,382	9.61%	24	1,229	1.16%	72	3,686	9.64%	45	2,304	4.52%
Aspergillus   Penicillium	206	10,547	73.31%	1,515	77,568	73.15%	563	28,826	75.37%	885	45,312	88.86%
Basidiospores	13	666	4.63%	65	3.328	3.14%	61	3.123	8.17%	13	666	1.31%
Bipolaris   Drechslera	Not Detected			Not Detected			Not Detected			Not Detected		
Chaetomium	Not Detected			5	256	0.24%	1	51	0.13%	Not Detected		
Cladosporium	26	1,331	9.25%	405	20,736	19.56%	41	2,099	5.49%	39	1,997	3.92%
Curvularia	1	51	0.36%	3	154	0.14%	Not Detected	,		Not Detected		
Epicoccum	1	51	0.36%	2	102	0.10%	Not Detected			2	102	0.20%
Fusarium	Not Detected			Not Detected			Not Detected			Not Detected		
Memnoniella	Not Detected			Not Detected			Not Detected			Not Detected		
Myxomycetes   Smuts	6	307	2.14%	42	2,150	2.03%	8	410	1.07%	10	512	1.00%
Pithomyces	Not Detected			2	102	0.10%	1	51	0.13%	Not Detected		
Stachybotrys	Not Detected			Not Detected			Not Detected			Not Detected		
Stemphylium	Not Detected			Not Detected			Not Detected			Not Detected		
Torula	Not Detected			Not Detected			Not Detected			Not Detected		
Trichoderma	Not Detected			Not Detected			Not Detected			Not Detected		
Ulocladium	Not Detected			Not Detected			Not Detected			Not Detected		
Unspecified Spore	1	51	0.36%	6	307	0.29%	Not Detected			2	102	0.20%
Total	281	14,387	100.00%	2,071	106,035	100.00%	747	38,246	100.00%	996	50,995	100.00%
								,				
Hyphal Fragment	20	1024	-	27	1382	-	19	973	-	31	1587	-
Comments												

Newton Fungal Assessment Report V201611.2 ©2013-2022 Newton Microbial Laboratory





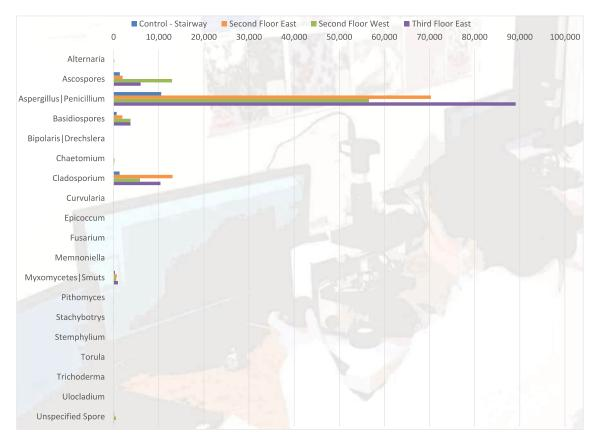
Newton Fungal Assessment Report V201611.2 ©2013-2022 Newton Microbial Laboratory



Property/Customer Name				Site Street Address			Site City			Site State		Site Zip	
243 Post Road	243 Post Road			Bowdoinham			M	E	04008				
Company Email					Company Phone Number			Date Collected			Date Received		
inspections@sherwoodinspection	860-646-9983			1/25/2023			01/27/2023						
Company Address	Company Name			Sample Collected by			Date Analyzed						
1071 Ellington Rd	, South Winds	or, CT 6074		Sherwoo	od Inspection	Services	Brad Peters			01/27/2023			
Newton ML Sample ID	CAE2	0230127010F	RA001	CAE2	0230127010F	RA005	CAE20230127010RA006			CAE20230127010RA007			
Sample Name/Location	Co	ntrol - Stairw	ray	Se	cond Floor E	ast	Second Floor West			Third Floor East			
Volume (L)		75			75		75			75			
Background		3			4			4			4		
Analytical Sensitivity (Cts/M³)		51			51			51			51		
Cassette Type		Air-O-Cell®			Air-O-Cell®			Air-O-Cell®			Air-O-Cell®		
Sample Type		Spore Trap			Spore Trap			Spore Trap			Spore Trap		
Organism	Counted	Cts/M³	% of Total	Counted	Cts/M³	% of Total	Counted	Cts/M³	% of Total	Counted	Cts/M³	% of Total	
Alternaria	Not Detected	,		Not Detected	,		3	154	0.19%	Not Detected	,	1 1 1 1 1 1	
Ascospores	27	1,382	9.61%	39	1,997	2.26%	253	12,954	16.06%	117	5,990	5.42%	
Aspergillus   Penicillium	206	10,547	73.31%	1,373	70,298	79.69%	1,105	56,576	70.16%	1,740	89,088	80.59%	
Basidiospores	13	666	4.63%	38	1.946	2.21%	73	3,738	4.63%	73	3.738	3.38%	
Bipolaris   Drechslera	Not Detected			Not Detected	_,		Not Detected	-,		Not Detected			
Chaetomium	Not Detected			1	51	0.06%	4	205	0.25%	2	102	0.09%	
Cladosporium	26	1,331	9.25%	255	13,056	14.80%	114	5,837	7.24%	203	10,394	9.40%	
Curvularia	1	51	0.36%	Not Detected	,		Not Detected	-,		1	51	0.05%	
Epicoccum	1	51	0.36%	Not Detected			Not Detected			Not Detected			
Fusarium	Not Detected			Not Detected			Not Detected			Not Detected			
Memnoniella	Not Detected			Not Detected			Not Detected			Not Detected			
Myxomycetes   Smuts	6	307	2.14%	14	717	0.81%	11	563	0.70%	19	973	0.88%	
Pithomyces	Not Detected			Not Detected			1	51	0.06%	1	51	0.05%	
Stachybotrys	Not Detected			Not Detected			1	51	0.06%	1	51	0.05%	
Stemphylium	Not Detected			Not Detected			Not Detected			Not Detected			
Torula	Not Detected			Not Detected			Not Detected			Not Detected			
Trichoderma	Not Detected			Not Detected			Not Detected			Not Detected			
Ulocladium	Not Detected			Not Detected			Not Detected			Not Detected			
Unspecified Spore	1	51	0.36%	3	154	0.17%	10	512	0.63%	2	102	0.09%	
Total	281	14,387	100.00%	1,723	88,218	100.00%	1,575	80,640	100.00%	2,159	110,541	100.00%	
Hyphal Fragment	20	1024	-	48	2458	-	37	1894	-	28	1434	-	
Comments													

Newton Fungal Assessment Report V201611.2 ©2013-2022 Newton Microbial Laboratory





Newton Fungal Assessment Report V201611.2 ©2013-2022 Newton Microbial Laboratory AGS ISO/IEC 17025:2017 Certified Number: AGS-US090914-1-2

Page 18 of 35



Property/Customer Name				Site Street Address			Site City			Site State		Site Zip	
243 Post Road	243 Post Road			Bowdoinham			N	1E	04008				
Company Email	Company Phone No	Company Phone Number			Date Collected			Date Received					
$\underline{inspections@sherwood inspection.com; david@sherwood inspection.com}$					860-646-9983			1/25/2023			01/27/2023		
Company Address					Company Name			Sample Collected by			Date Analyzed		
1071 Ellington Rd	, South Winds	or, CT 6074		Sherwoo	od Inspection	Services	Brad Peters			01/27/2023			
Newton ML Sample ID	CAE2	0230127010F	RA001	CAE2	0230127010F	RA008							
Sample Name/Location	Co	ntrol - Stairw	ay	TI	hird Floor We	est							
Volume (L)		75			75								
Background		3			4								
Analytical Sensitivity (Cts/M³)		51			51								
Cassette Type		Air-O-Cell®			Air-O-Cell®								
Sample Type		Spore Trap			Spore Trap								
Organism	Counted	Cts/M³	% of Total	Counted	Cts/M³	% of Total							
Alternaria	Not Detected			2	102	0.10%							
Ascospores	27	1,382	9.61%	214	10,957	10.20%							
Aspergillus   Penicillium	206	10,547	73.31%	1,625	83,200	77.42%							
Basidiospores	13	666	4.63%	90	4,608	4.29%							
Bipolaris   Drechslera	Not Detected			Not Detected									
Chaetomium	Not Detected			4	205	0.19%							
Cladosporium	26	1,331	9.25%	143	7,322	6.81%							
Curvularia	1	51	0.36%	3	154	0.14%							
Epicoccum	1	51	0.36%	2	102	0.10%							
Fusarium	Not Detected			Not Detected									
Memnoniella	Not Detected			Not Detected									
Myxomycetes Smuts	6	307	2.14%	8	410	0.38%							
Pithomyces	Not Detected			2	102	0.10%							
Stachybotrys	Not Detected			Not Detected									
Stemphylium	Not Detected			Not Detected									
Torula	Not Detected			Not Detected									
Trichoderma	Not Detected			Not Detected									
Ulocladium	Not Detected			Not Detected									
Unspecified Spore	1	51	0.36%	6	307	0.29%							
Total	281	14,387	100.00%	2,099	107,469	100.00%							
		4004		10	2010								
Hyphal Fragment	20	1024	-	40	2048	-							
Comments													

Newton Fungal Assessment Report V201611.2 ©2013-2022 Newton Microbial Laboratory





Newton Fungal Assessment Report V201611.2 ©2013-2022 Newton Microbial Laboratory



# **Spore Trap Analysis Explanation**

Volume Flow Rate \* Flow Rate Minute

Background None: Recollect

1: <5%

2: 5% ≤ Background Coverage < 25%
3: 25% ≤ Background Coverage < 70%
4: 70% ≤ Background Coverage < 90%

5: 90% ≤ Background Coverage < 100%, Recollect

Cts/M³ Spore Counts per Cubic Meter

**Hyphal Fragment** Fragments of hyphae. Can be an additional indicator of possible mold presences

 $\textbf{Unspecified Spore} \qquad \text{Less commonly identified spore types, other than those listed on the report}$ 

Limit of Detection 1 spore count per coverage examined area

Sample Type

Spore Count Spore Trap Cassettes Identification & Enumeration of Fungal Spores
Spore Count+ Spore Trap Cassettes Identification & Enumeration of Fungal Spores

+ Total Dander, Fiber, and Pollen Count

Spore Trap Analytical Report Method

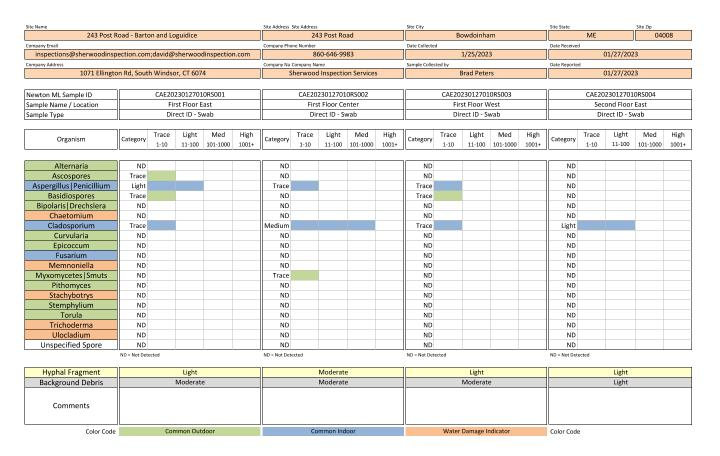
NML-SAM-1611, adapted from ASTM D7391-9

Newton Fungal Assessment Report V201611.2 ©2013-2022 Newton Microbial Laboratory AGS ISO/IEC 17025:2017 Certified Number: AGS-US090914-1-2

Page 8 of 22

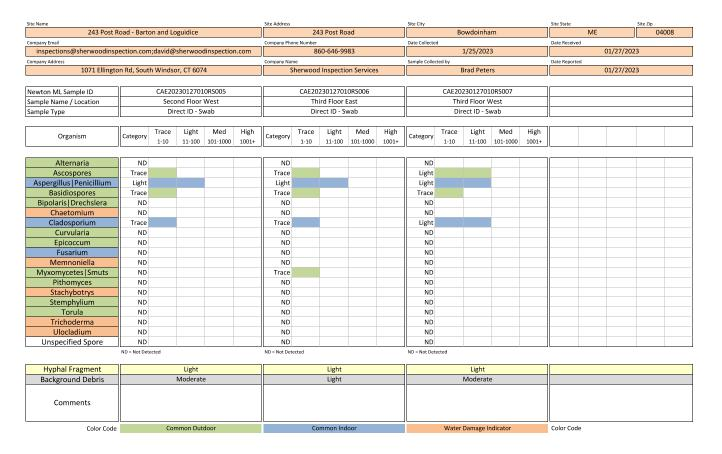
<sup>\*</sup> Uncertainty available upon request





Newton Fungal Assessment Report V201611.2 ©2013-2022 Newton Microbial Laboratory





Newton Fungal Assessment Report V201611.2 ©2013-2022 Newton Microbial Laboratory



# **Direct Identification Explanation**

### Direct ID

Trace Spore Count less than 10

 Light
 Estimated Spore Counts between 11 and 100

 Medium
 Estimated Spore Counts between 101 and 1000

 High
 Estimated Spore Counts above 1000

### Hyphal Fragment/Background Debris

Not Detected Not Found in the Sample

Light Found Traces throughout the Sample
Moderate Found Some throughout the Sample
Heavy Found All throughtout the Sample

Unspecified Spore Less commonly identified spore types, other than those listed on the report

### Sample Type

Direct ID-Swab Swab for ID only ID and Semi-Quantitative Enumeration of Spores

Direct ID-Swab+ Swab for ID + Spore Count ID and Enumeration with Spore Count

Direct ID-Tape Swab for ID only ID and Semi-Quantitative Enumeration of Spores
Direct ID-Tape+ Swab for ID + Spore Count ID and Enumeration with Spore Count

Direct ID-Tape+ Swab for ID + Spore Count ID and Enumeration with Spore Count
Direct ID-Bulk Swab for ID only ID and Semi-Quantitative Enumeration of Spo

Swab for ID only ID and Semi-Quantitative Enumeration of Spores
Swab for ID + Spore Count ID and Enumeration with Spore Count

### Direct Analytical Report Method NML-SAM-1611

Direct ID-Bulk+

Newton Fungal Assessment Report V201611.2

AGS ISO/IEC 17025:2017 Certified Number: AGS-US090914-1-2

Page 11 of 22



# Alternaria









- Alternaria is one of the most common and widely distributed molds on the planet (2). The reproductive spores become airborne easily and are prolific in the atmosphere worldwide.
- Growth Rate: Rapid Mature with 0.5 to 8 days (34)
- Water activity: 0.85-0.88 (1)
- Outdoors: In the outdoor environment, Alternaria is found in soil, water and plant material- it plays an important role in vegetable matter decomposition (1). Airborne Alternaria spore counts are often higher around farming and agricultural operations, particularly during harvesting processes when spores are released into the air in large numbers. (3) It is well studied as a plant pathogen having saprophytic effects on a wide variety of vegetation and is often the source of early blights in crops (2). It reaches peak concentrations during late summer and fall (2).
- Indoors: Alternaria can be found growing indoors on textiles, dust, wood, carpeting, flooring, drywall or gypsum board, wall paper, furniture, and other cellulose materials. It can be found in humidifiers, heating and air conditioning units, inside of ductwork, and surrounding damp areas i.e. sinks, showers, and windows(1).

#### **Health Effects**

- Allergenic
  - Considered by some to be among the most common mold allergens in the US (1).
  - Alternaria can cause allergy symptoms following ingestion, inhalation, injection or direct contact.
  - Alternaria spores are airborne allergens (1). Reactions due to inhalation may increase during peak concentration times in late summer and early fall.
  - Inhalation of high concentrations by sensitive individuals may manifest in Type I and Type III hypersensitivity reactions. These
    include allergic asthma, conjunctivitis (redness of the eye), rhinitis (hay fever), anaphylaxis, angioedema (dermal swelling),
    urticarial (hives) or hypersensitivity pneumonitis (Type III).

## Pathogen

- Invasion is rare but can occur, particularly in immunocompromised individuals. Cases of onychomycosis (nail infection), sinusitis, ulcerated cutaneous infections, keratitis, phaeohyphomycosis, as well as osteomyelitis and peritonitis in patients undergoing peritoneal dialysis have been reported (1,4).
- Can occasionally cause phaeohyphomycosis (fungal infection), usually in subcutaneous tissue (6).

## Toxins/ Metabolites

Alternariol (antifungal uses), AME (alternariol monomethylether), tenuazonic acid, & altertoxins (1)

Found in Sample(s)	( ) List of references can be found at http://newtonlaboratory.com/glossary
AIR	◆First Floor East      ◆Second Floor West      Third Floor West      ◆Third Floor We
DIRECT	••••••

Newton Fungal Assessment Report V201611.2 ©2013-2022 Newton Microbial Laboratory



# Ascospores



#### **Growth and Distribution**

Ascospores refers to spores produced in a sac-like structure known as an ascus (plural asci). These spores are specific to fungi of the phylum Ascomycota. Ascomycota is a broad division containing a large number of genera and individual species. Identification of the genus and/or species based on spore morphology alone is not always possible, therefore these spores are often given the more general classification of "Ascospores" in microscopic analysis.

- Ascospores are found worldwide with prevalence and distribution depending on particular genus and species.
- Outdoors: Ascospores are found ubiquitously in outdoor environments; often found on dead and decaying plant material.
   Many types are known to have pathogenic or parasitic properties in plants.
- Indoors: Common substrates include damp building materials such as gypsum or lumber, carpeting, dust, and other organic materials.

#### Health Effects

## Allergen

- Ascospores can be allergenic to sensitive individuals, most often producing Type I or Type III hypersensitivity reactions.
  These include allergic asthma, conjunctivitis (redness of the eye), rhinitis (hay fever), anaphylaxis, angioedema (dermal swelling), urticarial (hives) or hypersensitivity pneumonitis (Type III). (5)
- Reactions due to spore inhalation may increase following rain or high humidity. (5)
- Unlike some fungi which rely on air currents for spore dispersal, ascomycetes are capable of a more active form of spore
  dispersal that utilizes water droplets to catapult their spores into the air. Various species of Ascospores are known to use
  this method to liberate spores every single day, regardless of air flow. Subsequently, exposure to ascospores may be
  more consistent from day to day than exposure to other spores which are only dispersed with adequate air currents. For
  this reason these spores may be of particular interest in cases of chronic respiratory disease such as asthma and rhinitis

## Pathogen

Some types can be pathogenic; dependent upon genus and species.

#### Toxins\Metabolites

Vary greatly depending on genus and species.

Found in Sample(s)	( ) List of references can be found at http://newtonlaboratory.com/glossary
AIR	•Control - Stairway • First Floor East • First Floor Center • First Floor West • Second Floor East • Second Floor West • Third
DIRECT	•First Floor East••••Second Floor West•Third Floor East•Third Floor West•••••••

Newton Fungal Assessment Report V201611.2 ©2013-2022 Newton Microbial Laboratory



# Aspergillus/Penicillium



#### Growth & Distribution (7):

- Aspergillus & Penicillium are incredibly adaptive and abundant organisms. Their distribution is world-wide with many species possessing abilities to tolerate environmental conditions that challenge other molds (i.e. extreme temperatures & pH levels, restricted water availability and exposure to radiation). Colony growth rates are rapid for many species. Mature colonies are capable of quickly producing large numbers of spores. Because of the morphological similarity of the spores, the two genera are typically grouped together as "Aspergillus-Penicillium."
- typically grouped together as "Aspergillus-Penicillium."

  Growth Rate: Usually Rapid Mature within 3-4 days; however, some species are slower(6).
- Water Activity: Aspergillus: 0.93-0.97 & Penicillium: 0.88 0.99 (33, 35)
- Outdoors: Both can be found outdoors on a variety of substrates-particularly plant materials such as cereals, grains, decaying wood, and soil (7).
- Indoors: Found indoors on organic materials such as wood, textiles, cellulose materials, carpeting, painted surfaces, and food stuffs
  such as cheeses, butter/margarine meats, breads, fruits and vegetables. Halotolerant species may be found growing on refrigerated
  foods (7). Penicillium is used in cheese production and is responsible for the veins in blue cheese.

#### **Health Effects**

- Allergen:
- Because these spores are so abundant, daily exposure to Aspergillus/Penicillium is very common in both indoor and
  outdoor environments. Often this exposure occurs without any noticeable reaction or symptoms. However, sensitivities
  may develop in some instances- especially with prolonged exposure to high spore concentrations. This can result in
  allergic responses.
  - Spores may progress further into the respiratory system than other common spores due to their small aerodynamic diameter.
    - Penicillium is the mold from which the antibiotic Penicillin was first derived. Penicillin is now made synthetically. It does
      not contain the mold Penicillium. Allergy to one does not necessarily imply allergy to the other.
- Pathogen (6,7):
  - There are approximately 175 species of Aspergillus, only about 20 of which are known to cause disease in humans.
  - Diseases caused by Aspergillus are known as aspergillosis and include invasive infection, colonization, & toxicosis.
     Certain species of Penicillium are considered pathogens. Infection may occur in skin, blood, bone marrow, internal organs or lymph nodes. (6). In the immunocompromised (particularly HIV patients or those who have recently been in Southeast Asia) I.P. marnefei can cause severe infection capable of affecting respiratory, lymphatic, and nervous systems.
- Toxins/Metabolites
  - Different species of Aspergillus/Penicillium are associate with an array of mycotoxins and metabolites, some of which are
    medically significant in humans. The importance of these toxins can vary from species to species and depends largely on
    the prevalence of that species.

Found in Sample(s)

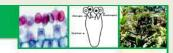
AIR

Control - Stairway\*First Floor East\*First Floor Center\*First Floor West\*Second Floor West\*Second Floor West\*Third Flo

Newton Fungal Assessment Report V201611.2 ©2013-2022 Newton Microbial Laboratory



# Basidiospores



#### Growth & Distribution:

- Basidiospores are spores produced by the division of Fungi known as Basidiomycota. These spores are unique for lacking septation, containing bilateral symmetry, and often having a visible pore at the site of detachment from the basidium (7). This is a large group of organisms consisting of a large number of individual genera & species. Distribution is world-wide with the prevalence in any given area varying for each genus and species. Like ascospores, basidiospores disperse using water droplets. Therefore, airborne spore concentrations are often higher following rain or high humidity. This division includes edible mushrooms.
- Outdoors: Basidiospores are found growing on plant material, organic debris, and soil. Many species of basidiospores are known to be plant pathogens.
- Indoors: Basidiospores may be found growing on damp materials. Colonies may grow given sufficient access to water (leaks, flooding, high humidity, or surrounding plumbing, heating/air conditioning components, appliances, house plants, etc.).

### Health Effects:

- Allergenic:
  - Exposure to these spores is commonplace in both indoor and outdoor environments. Nonetheless they are also potentially
    allergenic. Allergic responses may occur following inhalation, ingestion, or direct contact. Reactions due to inhalation may be
    increased following rain or high humidity when spore concentrations are often elevated.
  - In sensitive individuals, typically manifest Type I or Type III hypersensitivity reactions. These include allergic asthma, conjunctivitis (redness of the eye), rhinitis (hay fever), anaphylaxis, angioedema (dermal swelling), urticarial (hives) or hypersensitivity pneumonitis & allergic sinusitis (Type III). (5)
- Pathogenic;
  - Invasion is not typical but can occur, particularly in the immunocompromised or immunosuppressed. These infections can includes sinitus, keratitis, phaeohyphomycosis, & peritonitist.
- Toxins\Metabolites:
  - Mycotoxins vary depending on genus and species. They are especially relevant in edible fungi of this division such as mushrooms.
    - Common sources of mushroom poisoning include Amnita, Lepiota, Coprinus, & Psilocybe

Newton Fungal Assessment Report V201611.2 ©2013-2022 Newton Microbial Laboratory



# Chaetomium







- Chaetomium is a common mold with worldwide distribution; however, airborne spore concentrations are generally low in outdoor air (1). Identification is usually successful due to unique spore morphology with spores exhibiting a distinctive lemonshape & olive-brown color. (7) There are approximately 80-150 species described; taxonomic data varies greatly for the genus (1). Some species are thermotolerant or thermophilic (able to tolerate or thrive in high heat). Spores themselves can be highly resistant to dry circumstances and UV radiation (7).
- Growth Rate: Rapid Mature within 5 days (6)
- Water Activity: 0.91-0.94 (1)
- Outdoors: These molds are found commonly in soil, on plant remains, and on softwood and hardwood timber (where it is known as "soft- rot fungus")(7).
- Indoors: These molds are often found on water damaged cellulosic materials such as wood, sheetrock paper, cardboard, wall paper, & textiles. Like many molds, Chaetomium is cellulolytic- it degrades cellulose materials. Growth may result in damage to building materials, paper documents, textiles, etc. (4)

### Health Effects:

#### - Allergen:

- . Spores of these molds are somewhat less common in the air in but are considered to be allergenic (1).
- In sensitive individuals, typically manifest Type I or Type III hypersensitivity reactions. These include allergic asthma, conjunctivitis (redness of the eye), rhinitis (hay fever), anaphylaxis, angioedema (dermal swelling), urticarial (hives) or hypersensitivity pneumonitis & allergic sinusitis (Type III)(5).

## Pathogen:

- Very occasionally pathogenic in humans- mostly in the immunocompromised. Reportedly the cause of systemic and cutaneous phaeohyphomycosis (6), onychomycosis (nail infection), peritonitis, cutaneous lesions (2) and extremely rare cases of fatal disseminated cerebral disease in the immunocompromised and intravenous drug users (1).
- Very rare cases of toenail or fingernal infection in people with normal immunity (2).

#### Toxins/Metabolites:

- Include chaetoglobosin, chetomin, chaetochromin, chaetosin, cochliodinol, sterigmatocystin (potentially carcinogenic)
   (12)
- Several species do produce mycotoxins when growing on water damaged building materials in specific growth conditions
  (1).
- Mycotoxicosis in humans is poorly studied; however, some animals studies have shown contaminated cereals to be toxic
  and even fatal in animals following ingestion of contaminated feed (1).
- Toxicosis has been seen in mice spleen, liver, and kidney.(1)

Found in Sample(s)

AIR ••First Floor East•First Floor Center••Second Floor East•Second Floor West•Third Floor East•Third Floor West••••••

List of references can be found at http://newtonlaboratory.com/glossary

Newton Fungal Assessment Report V201611.2 ©2013-2022 Newton Microbial Laboratory



# Cladosporium







#### **Growth & Distribution**

- Cladosporium are found in air and soil worldwide. Cladosporium are among the most common airborne fungi (4). Spores are
  produced in abundance and easily disperse through the air. Extremely common on decaying organic matter. These mold are
  common plant pathogens, Molds of this genus are dematiaceous with over 40 named species (1).
- Growth Rate: Moderately Rapid Mature within 7 days. (6)
- Water Activity: 0.85-0.88 (1)
- Outdoors: Cladosporium can be found on food sources such as cereals, fruit, vegetables. Commonly found on dead plants and shrubs in temperate regions. Halotolerant (salt tolerant) species exist. (7) The most common species isolated from plant materials & soils (C. cladosporiodides) experiences peak airborne spore concentrations between June/July and September/October in temperate climates (2).
- Indoors: Cladosporium can be found on water damaged materials (i.e. plaster, paint, textiles, gypsum, wall paper, wood, moist window sills). May affect food sources such as cheeses, butter/margarine, vegetables, fruits and vegetables(7). Often found on the surface of fiberglass duct liners, in bathroom showers, and on basement walls (2). Some studies have reported Cladosporium in 70% of homes examined in the US & 100% of homes examined in Canada (1).

### Health Effects:

- Allergen
  - Allergic reaction to airborne spores are of particular importance because these spores exist in in such high
    concentrations in the air. Symptoms may increase during peak concentrations from June-October. Sensitization may
    occur. (1)
  - In sensitive individuals typically manifest Type I or Type III hypersensitivity reactions. These include allergic asthma, conjunctivitis (redness of the eye), rhinitis (hay fever), anaphylaxis, angioedema (dermal swelling), urticarial (hives) or hypersensitivity pneumonitis & allergic sinusitis (Type III). (5)

## Pathogen:

Is pathogenic in humans very rarely, reported cases include skin lesions, keratitis, onychomycosis, sinusitis, pulmonary infections (1).

#### Mycotoxins/Metabolites:

- Cladosporic acid (12)
- Gibberellin (hormone influencing developmental processes in plants) & ergosterol (precursor to vitamin D2 which may
  have anti-tumor properties). (1)
- Toxic effects have been seen in animals (chicken embryos & horses) but not known to be reported in humans to date
  (1.2)

Newton Fungal Assessment Report V201611.2 ©2013-2022 Newton Microbial Laboratory



# Curvularia









- Curvularia is found world-wide with a particular preference for the tropics and warmer climates (7). Spores usually have a
  unique curved shape caused by an enlarged central cell (2). Airborne spores are common in both indoor and outdoor
  environments worldwide.
- Growth Rate: Moderately rapid 4 to 12 days (32)
- Water activity: 0.80 (this is a generalized number for common molds) (26)
- Outdoors: Curvularia is typically seen growing on plant material. They are weakly pathogenic to plants and are the cause of leaf spots, seedling blight, and failing of seedling germination (2).
- Indoors: Curvularia may be found growing on materials containing cellulose such as woods and grains. Growth is less frequent
  indoors but may be seen on food.(7)

#### Health Effects:

### - Allergen:

- Poorly studied but believed to be an allergen and irritant (13).
- In sensitive individuals typically manifest Type I or Type III hypersensitivity reactions. These include allergic asthma, conjunctivitis (redness of the eye), rhinitis (hay fever), anaphylaxis, angioedema (dermal swelling), urticarial (hives) or hypersensitivity pneumonitis & allergic sinusitis (Type III). (5)

#### Pathogen:

- Believed to cause corneal infections in the immunocompromised (14)
- Opportunistic infections of cornea and sinuses, nails, subcutaneous tissue, and systemic organs. Dissemination to the brain can occur rarely. (6)
- Can be causal agent in mycetoma (6):
  - Infections of subcutaneous tissue and skin. Untreated, chronic infections may progress to involve muscle, fascia & bone. Typically seen on the lower leg or foot, rarely disseminated.
  - Fungi enters the skin via wound, a nodule slowly develops into a tumor or abnormal tissue mass beneath the skin, cavities are formed within the mass and discharge occurs.
  - This is a rare condition which is not contagious. (6) Most infections occur in immunocompromised hosts. (2)

#### - Toxins/Metabolites:

Some toxins produced- mainly studied in plants.

( ) List of references can be found at http://newtonlaboratory.com/glossary

Newton Fungal Assessment Report V201611.2 ©2013-2022 Newton Microbial Laboratory



# **Epicoccum**





#### **Growth & Distribution**

- Epicoccum is found worldwide. Spores are large with distinctive, highly septate morphology and dark brown color (7). Spores are dispersed easily by the wind. Airborne concentrations are generally higher on dry, windy days with higher counts occurring later in the day (1). Spores are common in both outdoor and indoor air.
- Growth Rate: Moderately Rapid Mature within 7 days (6)
- Water Activity: 0.86-0.90 (1)
- Outdoors: Epicoccum is most often found on aging or decaying plants. It is known to invade various parts of dead plants such as the seeds of corn, barley, oats, & wheat as wells as beans and surrounding soil. Can also invade insects. (7)
- Indoors: Found on cellulose materials (e.g. gypsum boards, floors, paper, woods, cardboard) and other organic materials (e.g. house plants, dust, and occasionally human skin and sputum(7)).

#### Health Effects:

### - Allergen:

- Believed to be an important spore in inducing fungl-related respiratory allergy disorders. Increases in outdoor spore
  concentrations may exacerbate asthma attacks in children.(1)
- In sensitive individuals, typically manifests Type I or Type III hypersensitivity reactions. These include allergic asthma, conjunctivitis (redness of the eye), rhinitis (hay fever), anaphylaxis, angioedema (dermal swelling), urticarial (hives) or hypersensitivity pneumonitis & allergic sinusitis (Type III). (5)

#### Pathogen:

- Not believed to be infectious in humans (1).
  - 1 reported case of fatal haematogenous mycosis in a severely immunosuppressed allogenenic hematopoietic stem cell transplant recipient possibly attributed to Epicoccum (1).

#### Toxins/Metabolites

- . No toxins or metabolite reported to be harmful to humans.
- Produces secondary metabolites and mycotoxins which may be useful as biocontrol agents against bacteria, fungi, & viruses (1).
  - E.g. E nigrum against Monilinia spp. on fruit (7).

DIRECT	
AIR	Control - Stairway     First Floor East     First Floor West     Third Floor West     West
Found in Sample(s)	

( ) List of references can be found at http://newtonlaboratory.com/glossary

Newton Fungal Assessment Report V201611.2 ©2013-2022 Newton Microbial Laboratory



# **Myxomycetes**



#### **Growth & Distribution**

- Myxomycetes is a large class with approximately 500 individual species and worldwide distribution (25). Interestingly, these organisms are no longer considered to be true fungi like other molds, but have been reclassified as protozoans. These organisms belong to group commonly called "slime molds" that exhibit an amoeba-like stage. Spores are common in both indoor and outdoor environments worldwide (15). Spores can be dispersed by air, arthropods and other animals due to their small size (4 20 µm)(25).
- Growth Rate: Generally Rapid Mature within 2 to 4 day; however, specific growth rate does depend on species (24).
- Water Activity: 0.80 (this is a generalized number for common molds)(26).
- Outdoors
  - Found in soil, decaying plant material (especially damp wood), and dung. Species of Myxomycetes are not as geographically constricted as most organisms; most Myxomycetes species can be found world wide. (15)
- Indoors
  - Can be found growing indoors on damp building materials such as cardboard, wallpaper, gypsum board, wood, etc.

### Health Effects:

- Allergen:
  - These spores are very common in both indoor and outdoor air. They are small, foreign particles which may be inhaled deep into the respiratory system and may cause allergic responses.
  - In sensitive individuals, typically manifests Type I or Type III hypersensitivity reactions. These include allergic asthma, conjunctivitis (redness of the eye), rhinitis (hay fever), anaphylaxis, angioedema (dermal swelling), urticarial (hives) or hypersensitivity pneumonitis & allergic sinusitis (Type III). (5)
- Pathogen:
  - Unknown
  - Toxins/Metabolites:
    - Unknown

Founded in Sample	s(s) () List of references can be found at http://newtonlaboratory.com/glossary
AIR	Ontrol - Stairway•First Floor East•First Floor Center•First Floor West•Second Floor East•Floor West•Third Floor East•Third Floor West••••••
Direct	••First Floor Center••••Third Floor East•••••••

Newton Fungal Assessment Report V201611.2 ©2013-2022 Newton Microbial Laboratory



# Pithomyces





The colonies grow fairly fast, usually dark (grey to black) in color, while occasionally being yellowish white in color, suede- like to downy, with multicellular conidia (phragmo- or dictyoconidia) forming on peg- like extensions. The conidia extensions are oblong, segmented, verrucose and light brown in color. (4, 29) These spores can be distributed by light winds, rain, and by grazing sheep (27).

- Growth Rate: Rapid Mature within 5 days (6)
- Water Activity: 0.80 0.89 (28)
- Outdoors
  - Can be found on soil and litter (4). During sheep grazing can be found on herbage due to dry litter. (27)
- Indoors

Can be found on paper (30).

## Health Effects:

- Allergen:
  - In sensitive individuals, typically manifests Type I or Type III hypersensitivity reactions. These include allergic asthma, conjunctivitis (redness of the eye), rhinitis (hay fever), anaphylaxis, angioedema (dermal swelling), urticarial (hives) or hypersensitivity pneumonitis & allergic sinusitis (Type III). (5)
  - Pathogen
    - Can very rarely cause infection in the immunocompromised (6).
    - Can cause onychomycosis (29).
    - One case of peritonitis reported in a patient with vulvar cancer. (29)
    - Toxins/Metabolites:
      - Sporidesmin (a mycotoxin which causes facial eczema in sheep)(31).

( ) List of references can be found at http://newtonlaboratory.com/glossar

Newton Fungal Assessment Report V201611.2 ©2013-2022 Newton Microbial Laboratory



# Stachybotrys

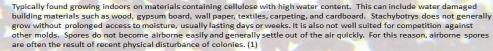






#### **Growth & Distribution**

- Stachybotrys is found worldwide. One species in particular, Stachybotrys chatarum (sometimes called "black mold" or "toxic mold"), has gained attention recently following concerns about indoor air quality and mold contamination.
- Growth Rate: Moderately Rapid Usually mature with 7 days. Growth may be slower on medias that are not high in cellulose.
- Water Activity: Minimal 0.94; Optimal >0.98 (1)
- Outdoors
  - Found on decaying plant material and in soil. May contaminate grains, tobacco, wood pulp, and other plant debris. Spore concentrations are generally low in outside air.
- . Indoor



### Health Effects:

- Allergen:
  - In sensitive individuals, typically manifests Type I or Type III hypersensitivity reactions. These include allergic asthma, conjunctivitis (redness of the eye), rhinitis (hay fever), anaphylaxis, angioedema (dermal swelling), urticarial (hives) or hypersensitivity pneumonitis & allergic sinusitis (Type III). (5)
- Pathogen:
  - . No reported cases of human or animal infection (1)
- Toxins/Metabolites:
  - May be associated with pulmonary hemorrhage & hemosiderosis in infants (6).
  - Has frequently been suggested as a contributing agent in a variety of illnesses reported by occupants of water damaged buildings; however, establishing a firm causal relationship requires further study (6).
  - The species S. chartarum produces several mycotoxins that may affect humans and animals after ingestion, inhalation, or absorption (1)
  - Griseofulvin, trichothecenes (isosatratoxin, roridin, satratoxin, trichodermol, trichoverrol (12)

AIR ••••••Second Floor West•Third Floor East••••••

( ) List of references can be found at http://newtonlaboratory.com/glossary

Newton Fungal Assessment Report V201611.2 ©2013-2022 Newton Microbial Laboratory